

September 05, 2024

To National Stock Exchange of India Limited Exchange Plaza, 5<sup>th</sup> Floor, Plot No. C/1, G Block, Bandra-Kurla Complex, Bandra (East), Mumbai – 400051

BSE Limited Department of Corporate Services/ Listing Phiroze Jeejeebhoy Towers, Dalal Street, Fort, Mumbai – 400001

# **SYMBOL: POLICYBZR**

SCRIP CODE: 543390

# <u>Sub.</u>: <u>Notice of 16<sup>th</sup> Annual General Meeting of the Company and Integrated Annual Report</u> for the financial year 2023-24

Dear Sir/Madam,

This is to inform that the 16<sup>th</sup> Annual General Meeting ("**AGM**") of the Company is scheduled to be held on Friday, September 27, 2024 at 11:00 A.M. (IST) through Video Conference ("**VC**")/ Other Audio Visual Means ("**OAVM**") in compliance with the applicable provisions of the Companies Act, 2013 and the rules made thereunder read with General Circular No. 9/2023 dated September 25, 2023, issued by the Ministry of Corporate Affairs ("**MCA**"), the Securities and Exchange Board of India (Listing Obligations and Disclosure Requirements) Regulations, 2015 ("**SEBI Listing Regulations**") read with SEBI Circular No. SEBI/HO/CFD/CFD-PoD-2/P/CIR/2023/167 dated October 7, 2023, and other applicable circulars issued in this regard by MCA and SEBI (collectively referred to as "**Circulars**").

Pursuant to Regulation 34 of SEBI Listing Regulations, we are enclosing herewith the following:

- 1. Notice convening 16<sup>th</sup> Annual General Meeting of the Company ("Notice")
- 2. Integrated Annual Report of the Company for the financial year ended on March 31, 2024 ("Annual Report")

In accordance with the aforesaid circulars, the Notice convening the 16<sup>th</sup> AGM and the Annual Report are being sent through electronic mode only to all the members of the Company whose e-mail addresses are registered with the Company / Depositories/Depository Participant(s).

The Notice convening the AGM and Annual Report are also uploaded on the Company's website at the link <u>https://www.pbfintech.in/pdf/notice-of-agm.pdf</u>, <u>https://www.pbfintech.in/pdf/pb-annual-report-fy23-24.pdf</u> and on the website of Registrar and Transfer Agent of the Company i.e. Link Intime India Private Limited at <u>https://instavote.linkintime.co.in</u>.

The Company has decided to provide the facility to vote by electronic means (remote e-voting as well as e-voting at the AGM) on all resolutions (as set out in the notice) to those members, who will hold share(s) either in physical or in electronic form as on Friday, September 20, 2024 ("Cut-off date"). The remote e-voting shall commence on Tuesday, September 24, 2024 at 09:00 A.M. IST and ends on Thursday, September 26, 2024 at 05:00 P.M. IST.

The above said disclosure will also be hosted on the website of the Company at <u>www.pbfintech.in</u>.



Registered Office Address : Plot No. 119, Sector-44, Gurugram-122001 (Haryana) Telephone No. : 0124-4562900, Fax : 0124-4562902 E-mail : enquiry@policybazaar.com Website : www.pbfintech.in CIN : L51909HR2008PLC037998



You are requested to kindly take the same in your records.

Thanking you,

Yours faithfully For PB Fintech Limited

(Bhasker Joshi) Company Secretary and Compliance Officer

Encl.: A/a









Registered Office Address : Plot No. 119, Sector-44, Gurugram-122001 (Haryana) Telephone No. : 0124-4562900, Fax : 0124-4562902 E-mail : enquiry@policybazaar.com Website : www.pbfintech.in CIN : L51909HR2008PLC037998

PB FINTECH LIMITED



# **PB** Fintech Limited

CIN: L51909HR2008PLC037998 Registered Office: Plot No. 119, Sector-44, Gurugram-122001, Haryana Phone: 0124-4562907, Fax: 0124-4562902 Email: bhasker@policybazaar.com; complianceofficer@pbfintech.in

# NOTICE

**NOTICE** is hereby given that the 16<sup>th</sup> Annual General Meeting (AGM) of the members of PB Fintech Limited ("**the Company**") will be held on Friday, September 27, 2024 at 11:00 A.M. (IST) through Video Conferencing (VC) / Other Audio Visual Means (OAVM) organized by the Company, to transact the following businesses. The venue of the meeting shall be deemed to be the Registered Office of the Company at Plot No. 119, Sector-44, Gurugram-122001, Haryana.

### **ORDINARY BUSINESS(ES):**

1. To receive, consider and adopt the Audited Standalone Financial Statements and Audited Consolidated Financial Statements of the Company for the Financial Year ended March 31, 2024, together with the Reports of the Board of Directors and the Auditors thereon and, in this regard, to consider and if thought fit, to pass, the following resolution as an **Ordinary Resolution**:

"**RESOLVED THAT** the audited standalone and consolidated Financial Statements of the Company together with the report of the Board of Directors and the Auditors' thereon for the Financial Year ended March 31, 2024, as circulated to the Members, be and are hereby considered and adopted."

2. To re-appoint Mr. Alok Bansal (DIN: 01653526) as a Director, who retires by rotation and being eligible, offers himself for re-appointment and, in this regard, to consider and if thought fit, to pass, the following resolution as an **Ordinary Resolution**:

**"RESOLVED THAT** in accordance with the provisions of Section 152 and other applicable provisions of the Companies Act, 2013, Mr. Alok Bansal (DIN: 01653526), Director who retires by rotation at this meeting, be and is hereby re-appointed as the Director of the Company liable to retire by rotation." SPECIAL BUSINESS(ES):

3. TO APPROVE THE APPOINTMENT OF MR. DHRUV SHRINGI (DIN: 00334986) AS AN INDEPENDENT DIRECTOR AND APPROVAL OF REMUNERATION

To consider and if thought fit, to pass, the following resolution as a **Special Resolution**:

"RESOLVED THAT pursuant to the provisions of Sections 149, 150 and 152 read with Schedule IV and all other applicable provisions, if any, of the Companies Act, 2013 ("Act"), and the rules framed thereunder, read with Regulations 16, 17, 25 and all other applicable regulations of the SEBI (Listing Obligations and Disclosure Requirements) Regulations, 2015 ("SEBI Listing Regulations"), subject to such approvals, permissions, consents, sanctions, as may be required, under any other applicable laws and regulations (including any statutory modification(s) or re-enactment(s) thereof for the time being in force), in accordance with relevant provisions of the Articles of Association of the Company and the Nomination, Remuneration and Board Diversity Policy of the Company, pursuant to the recommendation of the Nomination and Remuneration Committee and the Board of Directors of the Company (hereinafter referred to as the "Board") Mr. Dhruv Shringi (DIN: 00334986), who was appointed as an Additional Director by the Board w.e.f. August 06, 2024 and who holds office up to the date of this Annual General meeting and in respect of whom the Company has received a notice from a Member proposing his candidature for the office of Director as a Non-Executive Independent Director under Section 160 of the Act, and who has submitted a declaration that he meets the criteria for independence as provided under Section 149(6) of the Act and Regulation 16(1)(b) of the SEBI Listing Regulations, be and is hereby appointed as a Non-Executive Independent Director of the Company, not liable to retire by rotation, to hold office for a term of 5 (five) consecutive years with effect from August 06, 2024 till August 05, 2029.

**RESOLVED FURTHER THAT** pursuant to Sections 197 and 198 and other applicable provisions of the Companies Act, 2013 ("Act"), Schedule V to the Act read with the Rules thereunder, (including any amendment(s), statutory modification(s) and/ or re-enactment(s) thereof for the time being in force), Mr. Dhruv Shringi (DIN: 00334986) shall be entitled to receive remuneration of Rs. 32,00,000/- (Rupees Thirty Two Lakhs Only) per annum (including but not limited to remuneration to be paid in case of no profits/ inadequate profits) for a period of three years effective from August 06, 2024 and sitting fees for attending meetings of the Board or any committees thereof as detailed in the letter of appointment issued to him and as may be determined by the Board from time to time.

**RESOLVED FURTHER THAT** the total remuneration to be paid to Mr. Dhruv Shringi (DIN: 00334986) as Non-Executive Independent Director as detailed above shall be exclusive of:

- Sitting fees of INR 1,00,000/- (Indian rupees one lakh only) per meeting, to be paid for attending the board meeting(s) or committee meeting(s); and
- Reimbursement of expenses incurred, if any, to attend and participate in the board meeting(s) or committee meeting(s) or separate meeting(s) of independent directors, as permissible under the Act and/or SEBI Listing Regulations.

**RESOLVED FURTHER THAT** the Board be and is hereby authorised to do all such acts, deeds, matters and things as it may deem fit in its absolute discretion and to take all such steps as may be required in this connection including but not limited to seeking all necessary approvals, to sign and execute all deeds, applications, documents, papers, forms and writings as may be required, for and on behalf of the Company, to settle all such issues, questions, difficulties or doubts whatsoever that may arise and to take all such steps and decisions in this regard to give effect to this resolution and for the matters connected therewith or incidental thereto."

4. TO APPROVE THE REMUNERATION PAYABLE TO MR. KAUSHIK DUTTA (DIN: 03328890), NON-EXECUTIVE INDEPENDENT DIRECTOR OF THE COMPANY

To consider and if thought fit, to pass, the following resolution as an **Ordinary Resolution**:

"RESOLVED THAT pursuant to Sections 149, 197, 198 and other applicable provisions of the Companies Act, 2013 ("Act"), Schedule V to the Act read with the Rules thereunder, (including any amendment(s), statutory modification(s) and/ or re-enactment(s) thereof for the time being in force), Regulation 17 and other applicable provisions of the Securities and Exchange Board of India (Listing Obligations and Disclosure Requirements) Regulations, 2015 ("SEBI Listing Regulations"), any other applicable rules, regulations, guidelines, notifications, circulars and clarifications issued by the Government of India, the Ministry of Corporate Affairs, the Reserve Bank of India, the Securities and Exchange Board of India, stock exchanges and/ or any other competent authority, (including any amendment(s), statutory modification(s) and/ or re-enactment(s) thereof for the time being in force), subject to such other approvals, as may be necessary, in accordance with the provisions of the Articles of Association of the Company, the approval of members of the Company be and is hereby accorded for payment of remuneration of Rs. 36,00,000/- (Rupees Thirty Six Lakhs Only) per annum (including but not limited to remuneration to be paid in case of no profits/ inadequate profits) to Mr. Kaushik Dutta (DIN: 03328890), Non-Executive Independent Director of the Company, effective from April 01, 2024 till the completion of his term as Non-Executive Independent Director of the Company.

**RESOLVED FURTHER THAT** the total remuneration to be paid to Mr. Kaushik Dutta (DIN: 03328890), Non-Executive Independent Director as detailed above shall be exclusive of:

- Sitting fees of INR 1,00,000/- (Indian rupees one lakh only) per meeting, to be paid for attending the board meeting(s) or committee meeting(s); and
- Reimbursement of expenses incurred, if any, to attend and participate in the board meeting(s) or committee meeting(s) or separate meeting(s) of independent directors, as permissible under the Act and/or SEBI Listing Regulations.

**RESOLVED FURTHER THAT** the Executive Director, Chief Financial Officer and Company Secretary of the Company be and are hereby severally authorized to perform all acts, deeds, matters and things as they may deem necessary, proper and/ or expedient in connection with or incidental, to give effect to the aforesaid resolution and for the matters connected herewith or related hereto."

5. TO APPROVE THE REMUNERATION PAYABLE TO MR. GOPALAN SRINIVASAN (DIN: 01876234), NON-EXECUTIVE INDEPENDENT DIRECTOR OF THE COMPANY

To consider and if thought fit, to pass, the following resolution as an **Ordinary Resolution**:

"RESOLVED THAT pursuant to Sections 149, 197, 198 and other applicable provisions of the Companies Act, 2013 ("Act"), Schedule V to the Act read with the Rules thereunder, (including any amendment(s), statutory modification(s) and/ or re-enactment(s) thereof for the time being in force), Regulation 17 and other applicable provisions of the Securities and Exchange Board of India (Listing Obligations and Disclosure Requirements) Regulations, 2015 ("SEBI Listing Regulations"), any other applicable rules, regulations, guidelines, notifications, circulars and clarifications issued by the Government of India, the Ministry of Corporate Affairs, the Reserve Bank of

India, the Securities and Exchange Board of India, stock exchanges and/ or any other competent authority, (including any amendment(s), statutory modification(s) and/ or re-enactment(s) thereof for the time being in force), subject to such other approvals, as may be necessary, in accordance with the provisions of the Articles of Association of the Company, the approval of members of the Company be and is hereby accorded for payment of remuneration of Rs. 36,00,000/- (Rupees Thirty Six Lakhs Only) per annum (including but not limited to remuneration to be paid in case of no profits/ inadequate profits) to Mr. Gopalan Srinivasan (DIN: 01876234), Non-Executive Independent Director of the Company, effective from April 01, 2024 till the completion of his term as Non-Executive Independent Director of the Company.

**RESOLVED FURTHER THAT** the total remuneration to be paid to Mr. Gopalan Srinivasan (DIN: 01876234), Non-Executive Independent Director as detailed above shall be exclusive of:

- Sitting fees of INR 1,00,000/- (Indian rupees one lakh only) per meeting, to be paid for attending the board meeting(s) or committee meeting(s); and
- Reimbursement of expenses incurred, if any, to attend and participate in the board meeting(s) or committee meeting(s) or separate meeting(s) of independent directors, as permissible under the Act and/or SEBI Listing Regulations.

**RESOLVED FURTHER THAT** the Executive Director, Chief Financial Officer and Company Secretary of the Company be and are hereby severally authorized to perform all acts, deeds, matters and things as they may deem necessary, proper and/ or expedient in connection with or incidental, to give effect to the aforesaid resolution and for the matters connected herewith or related hereto."

6. TO APPROVE THE REMUNERATION PAYABLE TO MR. NILESH BHASKAR SATHE (DIN: 02372576), NON-EXECUTIVE INDEPENDENT DIRECTOR OF THE COMPANY

To consider and if thought fit, to pass, the following resolution as an **Ordinary Resolution**:

"RESOLVED THAT pursuant to Sections 149, 197, 198 and other applicable provisions of the Companies Act, 2013 ("Act"), Schedule V to the Act read with the Rules thereunder, (including any amendment(s), statutory modification(s) and/ or re-enactment(s) thereof for the time being in force), Regulation 17 and other applicable provisions of the Securities and Exchange Board of India (Listing Obligations and Disclosure Requirements) Regulations, 2015 ("SEBI Listing Regulations"), any other applicable rules, regulations, guidelines, notifications, circulars and clarifications issued by the Government of India, the Ministry of Corporate Affairs, the Reserve Bank of India, the Securities and Exchange Board of India, stock exchanges and/ or any other competent authority, (including any amendment(s), statutory modification(s) and/ or re-enactment(s) thereof

for the time being in force), subject to such other approvals, as may be necessary, in accordance with the provisions of the Articles of Association of the Company, the approval of members of the Company be and is hereby accorded for payment of remuneration of Rs. 36,00,000/- (Rupees Thirty Six Lakhs Only) per annum (including but not limited to remuneration to be paid in case of no profits/ inadequate profits) to Mr. Nilesh Bhaskar Sathe (DIN: 02372576), Non-Executive Independent Director of the Company, effective from April 01, 2024 till the completion of his term as Non-Executive Independent Director of the Company.

**RESOLVED FURTHER THAT** the total remuneration to be paid to Mr. Nilesh Bhaskar Sathe (DIN: 02372576), Non-Executive Independent Director as detailed above shall be exclusive of:

- Sitting fees of INR 1,00,000/- (Indian rupees one lakh only) per meeting, to be paid for attending the board meeting(s) or committee meeting(s); and
- Reimbursement of expenses incurred, if any, to attend and participate in the board meeting(s) or committee meeting(s) or separate meeting(s) of independent directors, as permissible under the Act and/or SEBI Listing Regulations.

**RESOLVED FURTHER THAT** the Executive Director, Chief Financial Officer and Company Secretary of the Company be and are hereby severally authorized to perform all acts, deeds, matters and things as they may deem necessary, proper and/ or expedient in connection with or incidental, to give effect to the aforesaid resolution and for the matters connected herewith or related hereto."

## 7. TO APPROVE THE REMUNERATION PAYABLE TO MRS. VEENA VIKAS MANKAR (DIN: 00004168), NON-EXECUTIVE INDEPENDENT DIRECTOR OF THE COMPANY

To consider and if thought fit, to pass, the following resolution as an **Ordinary Resolution**:

"RESOLVED THAT pursuant to Sections 149, 197, 198 and other applicable provisions of the Companies Act, 2013 ("Act"), Schedule V to the Act read with the Rules thereunder, (including any amendment(s), statutory modification(s) and/ or re-enactment(s) thereof for the time being in force), Regulation 17 and other applicable provisions of the Securities and Exchange Board of India (Listing Obligations and Disclosure Requirements) Regulations, 2015 ("SEBI Listing Regulations"), any other applicable rules, regulations, guidelines, notifications, circulars and clarifications issued by the Government of India, the Ministry of Corporate Affairs, the Reserve Bank of India, the Securities and Exchange Board of India, stock exchanges and/ or any other competent authority, (including any amendment(s), statutory modification(s) and/ or re-enactment(s) thereof for the time being in force), subject to such other approvals, as may be necessary, in accordance with the provisions of the Articles of Association of the Company, the approval of members of the

Company be and is hereby accorded for payment of remuneration of Rs. 32,00,000/- (Rupees Thirty Two Lakhs Only) per annum (including but not limited to remuneration to be paid in case of no profits/ inadequate profits) to Mrs. Veena Vikas Mankar (DIN: 00004168), Non-Executive Independent Director of the Company, effective from April 01, 2024 till the completion of her term as Non-Executive Independent Director of the Company.

**RESOLVED FURTHER THAT** the total remuneration to be paid to Mrs. Veena Vikas Mankar (DIN: 00004168), Non-Executive Independent Director as detailed above shall be exclusive of:

- Sitting fees of INR 1,00,000/- (Indian rupees one lakh only) per meeting, to be paid for attending the board meeting(s) or committee meeting(s); and
- Reimbursement of expenses incurred, if any, to attend and participate in the board meeting(s) or committee meeting(s) or separate meeting(s) of independent directors, as permissible under the Act and/or SEBI Listing Regulations.

**RESOLVED FURTHER THAT** the Executive Director, Chief Financial Officer and Company Secretary of the Company be and are hereby severally authorized to perform all acts, deeds, matters and things as they may deem necessary, proper and/ or expedient in connection with or incidental, to give effect to the aforesaid resolution and for the matters connected herewith or related hereto."

8. TO APPROVE THE REMUNERATION PAYABLE TO MS. LILIAN JESSIE PAUL (DIN: 02864506), NON-EXECUTIVE INDEPENDENT DIRECTOR OF THE COMPANY

To consider and if thought fit, to pass, the following resolution as an **Ordinary Resolution**:

"RESOLVED THAT pursuant to Sections 149, 197, 198 and other applicable provisions of the Companies Act, 2013 ("Act"), Schedule V to the Act read with the Rules thereunder, (including any amendment(s), statutory modification(s) and/ or re-enactment(s) thereof for the time being in force), Regulation 17 and other applicable provisions of the Securities and Exchange Board of India (Listing Obligations and Disclosure Requirements) Regulations, 2015 ("SEBI Listing Regulations"), any other applicable rules, regulations, guidelines, notifications, circulars and clarifications issued by the Government of India, the Ministry of Corporate Affairs, the Reserve Bank of India, the Securities and Exchange Board of India, stock exchanges and/ or any other competent authority, (including any amendment(s), statutory modification(s) and/ or re-enactment(s) thereof for the time being in force), subject to such other approvals, as may be necessary, in accordance with the provisions of the Articles of Association of the Company, the approval of members of the Company be and is hereby accorded for payment of remuneration of Rs. 32,00,000/- (Rupees Thirty Two Lakhs Only) per annum (including but not limited

to remuneration to be paid in case of no profits/ inadequate profits) to Ms. Lilian Jessie Paul (DIN: 02864506), Non-Executive Independent Director of the Company, effective from April 01, 2024 till the completion of her term as Non-Executive Independent Director of the Company.

**RESOLVED FURTHER THAT** the total remuneration to be paid to Ms. Lilian Jessie Paul (DIN: 02864506), Non-Executive Independent Director as detailed above shall be exclusive of:

- Sitting fees of INR 1,00,000/- (Indian rupees one lakh only) per meeting, to be paid for attending the board meeting(s) or committee meeting(s); and
- Reimbursement of expenses incurred, if any, to attend and participate in the board meeting(s) or committee meeting(s) or separate meeting(s) of independent directors, as permissible under the Act and/or SEBI Listing Regulations.

**RESOLVED FURTHER THAT** the Executive Director, Chief Financial Officer and Company Secretary of the Company be and are hereby severally authorized to perform all acts, deeds, matters and things as they may deem necessary, proper and/ or expedient in connection with or incidental, to give effect to the aforesaid resolution and for the matters connected herewith or related hereto."

. TO APPROVE THE INCREASE IN REMUNERATION OF MR. SARBVIR SINGH, JOINT GROUP CEO, HOLDING OFFICE OR PLACE OF PROFIT AS PRESIDENT OF POLICYBAZAAR INSURANCE BROKERS PRIVATE LIMITED, A WHOLLY OWNED SUBSIDIARY OF THE COMPANY

To consider and if thought fit, to pass, the following resolution as an **Ordinary Resolution**:

"RESOLVED THAT in partial modification to the earlier resolution passed by the members at the 15th Annual General Meeting held on September 23, 2023 and pursuant to the provisions of Section 188(l)(f) read with Companies (Meetings of Board and its Powers) Rules, 2014 and other applicable provisions, if any, of the Companies Act, 2013 including statutory modification or re-enactment thereof for the time being in force, the Articles of Association of the Company, Regulation 23 and other applicable Regulations, if any, of the SEBI (Listing Obligations and Disclosure Requirements) Regulations, 2015 and as per the recommendation and approval of the Nomination and Remuneration Committee and the Audit Committee and the Board of Directors in their meetings held on May 7, 2024, August 14, 2024 and May 7, 2024 respectively, approval of the members be and is hereby accorded for increase in the remuneration of Mr. Sarbvir Singh, Joint Group CEO, holding office or place of profit as a President of Policybazaar Insurance Brokers Private Limited ("Policybazaar"), a wholly owned subsidiary of the Company, by an amount of Rs. 3,77,568/- to be payable during the financial year 2024-25 effective from April 01, 2024 i.e. an overall increase by 1.90% p.a. over and above the already approved limit of remuneration of 12% p.a. by the shareholders' at the  $15^{\rm th}$  annual general meeting of the Company.

**RESOLVED FURTHER THAT** any Director or the Company Secretary of the Company be and is hereby severally authorized to do all such acts, deeds, matters and things as may be considered necessary and to file necessary e-Form(s) with Ministry of Corporate Affairs and to execute all such documents, instruments and writings as may be required in this connection and to delegate all or any of the powers herein vested in the Board to any Committee thereof in this connection."

### 10. TO APPROVE THE PB FINTECH LIMITED EMPLOYEES STOCK OPTION SCHEME – 2024

To consider and if thought fit, to pass, the following resolution as a **Special Resolution**:

"RESOLVED THAT pursuant to the Section 62(1) (b) and other applicable provisions, if any, of the Companies Act, 2013 and applicable rules made there under (including any amendment(s), statutory modification(s) or re-enactment thereof) ("Companies Act"), in accordance with the provisions of the Memorandum of Association and Articles of Association of the Company, Regulation 6(1) and other applicable provisions of Securities and Exchange Board of India (Share Based Employee Benefits and Sweat Equity) Regulations, 2021 ("SEBI (SBEB and SE) Regulations"), Securities and Exchange Board of India (Listing Obligations and Disclosure Requirements) Regulations, 2015 ("SEBI Listing Regulations"), the applicable provisions of the Foreign Exchange Management Act, 1999, including any amendment(s), statutory modification(s), variation(s) or re-enactment(s) thereof ("FEMA"), the extant consolidated Foreign Direct Investment Policy, as amended from time to time ("FDI Policy"), the Foreign Exchange Management (Non-debt Instruments) Rules, 2019, as amended from time to time, Foreign Exchange Management (Transfer or Issue of Security by a Person Resident Outside India) Regulations, 2017, as amended from time to time and Master Directions issued by Reserve Bank of India, from time to time and such other applicable rules, regulations, guidelines, notifications, circulars and clarifications issued/ to be issued thereon by the Government of India ("GOI"), Ministry of Finance (Department of Economic Affairs) ("MoF"), Department for Promotion of Industry and Internal Trade, Ministry of Corporate Affairs ("MCA"), the Reserve Bank of India ("RBI"), the Securities and Exchange Board of India ("SEBI") and the BSE Limited and National Stock Exchange of India Limited ("Stock Exchanges") where the equity shares of the Company are listed and/or any other regulatory/ statutory authorities under any other applicable law, from time to time (hereinafter severally or collectively referred to as the "Appropriate Authorities") to the extent applicable and subject further to such other approval(s), consent(s), permission(s), and / or sanction(s) as may be necessary from the Appropriate Authorities and such conditions and modifications as may

be prescribed / imposed by the Appropriate Authorities) while granting such approval(s), consent(s), permission(s) and / or sanction(s), the consent of the Members of the Company be and is hereby accorded for approval of PB Fintech Limited Employees Stock Option Scheme - 2024 ("Scheme") and the Board of Directors (hereinafter referred to as the "Board of Directors" which term shall be deemed to include any Committee, including the Nomination and Remuneration Committee, which the Board of Directors has constituted to exercise its powers, including the powers, conferred by this resolution) be and is hereby authorised to create, grant, offer, issue and allot under the Scheme, in one or more tranches, not exceeding 1.14.00.000 (One Crore Fourteen Lakhs) Employee Stock Options ("Options") (or such other adjusted figure for any bonus, stock splits or consolidations or other reorganization of the capital structure of the Company as may be applicable from time to time) to or for the benefit of Employees and Directors of the Company, its Associate Company and Subsidiary Company, in India or outside India, of the Company (as defined under the Scheme) and to such other persons as may, from time to time, be allowed to be eligible for the benefits of the Scheme (as permitted under the applicable laws from time to time). exercisable into not more than 1.14.00.000 (One Crore Fourteen Lakhs) Equity Shares ("Shares") of face value of Rs. 2/- each (or such other adjusted figure for any bonus, stock splits or consolidations or other reorganization of the capital structure of the Company as may be applicable from time to time) on such terms and in such manner as the Board of Directors may decide in accordance with the provisions of the applicable laws and the provisions of the Scheme.

**RESOLVED FURTHER THAT** the Scheme shall be administered by the Nomination and Remuneration Committee ("Committee") of the Company who shall have all necessary powers as defined in the Scheme and is hereby designated as Compensation Committee in pursuance of the SEBI (SBEB & SE) Regulations for the purpose of administration and superintendence of the Scheme.

**RESOLVED FURTHER THAT** the Scheme shall be implemented through direct route, for extending the benefits to the eligible Employees by the way of fresh allotment.

**RESOLVED FURTHER THAT** the Committee be and is hereby authorized to issue and allot shares upon exercise of Options from time to time in accordance with the Scheme and such shares shall rank pari passu in all respects with the then existing shares of the Company.

**RESOLVED FURTHER THAT** the Company shall conform to the applicable Accounting Policies, Guidelines or Accounting Standards as may be applicable from time to time, including the disclosure requirements prescribed therein.

**RESOLVED FURTHER THAT** in case of any corporate action(s) such as rights issues, bonus issues, stock splits, consolidation of shares, the outstanding

options to be granted under the Scheme shall be suitably adjusted for the number of options as well as the exercise price in a fair and reasonable manner, in accordance with the Scheme.

**RESOLVED FURTHER THAT** the Board of Directors, subject to compliance with the SEBI (SBEB & SE) Regulations and other applicable laws, rules and regulations, be and are hereby authorized at any time to modify, change, vary, alter, amend, suspend or terminate the Scheme and to do all such acts, deeds, matters and things as it may in its absolute discretion deems fit for such purpose and also to settle any issues, questions, difficulties or doubts that may arise in this regard and further to execute all such documents, writings and to give such directions and/or instructions as may be necessary or expedient to give effect to such modification, change, variation, alteration, amendment, suspension or termination of the Scheme and do all other things incidental and ancillary thereof.

**RESOLVED FURTHER THAT** the Board of Directors be and are hereby authorised to do all such acts, deeds, and things, as it may, in its absolute discretion deem necessary including but not limited to appoint Advisors, Merchant Bankers, Consultants or Representatives, being incidental for the effective implementation and administration of the Scheme and to make applications to the appropriate Authorities, for their requisite approvals and take all necessary actions and to settle all such questions, difficulties or doubts whatsoever that may arise while implementing this resolution.

**RESOLVED FURTHER THAT** the Board of Directors be and are hereby also authorised to nominate and appoint one or more persons for carrying out any or all of the activities that the Board of Directors are authorized to do for the purpose of giving effect to this resolution."

11. TO APPROVE THE GRANT OF OPTIONS TO EMPLOYEES OF ITS SUBSIDIARY COMPANY AND ASSOCIATE COMPANY, IN INDIA OR OUTSIDE INDIA OF THE COMPANY UNDER PB FINTECH LIMITED EMPLOYEES STOCK OPTION SCHEME – 2024

To consider and, if thought fit, to pass, the following resolution as a **Special Resolution**:

"RESOLVED THAT pursuant to the Section 62(1) (b) and other applicable provisions, if any, of the Companies Act, 2013 and applicable rules made there under (including any amendment(s), statutory modification(s) or re-enactment thereof) ("Companies Act"), in accordance with the provisions of the Memorandum of Association and Articles of Association of the Company, Regulation 6(3)(c) and other applicable provisions of Securities and Exchange Board of India (Share Based Employee Benefits and Sweat Equity) Regulations, 2021 ("SEBI (SBEB and SE) Regulations"), Securities and Exchange Board of India (Listing Obligations and Disclosure Requirements) Regulations, 2015 ("SEBI Listing Regulations"), the applicable provisions of the Foreign Exchange Management Act. 1999. including any amendment(s). statutory modification(s), variation(s) or re-enactment(s) thereof ("FEMA"), the extant consolidated Foreign Direct Investment Policy, as amended from time to time ("FDI Policy"), the Foreign Exchange Management (Non-debt Instruments) Rules, 2019, as amended from time to time, Foreign Exchange Management (Transfer or Issue of Security by a Person Resident Outside India) Regulations, 2017, as amended from time to time and Master Directions issued by Reserve Bank of India, from time to time and such other applicable rules, regulations, guidelines, notifications, circulars and clarifications issued/ to be issued thereon by the Government of India ("GOI"), Ministry of Finance (Department of Economic Affairs) ("MoF"), Department for Promotion of Industry and Internal Trade, Ministry of Corporate Affairs ("MCA"), the Reserve Bank of India ("RBI"), the Securities and Exchange Board of India ("SEBI") and the BSE Limited and National Stock Exchange of India Limited ("Stock **Exchanges**") where the equity shares of the Company are listed and/or any other regulatory/ statutory authorities under any other applicable law, from time to time (hereinafter severally or collectively referred to as the "Appropriate Authorities") to the extent applicable and subject further to such other approval(s), consent(s), permission(s), and / or sanction(s) as may be necessary from the Appropriate Authorities and such conditions and modifications as may be prescribed / imposed by the Appropriate Authorities) while granting such approval(s), consent(s), permission(s) and / or sanction(s), the consent of the Members of the Company be and is hereby accorded to the Board of Directors (hereinafter referred to as the "Board of **Director**" including an Nomination & Remuneration Committee formed by the Board of Directors which the Board of Directors has constituted to exercise its powers, including the powers, conferred by this resolution), to extend the benefits of PB Fintech Limited Employees Stock Option Scheme - 2024 ("Scheme") including the grant of Employee Stock Options ("Options") and issuance of the Equity Shares ("Shares") thereunder, to or for the benefit of Employees and Directors of its Associate Company and Subsidiary Company, in India or outside India, of the Company(as defined in the Scheme) and to such other persons as may, from time to time, be allowed to be eligible for the benefits of the Scheme (as permitted under the applicable laws from time to time) at such price and on such terms and in such manner as the Board of Directors may decide in accordance with the provisions of the applicable laws and the provisions of the Scheme.

**RESOLVED FURTHER THAT** the Committee be and is hereby authorized to issue and allot shares upon exercise of Options from time to time in accordance with the Scheme and such shares shall rank pari passu in all respects with the then existing shares of the Company.

**RESOLVED FURTHER THAT** the Company shall conform to the applicable Accounting Policies,

Guidelines or Accounting Standards as may be applicable from time to time, including the disclosure requirements prescribed therein.

**RESOLVED FURTHER THAT** the Board of Directors, subject to compliance with the SEBI (SBEB & SE) Regulations and other applicable laws, rules and regulations, be and are hereby authorized at any time to modify, change, vary, alter, amend, suspend or terminate the Scheme and to do all such acts, deeds, matters and things as it may in its absolute discretion deems fit for such purpose and also to settle any issues, questions, difficulties or doubts that may arise in this regard and further to execute all such documents, writings and to give such directions and/or instructions as may be necessary or expedient to give effect to such modification, change, variation, alteration, amendment, suspension or termination of the Scheme and do all other things incidental and ancillary thereof.

#### Registered Office:

Plot No. 119, Sector-44, Gurugram – 122001, Haryana CIN: L51909HR2008PLC037998 Email ID: complianceofficer@pbfintech.in

Place: Gurugram Date: August 14, 2024 **RESOLVED FURTHER THAT** the Board of Directors be and are hereby authorised to do all such acts, deeds, and things, as it may, in its absolute discretion deem necessary including but not limited to appoint Advisors, Merchant Bankers, Consultants or Representatives, being incidental for the effective implementation and administration of the Scheme and to make applications to the appropriate Authorities, for their requisite approvals and take all necessary actions and to settle all such questions, difficulties or doubts whatsoever that may arise while implementing this resolution.

**RESOLVED FURTHER THAT** the Board of Directors be and are hereby also authorised to nominate and appoint one or more persons for carrying out any or all of the activities that the Board of Directors are authorized to do for the purpose of giving effect to this resolution."

> For and on behalf of the Board PB Fintech Limited

> > Sd/-

Bhasker Joshi Company Secretary Mem. No.: F8032 Add.: Plot No. 119, Sector-44, Gurugram-122001, Haryana

# NOTES:

- 1. The Register of Members and Share Transfer Books of the Company will remain closed from Saturday, September 21, 2024 to Friday, September 27, 2024 (both days inclusive) for the purpose of 16th Annual General Meeting ('AGM').
- 2. An Explanatory Statement pursuant to Section 102(1) of the Act and SEBI (Listing Obligations ('Listing Regulations') setting out material facts concerning the business under Item No. 3 to 7 of the accompanying Notice, is annexed hereto and forms part of this Notice. The board of directors ("Board") of the Company at its meeting held on August 06, 2024 and August 14, 2024 respectively, considered and approved the special business(es) under item no. 3 to 11 to be transacted at the 16th AGM of the Company.

Further, Information under Regulation 36 (3) of the Listing Regulations and Secretarial Standard-2 in respect of the Director seeking appointment and re-appointment at the AGM (Item no. 2 and 3 of the Notice) is given in Annexure-I, II and III to the Notice.

- 3. Pursuant to the Circular No. 14/2020 dated 08.04.2020, Circular No.17/2020 dated 13.04.2020, Circular No. 20/2020 dated 05.05.2020, Circular No. 22/2020 dated 15.06.2020, Circular No. 33/2020 dated 28.09.2020, Circular No. 39/2020 dated 31.12.2020, Circular No. 02/2021 dated 13.01.2021, Circular No. 10/2021 dated 23.06.2021, Circular No. 19/2021 dated 08.12.2021, Circular No. 20/2021 dated 08.12.2021, Circular No. 21/2021 dated 14.12.2021, General Circular No. 02/2022 dated 05.05.2022 and General Circular No. 10/2022 dated 28.12.2022 and all other relevant circulars, notifications, guidelines ("MCA Circulars") issued in this regard from time to time by the Ministry of Corporate Affairs, Government of India ("MCA"), companies are allowed to convene their AGMs through video conferencing ("VC") or other audio visual means ("OAVM"), without the physical presence of the members at a common venue. Hence, in accordance with the MCA Circulars, the AGM of the Company is being held through VC / OAVM. The members are requested to attend and participate in the AGM through VC/OAVM. In accordance with the Secretarial Standard-2 ("SS-2") on General Meetings issued by the Institute of Company Secretaries of India ("ICSI") the proceedings of the AGM shall be deemed to be conducted at the Registered Office of the Company which shall be the deemed venue of the AGM.
- 4. Pursuant to the provisions of Section 108 of the Act read with Rule 20 of the Companies (Management and Administration) Rules, 2014 (as amended), SS-2 issued by the ICSI, Regulation 44 of the Securities and Exchange Board of India (Listing Obligations and Disclosure Requirements) Regulations, 2015 (including any amendments, modifications or reenactments thereof for the time being in force) ("SEBI

Listing Regulations") read with MCA Circulars, the Company is providing facility of voting through electronic means ("remote e-voting") to its members in respect of the business(es) to be transacted at the AGM and facility of voting for those members participating in the AGM to cast vote through e-Voting system during the AGM.

- and Disclosure Requirements) Regulations, 2015, 5. The MCA Circulars read with SEBI Circular No. SEBI/HO/CFD/PoD-2/P/CIR/2023/4 dated January 05, 2023 ("SEBI Circular") (collectively referred to as "Circulars") has dispensed with the requirement of sending the physical copies of the AGM Notice and Annual Report to the members. Accordingly, this Notice, along with the Annual Report for the financial year 2024-25 is being sent only through electronic mode to those members whose e-mail addresses are registered with the Company/ depositories/depository participant.
  - Members may note that the Notice and Annual 6 Report will also be available on the Company's website www.pbfintech.in, website of the stock exchanges i.e. BSE Limited and National Stock Exchange of India at www.bseindia.com and www. nseindia.com respectively, and also at the website of Link Intime India Private Limited, Registrar and Share Transfer Agent of the Company ("Link Intime" / "RTA") at https://instavote.linkintime.co.in. Any member requiring the hard copy of Annual Report may write to RTA at vishal.dixit@linkintime.co.in and the Company at bhasker@policybazaar.com; cosec@policybazaar.com or send a duly signed request in original at the registered office of the Company mentioned above.
  - In accordance with the Circulars, the AGM of the Company is being conducted through VC/ OAVM facility, which does not require physical presence of Members at a common venue, therefore, the facility to appoint a proxy to attend and cast votes for the members is not available, hence the Proxy Form, and Attendance Slip including Route Map are not annexed to this Notice.
  - Institutional/Corporate members are entitled to appoint authorised representatives to attend the AGM through VC/OAVM and cast their votes through e-voting. Institutional/ Corporate Members are requested to send a scanned copy of the board resolution/ authority letter authorising its representatives to attend and vote at the AGM, pursuant to Section 113 of the Act, to the Scrutinizer at dshukla.fcs@gmail.com with a copy marked to RTA at enotices@linkintime.co.in and the Company at bhasker@policybazaar.com; cosec@policybazaar. com.
  - The Board has appointed Mr. Dhananjay Shukla (ICSI Mem. No.: F5886; C.P No.: 8271), Practicing Company Secretary, as the Scrutinizer to scrutinize the remote e-voting and e-voting at the AGM, in a fair and transparent manner. The Board has appointed

RTA for providing a) remote e-voting facility; b) other documents referred to in the accompanying voting facility during AGM; and c) participation at Notice shall be available for inspection without any AGM through VC/OVAM. fee by the members from the date of circulation of this Notice up to the date of AGM, i.e., September 27, 2024. Members seeking to inspect such documents cosec@policybazaar.com.

- 10. Members of the Company, whose names appear in the register of members / list of beneficial owners can send an email to bhasker@policybazaar.com; as on Friday, September 20, 2024 ("Cut-off date") are entitled to vote electronically either through remote e-voting or e-voting during AGM, on the resolutions 17. Brief profile of the director to be re-appointed set forth in this Notice. Any person who acquires including information required pursuant to shares and becomes a member of the Company after Regulation 36 of the SEBI Listing Regulations read dispatch of this Notice and holds shares as on the with the applicable provisions of SS-2 issued by Cut-off date, may obtain the login ID and password the ICSI, is annexed as Annexure I and II. Requisite by sending a request at vishal.dixit@linkintime. declaration(s) has been received from the director co.in. However, if they are already registered with seeking reappointment. Link Intime for e-voting, then they can use their 18. Remote e-voting: existing user ID and password to cast their vote(s).
- 11. Those members who will be attending/participating in the AGM through VC/OAVM facility and have not casted their vote(s) on the resolutions through remote e-voting shall be eligible to vote through e-voting system during the AGM.
- 12. Members who have casted their vote(s) by remote e-voting prior to the AGM may also attend and participate in the AGM through VC/ OAVM means, but shall not be entitled to cast their e-vote again.
- 13. Members can join the AGM in the VC/OAVM mode purpose only. 15 minutes before and after the scheduled time of the commencement of the AGM by following the 19. Members who have not registered their email procedure mentioned in the Notice. The facility of address with the Company/Depositories/DPs, may participation at the AGM through VC/OAVM will be complete the email registration process as under to made available on first come first served basis. This receive the Notice, Annual Report and vote on the will not apply to large Shareholders (Shareholders resolutions mentioned therein: holding 2% or more shareholding) and Institutional The members of the Company holding equity Investors who are allowed to attend the AGM without any restriction on account of first come first I shares of the Company in demat/ physical served basis. Institutional Investors are encouraged to attend and vote at the AGM.
- 14. Members attending the AGM through VC/ OAVM shall be counted for the purpose of reckoning the guorum under Section 103 of the Act.
- 15. The voting rights of members shall be in proportion to their shares of the paid up equity share capital of the Company as on the Cut-off date i.e. Friday. September 20, 2024. In case of joint holders, the member whose name appears as the first holder in the order of the names as per the register of members of the Company will be entitled to vote at the meeting.
- 16. The Register of Directors and Key Managerial Personnel and their shareholding maintained under Section 170 of the Act, the Register of Contracts or Arrangements in which the Directors are interested, maintained under Section 189 of the Act and the Certificate from M/s. Dhananjay Shukla & Associates, Company Secretaries, Secretarial Auditor of the Company, in accordance with the Securities and Exchange Board of India (Share Based Employee Benefits and Sweat Equity) Regulations, 2021, will be available electronically for inspection by the members during the AGM. All

The remote e-voting period shall commence on Tuesday, September 24, 2024 at 09:00 A.M. IST and ends on Thursday, September 26, 2024 at 05:00 P.M. IST. During this period, members of the Company holding shares either in physical form or in dematerialized form, as on the Cut-off date i.e. Friday, September 20, 2024, may cast their vote by remote e-voting. The said remote e-voting module shall be disabled by RTA for voting immediately thereafter. A person who is not a member on the cut-off date should treat this Notice for information

- form and who have not registered their e-mail addresses may temporarily get their e-mail addresses registered with RTA by clicking the link: https://linkintime.co.in/emailreg/email\_ register.html on its website www.linkintime. co.in at the Investor Services tab by choosing the e-mail registration heading and follow the registration process as guided therein. The members are requested to provide details such as Name, DP ID, Client ID/Folio Number PAN, mobile number and e-mail id and members holding shares in physical form, also provide the certificate number and upload the image of share certificate in PDF or JPEG format (upto 1 MB). In case of any query, a member may send an e-mail to RTA at rnt.helpdesk@linkintime. co.in.
- II. On submission of the shareholders details an OTP will be received by the shareholder which needs to be entered in the link for verification. II. It is clarified that for permanent registration of email address, shareholders are requested to register their email addresses, in respect of electronic holdings with their concerned DPs by following the procedure prescribed by the DP.

# 20. The instructions and other information relating to remote e-voting are as under:

As per the SEBI circular dated December 9, 2020, individual shareholders holding securities in demat mode can register directly with the depository or will have the option of accessing various ESP portals directly from their demat accounts.

# Login method for Individual shareholders holding securities in demat mode is given below:

Individual Shareholders holding securities in demat mode with NSDL:

# $\label{eq:METHOD1-If registered with NSDL IDeAS facility$

# Users who have registered for NSDL IDeAS facility:

- Visit URL: https://eservices.nsdl.com and click on "Beneficial Owner" icon under "Login".
- Enter user id and password. Post successful authentication, click on "Access to e-voting".
- Click on "LINKINTIME" or "evoting link displayed alongside Company's Name" and you will be redirected to Link Intime InstaVote website for casting the vote during the remote e-voting period.

# OR

# User who have not registered for NSDL IDeAS facility:

- To register, visit URL: https://eservices.nsdl.com and select "Register Online for IDeAS Portal" or click on https://eservices.nsdl.com/SecureWeb/ IdeasDirectReg.jsp "
- Proceed with updating the required fields.
- Post registration, user will be provided with Login ID and password.
- After successful login, click on "Access to e-voting".
- Click on "LINKINTIME" or "evoting link displayed alongside Company's Name" and you will be redirected to Link Intime InstaVote website for casting the vote during the remote e-voting period.

# METHOD 2 - By directly visiting the e-voting website of NSDL:

- Visit URL: https://www.evoting.nsdl.com/
- Click on the "Login" tab available under 'Shareholder/Member' section.
- Enter User ID (i.e., your sixteen-digit demat account number held with NSDL), Password/ OTP and a Verification Code as shown on the screen.
- Post successful authentication, you will be redirected to NSDL depository website wherein you can see "Access to e-voting".
- Click on "LINKINTIME" or "evoting link displayed alongside Company's Name" and you will be redirected to Link Intime InstaVote website for casting the vote during the remote e-voting period.

Individual Shareholders holding securities in demat mode with CDSL:

METHOD 1 – If registered with CDSL Easi/Easiest facility

Users who have registered for CDSL Easi/Easiest facility.

- Visit URL: https://web.cdslindia.com/ myeasitoken/home/login or www.cdslindia. com.
- Click on New System Myeasi
- Login with user id and password
- After successful login, user will be able to see e-voting menu. The menu will have links of e-voting service providers i.e., LINKINTIME, for voting during the remote e-voting period.
- Click on "LINKINTIME" or "evoting link displayed alongside Company's Name" and you will be redirected to Link Intime InstaVote website for casting the vote during the remote e-voting period.

# OR

# Users who have not registered for CDSL Easi/ Easiest facility.

- To register, visit URL: https://web.cdslindia.com/ myeasitoken/Registration/EasiRegistration
- Proceed with updating the required fields.
- Post registration, user will be provided Login ID and password.
- After successful login, user able to see e-voting menu.
- Click on "LINKINTIME" or "evoting link displayed alongside Company's Name" and you will be redirected to Link Intime InstaVote website for casting the vote during the remote e-voting period.

# METHOD 2 - By directly visiting the e-voting website of CDSL.

- Visit URL: https://www.cdslindia.com/
- Go to e-voting tab.
- Enter Demat Account Number (BO ID) and PAN No. and click on "Submit".
- System will authenticate the user by sending OTP on registered Mobile and Email as recorded in Demat Account
- After successful authentication, click on "LINKINTIME" or "evoting link displayed alongside Company's Name" and you will be redirected to Link Intime InstaVote website for casting the vote during the remote e-voting period.

# Individual Shareholders holding securities in demat mode with Depository Participant:

Individual shareholders can also login using the login credentials of your demat account through your depository participant registered with NSDL/ CDSL for e-voting facility.

- Login to DP website
- After Successful login, members shall navigate through "e-voting" tab under Stocks option.
- Click on e-voting option, members will be redirected to NSDL/CDSL Depository site after successful authentication, wherein you can see e-voting menu.
- After successful authentication, click on "LINKINTIME" or "evoting link displayed alongside Company's Name" and you will be redirected to Link Intime InstaVote website for casting the vote during the remote e-voting period.

# Login method for Individual shareholders holding securities in physical form/ Non-Individual Shareholders holding securities in demat mode is given below:

Individual Shareholders of the company, holding shares in physical form / Non-Individual Shareholders holding securities in demat mode as on the cut-off date for e-voting may register for e-Voting facility of Link Intime as under:

- 1. Visit URL: https://instavote.linkintime.co.in
- 2. Click on **"Sign Up"** under **'SHARE HOLDER'** tab and register with your following details: -
- User ID: Shareholders holding shares in physical form shall provide Event No + Folio Number registered with the Company. Shareholders holding shares in NSDL demat account shall provide 8 Character DP ID followed by 8 Digit Client ID; Shareholders holding shares in CDSL demat account shall provide 16 Digit Beneficiary ID.
- **PAN**: Enter your 10-digit Permanent Account Number (PAN) (Shareholders who have not updated their PAN with the Depository Participant (DP)/ Company shall use the sequence number provided to you, if applicable.
- DOB/DOI: Enter the Date of Birth (DOB) / Date of Incorporation (DOI) (As recorded with your DP / Company - in DD/MM/YYYY format)
- Bank Account Number: Enter your Bank Account Number (last four digits), as recorded with your DP/Company.

\*Shareholders holding shares in **physical form** but have not recorded 'C' and 'D', shall provide their Folio number in 'D' above

\*Shareholders holding shares in **NSDL form**, shall provide 'D' above

- Set the password of your choice (The password should contain minimum 8 characters, at least one special Character (@!#\$&\*), at least one numeral, at least one alphabet and at least one capital letter).
- Click "confirm" (Your password is now generated).

- 3. Click on 'Login' under 'SHARE HOLDER' tab.
- 4. Enter your User ID, Password, and Image Verification (CAPTCHA) Code and click on 'Submit'.

### Cast your vote electronically:

- 1. After successful login, you will be able to see the notification for e-voting. Select '**View**' icon.
- 2. E-voting page will appear.
- Refer the Resolution description and cast your vote by selecting your desired option 'Favour / Against' (If you wish to view the entire Resolution details, click on the 'View Resolution' file link).
- 4. After selecting the desired option i.e. Favour / Against, click on 'Submit'. A confirmation box will be displayed. If you wish to confirm your vote, click on 'Yes', else to change your vote, click on 'No' and accordingly modify your vote.

# Guidelines for Institutional shareholders ("Corporate Body/ Custodian/Mutual Fund"):

#### STEP 1 – Registration

- Visit URL: https://instavote.linkintime.co.in
- Click on Sign up under "Corporate Body/ Custodian/Mutual Fund"
- Fill up your entity details and submit the form.
- A declaration form and organization ID is generated and sent to the Primary contact person email ID (which is filled at the time of sign up at Sr.No. 2 above). The said form is to be signed by the Authorised Signatory, Director, Company Secretary of the entity & stamped and sent to insta.vote@linkintime.co.in.
- Thereafter, Login credentials (User ID; Organisation ID; Password) will be sent to Primary contact person's email ID.
- While first login, entity will be directed to change the password and login process is completed.

## STEP 2 –Investor Mapping

- Visit URL: https://instavote.linkintime.co.in and login with credentials as received in Step 1 above.
- Click on "Investor Mapping" tab under the Menu Section
- Map the Investor with the following details:
  - 'Investor ID'
    - i. Members holding shares in NSDL demat account shall provide 8 Character DP ID followed by 8 Digit Client ID i.e., IN00000012345678
    - ii. Members holding shares in CDSL demat account shall provide 16 Digit Beneficiary ID.
  - 'Investor's Name Enter full name of the entity.

- 'Investor PAN' Enter your 10-digit PAN issued by Income Tax Department.
- 'Power of Attorney' Attach Board resolution or Power of Attorney. File Name for the Board resolution/Power of Attorney shall be - DP ID and Client ID. Further, Custodians and Mutual Funds shall also upload specimen signature card.
- Click on Submit button and investor will be mapped now.
- The same can be viewed under the "Report Section".

# STEP 3 - Voting through remote e-voting.

The corporate shareholder can vote by two methods, once remote e-voting is activated:

## **METHOD 1 - VOTES ENTRY**

- Visit URL: https://instavote.linkintime.co.in and login with credentials as received in Step 1 above.
- Click on 'Votes Entry' tab under the Menu section.
- Enter Event No. for which you want to cast vote. Event No. will be available on the home page of Instavote before the start of remote evoting.
- · Enter '16-digit Demat Account No.' for which you want to cast vote.
- Refer the Resolution description and cast your vote by selecting your desired option 'Favour / Against' (If you wish to view the entire Resolution details, click on the 'View Resolution' file link).
- After selecting the desired option i.e., Favour / • Against, click on 'Submit'.
- A confirmation box will be displayed. If you wish to confirm your vote, click on 'Yes', else to change your vote, click on 'No' and accordingly modify your vote. (Once you cast your vote on the resolution, you will not be allowed to modify or change it subsequently).

#### OR

## VOTES UPLOAD:

- Visit URL: https://instavote.linkintime.co.in and login with credentials as received in Step 1 above.
- You will be able to see the notification for • e-voting in inbox.
- Select 'View' icon for 'Company's Name / Event number'. E-voting page will appear.
- Download sample vote file from 'Download Sample Vote File' option.
- Cast your vote by selecting your desired option 'Favour / Against' in excel and upload the same under 'Upload Vote File' option.
- Click on 'Submit'. 'Data uploaded successfully' message will be displayed. (Once you cast your vote on the resolution, you will not be allowed to modify or change it subsequently).

#### Helpdesk:

Helpdesk for Individual shareholders holding securities in physical form/ Non-Individual Shareholders holding securities in demat mode:

Shareholders facing any technical issue in login may contact Link Intime INSTAVOTE helpdesk by sending a request at enotices@linkintime.co.in or contact on: - Tel: 022 - 4918 6000.

Helpdesk for Individual Shareholders holding securities in demat mode:

Individual Shareholders holding securities in demat mode may contact the respective helpdesk for any technical issues related to login through Depository i.e., NSDL and CDSL

Login type	Helpdesk details
Individual Shareholders holding securities in demat mode with NSDL	Members facing any technical issue in login can contact NSDL helpdesk by sending a request at evoting@nsdl.co.in or call at : 022 - 4886 7000 and 022 - 2499 7000
Individual Shareholders holding securities in demat mode with CDSL	Members facing any technical issue in login can contact CDSL helpdesk by sending a request at helpdesk.evoting@cdslindia. com or contact at toll free no. 1800 22 55 33

#### Forgot Password:

#### Individual shareholders holding securities in physical form has forgotten the password:

If an Individual shareholder holding securities in physical form has forgotten the USER ID [Login ID] or Password or both then the shareholder can use the "Forgot Password" option available on the e-Voting website of Link Intime: https://instavote.linkintime. co.in

- Click on 'Login' under 'SHARE HOLDER' tab and further Click 'forgot password?'
- · Enter User ID, select Mode and Enter Image Verification code (CAPTCHA). Click on "SUBMIT".

In case shareholders is having valid email address, Password will be sent to his / her registered e-mail address. Shareholders can set the password of his/ her choice by providing the information about the particulars of the Security Question and Answer, PAN, DOB/DOI, Bank Account Number (last four digits) etc. as mentioned above. The password should contain a minimum of 8 characters, at least one special character (@!#\$&\*), at least one numeral. at least one alphabet and at least one capital letter.

User ID for Shareholders holding shares in Physical Form (i.e. Share Certificate): Your User ID is Event No + Folio Number registered with the Company

User ID for Shareholders holding shares in NSDL demat account is 8 Character DP ID followed by 8 Digit Client ID

User ID for Shareholders holding shares in CDSL demat account is 16 Digit Beneficiary ID.

#### Institutional shareholders ("Corporate Body/ Custodian/Mutual Fund") has forgotten the password:

If a Non-Individual Shareholders holding securities in demat mode has forgotten the USER ID [Login ID] or Password or both then the shareholder can use the "Forgot Password" option available on the e-Voting website of Link Intime: https://instavote. linkintime.co.in

- · Click on 'Login' under 'Corporate Body/ Custodian/Mutual Fund' tab and further Click 'forgot password?'
- Enter User ID, Organization ID and Enter Image Verification code (CAPTCHA). Click on "SUBMIT".

In case shareholders is having valid email address, Password will be sent to his / her registered e-mail address. Shareholders can set the password of his/ her choice by providing the information about the

# 21. Process and manner for attending the General Meeting through InstaMeet:

- · Select the "Company" and 'Event Date' and register with your following details: -
- A. Demat Account No. or Folio No: Enter your 16-digit Demat Account No. or Folio No
- Digit Client ID
- Company
- C. Mobile No.: Enter your mobile number.
- D. Email ID: Enter your email id, as recorded with your DP/Company.

# during the General Meeting through InstaMeet:

- 1. Shareholders who would like to speak during the meeting must register their request with the Shareholders are requested to speak only when company. moderator of the meeting/ management will announce the name and serial number for speaking.
- 2. Shareholders will get confirmation on first cum first basis depending upon the provision made by the Instructions for Shareholders/ Members to Vote during client. the General Meeting through InstaMeet:
- 3. Shareholders will receive "speaking serial number" Once the electronic voting is activated by the scrutinizer once they mark attendance for the meeting. during the meeting, shareholders/ members who have 4. Other shareholder may ask questions to the not exercised their vote through the remote e-voting
- panellist, via active chat-board during the meeting. can cast the vote as under:

- particulars of the Security Question and Answer, PAN. DOB/DOI. Bank Account Number (last four digits) etc. as mentioned above. The password should contain a minimum of 8 characters, at least one special character (@!#\$&\*), at least one numeral, at least one alphabet and at least one capital letter.
- Individual Shareholders holding securities in demat mode with NSDL/ CDSL has forgotten the password:
- Shareholders who are unable to retrieve User ID/ Password are advised to use Forget User ID and Forget Password option available at abovementioned depository/ depository participants website.
- It is strongly recommended not to share your password with any other person and take utmost care to keep your password confidential.
- For shareholders/ members holding shares in physical form, the details can be used only for voting on the resolutions contained in this Notice.
- · During the voting period, shareholders/ members can login any number of time till they have voted on the resolution(s) for a particular "Event".

1. Open the internet browser and launch the URL: https://instameet.linkintime.co.in & click on "Login".

• Shareholders/ members holding shares in CDSL demat account shall provide 16 Digit Beneficiary ID

Shareholders/ members holding shares in NSDL demat account shall provide 8 Character DP ID followed by 8

· Shareholders/ members holding shares in physical form shall provide Folio Number registered with the

B. PAN: Enter your 10-digit Permanent Account Number (PAN) (Members who have not updated their PAN with the Depository Participant (DP)/ Company shall use the sequence number provided to you, if applicable.

Click "Go to Meeting" (You are now registered for InstaMeet, and your attendance is marked for the meeting).

Instructions for Shareholders/ Members to Speak 5. Please remember speaking serial number and start your conversation with panellist by switching on video mode and audio of your device.

- 1. On the Shareholders VC page, click on the link for e-Voting "Cast your vote".
- 2. Enter your 16-digit Demat Account No. / Folio No. and OTP (received on the registered mobile number/ registered email Id) received during registration for InstaMEET and click on 'Submit'.
- 3. After successful login, you will see "Resolution Description" and against the same the option "Favour/ Against" for voting.
- 4. Cast your vote by selecting appropriate option i.e. "Favour/Against" as desired. Enter the number of shares (which represents no. of votes) as on the cutoff date under 'Favour/Against'.
- 5. After selecting the appropriate option i.e. Favour/ Against as desired and you have decided to vote, click on "Save". A confirmation box will be displayed. If you wish to confirm your vote, click on "Confirm", else to change your vote, click on "Back" and accordingly modify your vote.
- 6. Once you confirm your vote on the resolution, you will not be allowed to modify or change your vote subsequently.

Note: Shareholders/ Members, who will be present in the General Meeting through InstaMeet facility and have not casted their vote on the Resolutions through remote e-Voting and are otherwise not barred from doing so, shall be eligible to vote through e-Voting facility during the meeting. Shareholders/ Members who have voted through Remote e-Voting prior to the General Meeting will be eligible to attend/participate in the General Meeting through InstaMeet. However, they will not be eligible to vote again during the meeting.

Shareholders/ Members are encouraged to join the Meeting through Tablets/ Laptops connected through broadband for better experience.

Shareholders/ Members are required to use Internet with a good speed (preferably 2 MBPS download stream) to avoid any disturbance during the meeting.

Please note that Shareholders/ Members connecting from Mobile Devices or Tablets or through Laptops connecting via Mobile Hotspot may experience Audio/ Visual loss due to fluctuation in their network. It is therefore recommended to use stable Wi-FI or LAN connection to mitigate any kind of aforesaid glitches.

In case shareholders/ members have any queries regarding login/ e-voting, they may send an email to instameet@linkintime.co.in or contact on: - Tel: 022-49186175.

22. Members who like to express their views or ask questions during the AGM may register themselves

# **Registered Office:**

Plot No. 119. Sector-44. Gurugram – 122001, Haryana CIN: L51909HR2008PLC037998 Email ID: complianceofficer@pbfintech.in

Place: Gurugram Date: August 14, 2024 as speaker by sending their request from their registered email address mentioning their name, DP ID and client ID/ Folio no. No. of shares. PAN. mobile number at bhasker@policybazaar.com; cosec@ policybazaar.com on or before September 20, 2024 till 05.00 P.M. (IST). Those members, who have registered themselves as a speaker will only be allowed to express their views/ask questions during the AGM. The Company reserves the right to restrict the number of speakers as well as the speaking time depending upon the availability of time at the AGM.

## Instructions for Shareholders/Members to Speak during the AGM through InstaMeet:

- 1) Shareholders will get confirmation on first come first served basis.
- 2) Shareholders will receive "speaking serial number" once they mark attendance for the meeting
- 3) Other shareholders may ask questions to the panelist, via active chat-board during the meeting.
- 4) Please remember your speaking serial number and start your conversation with panelist by switching on video mode and audio of your device

Shareholders are requested to speak only when moderator of the meeting/ management will announce the name and serial number for speaking.

23. The recorded transcript of the AGM, will be hosted on the website of the Company as soon as possible.

#### 24. Declaration of voting results:

- i. The Scrutinizer will submit the results to the Chairman of the Company or any person authorized by him after completion of the scrutiny of the e-voting, and the results will be announced not later than within 2 working days from the conclusion of the AGM. Subject to receipt of requisite number of votes, the resolutions shall be deemed to be passed on the date of the AGM.
- ii. The voting results along with the Scrutiniser's Report will be displayed at the Registered Office of the Company, and uploaded on the Company's website at www.pbfintech.in, communicated to the Stock Exchanges viz. BSE Limited (www. bseindia.com) and National Stock Exchange of India Limited (www.nseindia.com) and additionally, be uploaded on the Company's website www.pbfintech.in and on the website of RTA at https://instavote.linkintime.co.in.

#### For and on behalf of the Board **PB** Fintech Limited

Sd/-Bhasker Joshi **Company Secretary** Mem. No.: F8032 Add.: Plot No. 119, Sector-44, Gurugram-122001, Haryana

# **EXPLANATORY STATEMENT**

(Pursuant to Section 102 of the Companies Act, 2013)

# ITEM NO. 3:

The Board of Directors ("Board"), on the recommendation of the Nomination and Remuneration Committee ("NRC"), approved the appointment of Mr. Dhruv Shringi (DIN: 00334986) as an Additional Director in the capacity of Non-Executive Independent Director w.e.f. August 06, 2024 to hold office till 3 months from the date of appointment or up to the date of ensuing Annual General Meeting, whichever is earlier.

Further, the Board, on the recommendation of NRC also approved and recommended the appointment of Mr. Dhruv Shringi (DIN: 00334986) as the Non-Executive Independent Director of the Company for a period of five years from August 06, 2024 till August 05, 2029 and remuneration of Rs. 32,00,000/- (Rupees Thirty Two Lakhs Only) per annum (including but not limited to remuneration to be paid in case of no profits/inadequate profits) payable to him for a period of 3 years from August 06, 2024 till August 05, 2027, subject to approval of the members, in compliance with provisions of Sections 197, 198 and other applicable provisions of the Act, read with Schedule V to the Act, the terms of remuneration specified above are now being placed before the Members for their approval. The requisite disclosure required under Clause (iv) of Section II of Schedule V of the Companies Act, 2013 is given under Annexure – II and III to the notice.

While considering his appointment, NRC evaluated the balance of skills, experience, knowledge and made its affirmative recommendations to the Board for his appointment as the Non-Executive Independent Director on the Board of the Company.

# **Brief Profile:**

Mr. Dhruv Shringi is the Whole-time Director and and he is independent of the management. Chief Executive Officer of Yatra Online Limited. He is a chartered accountant and has completed his course In view of the above, on the recommendation of the NRC, from the Institute of Chartered Accountants of India. the Board of Directors recommends Special Resolution Further, he also holds a master's degree in business as set out at Item No. 3 of the Notice, for approval of the administration from INSEAD. He was previously Members of the Company. Except, Mr. Shringi being the appointee and/or his relatives, none of the other associated with Fords Motor Company, Arthur Anderson & Co., Ebookers.Com Plc as well as with the Internet Directors / Key Managerial Personnel's of the Company and Mobile Association of India as its vice-chairman. and their relatives are, in any way, concerned or He is also currently serving as the co-chairman of the interested, financially or otherwise, in the Resolution. FICCI (Federation of Indian Chambers of Commerce ITEM NO. 4 to 8: and Industry) tourism committee. He was also listed amongst the top 40 CEO's in the country by Fortune.

In view of the increased participation of Independent Directors in the Board or Committee meetings and the Additional information pursuant to Regulation 36(3) of higher responsibilities entrusted on them and they are the Listing Regulations and the Secretarial Standard on also expected to bear in the interest of higher level of General Meetings issued by the Institute of Company excellence in corporate governance, it is accordingly Secretaries of India, as applicable, are annexed to considered appropriate that the remuneration payable the Notice as an Annexure II and III. The letter of to them should be commensurate with their roles. appointment of the Independent Director setting out responsibilities and duties. Our Non-Executive the terms and conditions of his appointment/ re-Independent Directors are highly experienced appointment is available for inspection electronically, professionals having specialized knowledge on basis the request being sent to the Company for corporate governance, insurance, technology, finance, inspection of documents.

The Company has received, inter alia, the following consent, declaration and confirmation with regard to the proposed appointment of above Director:

- (i) Consent to act as Director in Form DIR- 2 pursuant to Rule 8 of the Companies (Appointment & Qualification of Directors) Rules, 2014;
- (ii) Intimation in Form DIR-8 in terms of the Companies (Appointment & Qualification of Directors) Rules, 2014, to the effect that he is not disgualified under Section 164 of the Act;
- (iii)Declaration to the effect that he meets the criteria of independence as provided under the Act and the SEBI Listing Regulations;
- (iv)Declaration that he is not debarred from holding the office of Directors by virtue of any order of SEBI or Ministry of Corporate Affairs or any other such authority;
- (v) Confirmation that he is not aware of any circumstance or situation which exists or may be reasonably anticipated that could impair or impact his ability to discharge his duties as a Non-Executive Independent Director of the Company; and
- (vi)Confirmation that he has registered himself with the Independent Directors' databank in terms of the Companies (Appointment and Qualifications of Directors) Rules, 2014.

The Company has received a notice, in writing, from a Member, proposing the candidature of Mr. Dhruv Shringi as the Non-Executive Independent Director.

In the opinion of the Board, Mr. Dhruv Shringi is a person of integrity and fulfills the criteria for being appointed as an Independent Director in accordance with Section 149 of the Act, rules framed thereunder, and Regulation 16(1)(b) of the SEBI Listing Regulations

public policy, sustainability, marketing, financial and providing their valuable guidance to the Company. risk management and other relevant areas. Given the dynamic regulatory environment we operate in. we expect the supervisory scope of our independent directors to widen as we continue to scale our existing businesses, shaping and steering the long-term strategy while safeguarding the interest of various stakeholders.

Our Independent directors were paid INR 24,00,000 (Indian Rupees Twenty-Four Lakh only) per annum the remuneration from INR 24,00,000/- (Indian rupees and there has been no increase in their remuneration twenty four lakh only) per annum to the following during last three years. The Company believes that remuneration as mentioned below, effective from Non-Executive Independent Directors would need to April 01, 2024 till the completion of their term as Nonbe adequately remunerated for investing their time and Executive Independent Directors of the Company.

Accordingly, in terms of the provisions of Section 197 and other applicable provisions of the Act, Schedule V to the Act read with Rules thereunder, Regulation 17 and other applicable provisions of the SEBI Listing Regulations and subject to the approval of members of the Company, the board of directors at its meeting held on August 6, 2024 considered the proposal to revise

Sl. No	. Name of Director(s)	DIN Designation e		Proposed remuneration effective from April 01, 2024 (In Rs.)
1.	Mr. Kaushik Dutta	03328890	Non-Executive Independent Director	36,00,000
2.	Mr. Gopalan Srinivasan	01876234	Non-Executive Independent Director	36,00,000
3.	Mr. Nilesh Bhaskar Sathe	02372576	Non-Executive Independent Director	36,00,000
4.	Mrs. Veena Vikas Mankar	00004168	Non-Executive Independent Director	32,00,000
5.	Ms. Lilian Jessie Paul	02864506	Non-Executive Independent Director	32,00,000

The above remuneration proposed to be paid to each to hold a place of profit as a President of Policybazaar non-executive independent director will be in addition to the sitting fees of INR 1,00,000/- (Indian Rupees One Lakh Only) per meeting, to be paid for attending the Board meeting(s) or committee meeting(s), and reimbursement of expenses, if any, to attend and participate in such meeting(s).

In compliance with provisions of Sections 197, 198 and other applicable provisions of the Act, read with Schedule V to the Act, the terms of remuneration specified above are now being placed before the Members for their approval. The requisite disclosure required under Clause (iv) of Section II of Schedule V of the Companies Act, 2013 is given under Annexure II and III to the notice.

The Board of Directors accordingly recommends the Ordinary Resolution set out at Item No. 4. 5. 6. 7 and 8 of the Notice for the approval of the Members.

Except for the Non-Executive and Independent Directors and their relatives, none of the other directors. key managerial personnel and relatives of directors and/or key managerial personnel (as defined in the Companies Act, 2013) are concerned or interested in the proposed resolution.

### ITEM NO. 9:

The Companies Act, 2013 aims to ensure transparency in the transactions and dealings with related parties of the Company. The provisions of Section 188(1)(f) of the Companies Act, 2013 govern the related party's appointment to any office or place of profit in the company, its subsidiary company or associate company.

Mr. Sarbvir Singh, the Executive Director and Joint Group Chief Executive Officer of the Company continues

Insurance Brokers Private Limited ("Policybazaar"), a wholly owned subsidiary of the Company under Section 188(1)(f) and all other applicable provisions of the Companies Act, 2013 read with the Rules made thereunder (including any statutory modifications(s) or re-enactment thereof, for the time being in force), at an annual remuneration of INR 1,98,72,000/- (Indian Rupees One Crore Ninety Eight Lakh Seventy Two Thousand only) paid during the FY 2023-24 pursuant to the approval of the shareholders granted at the 15th Annual General Meeting held on 23<sup>rd</sup> September, 2023. The said annual remuneration was however subject to a ceiling of annual increments up to maximum of 12% on year to year basis.

In terms of Sections 188(1)(f) of the Companies Act, 2013 read with applicable rules and as per the recommendation and approval of Nomination and Remuneration Committee, Audit Committee and the Board, approval of shareholders is being sought for an increase in the annual remuneration of Mr. Sarbvir Singh to INR 2,26,34,208/- (Indian Rupees Two Crore Twenty Six Lakh Thirty Four Thousand Two Hundred and Eight only) i.e. an increase by an amount of Rs. 3,77,568/- to be payable during the financial year 2024-25 effective from April 01, 2024. Accordingly, the increase in remuneration is 1.90% p.a. over and above the already approved limit of remuneration of 12% p.a. by the shareholders in the 15<sup>th</sup> Annual General Meeting by way of an ordinary resolution.

Mr. Sarbvir Singh, is associated with the Company since June 05, 2020 and his present roles are crucial to provide impetus to the expanding business of the Company. He holds an integrated master's degree in Mathematics and computer applications from Indian Institute of Technology, Delhi and a post-graduate diploma in management from Indian Institute of Management, Ahmedabad, He has previously served as Managing Partner of WaterBridge Capital Management LLP and as Managing Director of Capital18, a part of the Network18 group. He has contributed to the overall

Post our IPO in 2021, the scale of our business has grown significantly. In FY24, consolidated revenue for the year was INR 3437.68 crore (up from INR 1,424.89 crore during the FY22). Alongside the revenue growth, we have also made significant progress on profitability, PAT has improved from a loss of ₹832.91 crore to a profit of ₹64.41 crore with the consolidated business turning EBITDA and PAT positive during FY24, which has resulted in maximisation of shareholders' wealth. One of the key drivers of this performance has been the relentless efforts put in by the employees, which has resulted in significant shareholder value creation over the previous years. We would like to keep the growth momentum going on by keeping the employee at senior and mid-level motivated and align them with the growth and objectives of the company.

growth of the Policybazaar group during his tenure. Accordingly, approval of the shareholders by way of resolution is sought under section 188 (1)(f) of the Companies Act, 2013. Considering his qualification, experience and present role, an approval for increase of his annual remuneration by 1.90% p.a. over and above the already approved limit of remuneration of 12% p.a., approval of the shareholders is sought under section 188 (1)(f) of the Companies Act, 2013. The revised remuneration to be payable to him during the FY 2024-25 effective from April 01, 2024 is as under: 1) Fixed Pay: Mr. Sarbvir Singh shall be eligible for

- annual fixed salary of Rs.1,69,75,656/- (Rupees One Crore Sixty Nine Lacs Seventy Five Thousand Six Hundred Fifty Six only) with the authority to the Nomination & Remuneration Committee/ Board of Policybazaar Insurance Limited ("Policybazaar")/ determine any merit based salary from time to time.
- 2) Variable Pay: In addition to the fixed salary, Mr. Sarbvir Singh would be entitled to Variable Pay of Rs. 56,58,552/- (Rupees Fifty Six Lacs Fifty Eight Thousand Five Hundred Fifty Two Only), as may be approved from time to time by the Nomination & Remuneration Committee/ Board of Policybazaar, based on the pre-defined performance criteria.
- 3) Perquisites: In addition to the fixed salary & variable pay, Mr. Sarbvir Singh has been granted and is entitled for employee stock options (ESOP's) as Committee from time to time.

per the ESOP Schemes of the Company and as Long-term / bullet vesting: All ESOPs granted under ESOP 2024 will start vesting after completion of four determined by the Nomination & Remuneration year from the grant date and the vesting can go up to eight years from the date of grant, as determined Provided the overall annual remuneration shall by the NRC. This ensures continuity and longevity of continue to be within the ceiling of 12% as approved by employment with a clear focus on long-term goals the shareholders in the 15<sup>th</sup> Annual General Meeting of aligned with long-term shareholder value creation. the Company.

The Nomination and Remuneration Committee at The Board recommends the resolution set out at Item its meeting held on August 14, 2024 formulated the No. 9 of the Notice for approval by the shareholders to detailed terms and conditions of the Scheme which be passed as an Ordinary Resolution in terms of the was duly approved by the Board of Directors at its requirements as per Section 188(1)(f) of the Companies meeting held on August 14, 2024 to or for the benefit of Act. 2013 and the rules made there under. such Employee as defined in the Scheme and explained in the explanatory statement, subject to approval of the None of the Directors / Key Managerial Personnel of Members of the Company.

the Company and their relatives except Mr. Sarbvir Singh and his relatives, are in any way, concerned or These objectives are intended to be achieved through interested, financially or otherwise, in the Ordinary the grant of Employee Stock Options ("Options") to Resolution set out at Item No. 9 of the Notice except to eligible employees of the Company, its Subsidiary the extent of shareholding in the Company, if any. Company and Associate Company.

All the documents referred to in the Explanatory Under the Scheme, the Company would grant up to Statement are available for inspection at the Registered 1,14,00,000 (One Crore Fourteen Lakhs) Options in one Office of the Company between 11.00 a.m. to 1.00 p.m. or more tranches to eligible employees, entitling the on all working days and any shareholder who wants to grantees to acquire up to 1,14,00,000 (One Crore Fourteen avail the same be provided with a soft copy. Lakhs) fully paid-up equity shares of 2/- (Rupee Two Only) each, representing 2.5% of the issued and paid-up share capital of the Company (as on August 14, 2024).

### ITEM NO. 10 AND 11:

# Background and rationale for non-cash based incentives:

ESOPs are a great way to attract, motivate and retain such talent and our employee compensation needs to be attractive vis-à-vis pay practices that are prevalent in our industry. With a view to drive long term objectives of the Company, to attract, motivate and retain employees by rewarding for their performance, ring fence and incentivize key talent to drive long term objectives of the Company, to ensure that the senior management employees compensation and benefits match the long gestation period and to drive ownership behavior and collaboration amongst employees, it is proposed to approve and adopt PB Fintech Limited Employees Stock Option Scheme - 2024 ("Scheme"). This Scheme is in addition to the existing Employees Stock Option Plan 2020 and Employees Stock Option Plan 2021.

The intent is to cover senior leaders and key talent who can make a significant difference to the Company's performance and align their rewards directly with the Company's performance. The value of the award can be realized only through superior business performance leading to superior share price performance over time.

By extending the benefits of the Scheme to eligible employees of Subsidiary companies and Associate companies, PB Fintech Limited aims to reinforce a sense of unity, shared purpose, and collaboration among all employees within the broader corporate family. This approach not only strengthens the overall talent pool within the organization but also ensures consistent standards of performance and incentivization throughout the Company, its Subsidiaries and Associate Companies. Moreover, it aligns with the strategic vision of promoting a unified corporate culture focused on long-term value creation and sustainable growth across all business entities under the PB Fintech Limited umbrella.

In terms of Regulation 6(1) of Securities and Exchange Board of India (Share Based Employee Benefits and Sweat Equity) Regulations, 2021 ("SEBI (SBEB & SE) Regulations") and Section 62 and other applicable provisions of the Companies Act, 2013, issue of Shares under an Employee Stock Options Scheme requires approval of the existing Members by way of Special Resolution. The Special Resolution set out in Item No. 10 is seeking your approval for the said purpose.

Further, as per Regulation 6(3)(c) of SEBI (SBEB & SE) Regulations, approval of the shareholders by way of a separate Special Resolution is also required for the Grant of Options to Employees of its Subsidiary Company and Associate Company, in India or outside India, of the Company. The Special Resolution set out in Item No. 11 is to seek your approval for the said purpose.

The salient features and other details of the Scheme as required pursuant to Regulation 6(2) of SEBI (SBEB &SE) Regulations are as under:

## 1. Brief Description of the Scheme:

The Scheme shall be called PB Fintech Limited Employees Stock Option Scheme - 2024 ("Scheme").

The Purpose of the Scheme includes the following:

- · To reward and incentives the Employees for their association and performance;
- To attract, motivate and retain the Employees to contribute to the growth and profitability of the Company;
- · Bringing sense of association with the Company and its growth.

# 2. The total number of Options to be offered and granted under the Scheme:

The maximum number of Options that may be granted in one or more tranches, pursuant to this Scheme shall not exceed 1,14,00,000 (One Crore Fourteen Lakhs) Options which shall be convertible into equal number of Shares not exceeding 1,14,00,000 (One Crore Fourteen Lakhs) Equity Shares having face value of Rs. 2/- each.

If any Option Granted under the Scheme lapses or is forfeited or surrendered under any provision of the Scheme, such Option shall be available for further Grant under the Scheme unless otherwise determined by the Committee.

Further, the maximum number of Options that can be granted and the Shares arise upon exercise of these Options shall stand adjusted in case of Corporate Action (as defined in the Scheme).

# Identification of classes of Employees entitled to participate in the Scheme:

# Employee" means

- a) An Employee as designated by the Company, who is exclusively working in India or outside India;
- b) A Director of the Company, whether a Whole Time Director or not, including a non-executive Director who is not a Promoter or member of the Promoter Group, but excluding an Independent Director:
- c) an Employee as defined in clause (a) or (b) of Subsidiary Company and Associate Company, in India or outside India of the Company

but does not include:

- An Employee who is a Promoter or a person belonging to the Promoter Group; or
- · A Director who either himself or through his Relative or through any Body Corporate directly or indirectly, holds more than ten percent of the outstanding equity Shares of the Company.

# 4. Requirement of Vesting and period of Vesting:

Vesting Period shall commence from the Grant Date, subject to a minimum of 4 (Four) years from the Grant Date and to a maximum of 8 (Eight) years from the Grant Date, at the discretion of and in the manner prescribed by the Nomination and Remuneration Committee ("Committee") and set out in the Grant Letter.

The Options granted under this Scheme are subject to the condition that the vesting as mentioned above shall happen only when the volume weighted average share price on the vesting date is 150% or higher of the volume weighted average share price preceding the grant date.

Volume weighted average share price will be based on the 90 days average share price immediately preceding the working day of the date of grant of Options, on the stock exchange, having the highest trading volume.

However, in case the average market price of the Equity Shares during 90 (ninety) days prior to the date of vesting of options is less than 150% of the Market Price as on the Grant Date as mentioned

in the Grant Letter, then the vesting of options 7. Exercise period and process of Exercise: shall be carried forward for a maximum period of 4 (four) years (8 years from Grant Date) after the completion of actual vesting period mentioned in the Grant Letter whenever the average market price during 90 days is more than 150% of Market Price as on Grant Date as mentioned in the Grant letter. Accordingly, the vesting of Options will be intimated by the Committee to the Grantee within 15 days of completion of such vesting of options.

Further, options granted under the scheme which remain unvested due to the non-achievement of average market price related vesting conditions as mentioned above and in the Grant Letter, will lapse from the hands of Grantee. In such a case the Company would not be liable to pay any compensation to the Grantee on account of his lapse of Options. The Options so lapsed will be added back to the pool of the Scheme and pursuant to this the Grantee shall cease to have all rights and obligations over such Options.

# Further, vesting of Options would be subject to following:

- a. continued / uninterrupted employment with the Company;
- b. the achievement of performance criteria or any additional relevant metric, as set out in the Grant Letter.
  - Organizational performance: Earnings per share (EPS) growth; Return on equity (RoE) / Return on capital employed (RoCE); Total shareholders return.
  - · Individual performance as determined by the Company's annual appraisal process.
  - · Aggregate of Actual Individual / department / function achievement of own target.
  - Any other criteria as decided by the Committee and mentioned in the Grant Letter

Provided further that in the event of death or permanent incapacity of a Grantee, the minimum vesting period of one year shall not be applicable and in such instances, the Options shall vest in terms of SBEB & SE Regulations, on the date of the death or permanent incapacity.

### 5. Maximum period within which the Options shall be vested:

Maximum period within which the Options shall be vested is 8 (Eight) years from the date of grant.

### 6. Exercise Price or Pricing Formula:

Under this Scheme, the Exercise Price per option shall be a price at 10% discount to the volume weighted average price of last 90 days immediately preceding working day of the date of grant of Options, on the stock exchange, having the highest trading volume.

After Vesting, Options can be exercised either wholly or partly, within a maximum exercise period of 2 (Two) Years from the date of respective vesting, after submitting the Exercise application along with payment of the Exercise Price, applicable taxes and other charges, if any.

Failure to comply within this time period, shall result in lapsing of Vested Options in the hands of Grantee and shall be added back to the pool and be available for fresh grants.

The mode and manner of the exercise shall be communicated to the Grantees individually.

# 8. Appraisal process for determining the eligibility of the Employees to the scheme:

The Committee may on the basis of all or any of the following criteria, decide on the Employees who are eligible for the Grant of Options under the Scheme, the number of Options to be Granted and the terms and conditions thereof.

- · Depending upon the role/ position of the employee and its criticality.
- Performance of Employee: Employee's performance during the financial year in the Company/Subsidiary(ies)/ Associate Company.
- Longevity of Service: It will be determined on the basis of tenure of employment of an Employee in the Company/Subsidiary(ies)/Associate Company.
- Performance of Company: Performance of the Company/Subsidiary(ies) as per the standards to be set by the Committee/ Board of Directors from time to time.
- Any other criteria as decided by the Committee in consultation with Board of Directors from time to time.

# 9. The Maximum number of Options to be granted per Employee and in aggregate:

The maximum number of Options that may be granted, in one or more tranches, pursuant to this Scheme shall not exceed 1,14,00,000 (One Crore Fourteen Lakhs) Options which shall be convertible into equal number of Equity Shares of the Company.

Subject to availability of Options in the pool under the Scheme, the maximum number of Options that can be granted to any eligible Employee during any one year shall not be equal to or exceed 1% of the issued capital (excluding outstanding warrants and conversions) of the Company at the time of Grant. The Committee may decide to Grant such number of Options equal to or exceeding 1% of the issued capital (excluding outstanding warrants and conversions) to any eligible Employee as the case may be, subject to the separate approval of the Shareholders in a general meeting.

# per Employee under the scheme:

The maximum quantum of benefits that will be provided to every eligible employee under the Scheme will be the difference between the market value of Company's share on the recognized stock exchanges as on the date of exercise of options and the exercise price paid by the employee.

## 11. Whether the Scheme(s) is to be implemented and administered directly by the Company or through a Trust:

The Scheme shall be implemented through direct route for extending the benefits to the eligible Employees by the way of fresh allotment and the Scheme shall be administered by the Nomination and Remuneration Committee of the Company.

12. Whether the Scheme involves new issue of shares by the company or secondary acquisition by the Trust or both:

The Scheme involves new issue of Equity Shares by the Company.

13. The amount of loan to be provided for implementation of the Scheme by the Company to the Trust, its tenure, utilization, repayment terms, etc.:

Not applicable, since the Scheme is proposed to be implemented by direct route.

14. The Maximum percentage of secondary acquisition (subject to limits specified under the regulations) that can be made by the Trust for the purposes of the Scheme:

Not applicable, since the Scheme is proposed to be implemented by direct route.

### 15. Disclosure and accounting policies:

The Company shall comply with the disclosures requirements and the accounting policies prescribed under Regulation 15 of the SEBI (SBEB & SE) Regulations or as may be prescribed by regulatory authorities from time to time.

## 16. The method which the Company shall use to value its Options:

The Company shall comply with the requirements of IND – AS 102 and shall use Fair value method and the fair value of Options would be calculated as per the prescribed method under the applicable regulations.

# **Registered Office:**

Plot No. 119, Sector-44, Gurugram - 122001, Haryana CIN: L51909HR2008PLC037998 Email ID: complianceofficer@pbfintech.in

Place: Gurugram Date: August 14, 2024

## 10. The Maximum quantum of benefits to be provided 17. Statement with regard to Disclosure in Director's Report:

As the company is adopting fair value method, presently there is no requirement for disclosure in director's report. However, if in future, the Company opts for expensing of share-based employee benefits using the intrinsic value, then the difference between the employee compensation cost so computed and the employee compensation cost that shall have been recognized if it had used the fair value, shall be disclosed in the Directors' report and the impact of this difference on profits and on earnings per share ("EPS") of the company shall also be disclosed in the Directors' report.

## 18. Period of lock-in:

The Shares allotted to the Grantees pursuant to Exercise of Options shall not be subject to any lockin period restriction except such restrictions as may apply under the applicable laws / regulatory authority from time to time.

## 19. Terms & conditions for buyback, if any, of specified securities:

The Committee has the powers to determine the procedure for buy-back of Options granted under the Scheme, if to be undertaken at any time by the Company, and the applicable terms and conditions, in accordance with the applicable laws, and the applicable terms and conditions.

The Board of Directors recommend the resolutions as set out in Item No. 10 and 11 for your approval as Special Resolutions.

PB Fintech Limited Employees Stock Option Scheme -2024 and other documents referred to in the aforesaid resolutions are available for inspection at the registered office of the Company.

The copies of the related documents will be open for inspection by the members of the Company at the registered office of the Company on all working days, during business hours up to the last date of remote e-voting.

None of the Directors, Manager, Key Managerial Personnel of the Company, and any relatives of such Director, Manager, Key Managerial Personnel are in anyway concerned or interested in the resolution except to the extent of Equity Shares held by them in the Company or the options may be granted under the Scheme.

#### For and on behalf of the Board **PB** Fintech Limited

Sd/-Bhasker Joshi **Company Secretary** Mem. No.: F8032 Add.: Plot No. 119, Sector-44, Gurugram-122001, Haryana

# Annexure-I

DETAILS OF DIRECTOR SEEKING APPOINTMENT AND RE-APPOINTMENT

Particulars	Det	ails
Name	Mr. Alok Bansal	Mr. Dhruv Shringi
Director Identification Number	01653526	00334986
Original date of appointment	June 04, 2008	August 06, 2024
Brief resume of the Director (Including age and qualifications)	Mr. Alok Bansal, aged about 48 years, is the Executive Vice Chairman and Whole Time Director of the Company. He is also the Co-Founder of PolicyBazaar. com. He was previously associated with Voltas Limited, General Electric, iGate Global Solutions Limited, Mahindra and Mahindra Limited and FE Global Technology Services Private Limited. He leads the inorganic growth and investment opportunities for the Company and the Group as a whole along with Investor Relations. He holds a bachelor's degree in technology from University of Kanpur and a post-graduate diploma in management from Indian Institute of Management, Calcutta.	the Whole-time Director and Chief Execut Officer of Yatra Online Limited. He w previously associated with Fords Mo Company, Arthur Anderson & Co., Ebooke Com Plc as well as with the Internet and Mo Association of India as its vice-chairman. is also currently serving as the Co-Chairm of the FICCI (Federation of Indian Chambers Commerce and Industry) tourism committ He was also listed amongst the top 40 CEO's the country by Fortune. He holds a master's degree in busin administration from INSEAD, France and a Chartered Accountant and has comple
Experience and nature of expertise in specific functional area	He is having rich experience in business development, new initiatives and financial planning.	<ol> <li>Large-scale global operations;</li> <li>Strategy and planning;</li> <li>Financial, Treasury management taxation expertise; and</li> <li>Governance, Compliance and Audit purview</li> </ol>
Shareholding in the Company, either directly or by way of beneficial ownership	75,38,078 equity shares	Nil
Terms and conditions of appointment/ re- appointment	In terms of Section 196 and Section 203 of the Companies Act, 2013 he is the Executive Vice Chairman and Whole Time Director of the Company.	In terms of Section 149 of the Compar
No. of meetings of the Board attended during the financial year 2023-24	6 (six)	Not applicable
Remuneration sought to be paid and remuneration last drawn	For FY 2023-24, Mr. Alok Bansal was paid remuneration of Rs. 1,47,88,002/- and Remuneration payable to him for FY 2024- 25 is within the limit of the shareholders' approval granted in the 15th annual general meeting of the Company by way of special resolution.	Not applicable

Particulars	Details				
	<ul> <li>Directorships:</li> <li>Listed: Nil</li> <li>Unlisted: <ol> <li>Policybazaar Insurance Brokers Private Limited</li> <li>Paisabazaar Marketing and Consulting Private Limited</li> <li>Icall Support Services Private Limited</li> <li>PB Marketing and Consulting Private Limited</li> <li>Accurex Marketing and Consulting Private Limited</li> <li>Docprime Technologies Private Limited</li> <li>FE Global Technology Services Private Limited</li> <li>FE Global Technology Services Private Limited</li> <li>Membership/ Chairmanship of committees of other companies:</li> <li>Policy bazaar Insurance Brokers Private Limited</li> <li>Audit Committee - Member</li> </ol> </li> <li>Listed Entities from which he has resigned in past three years: Nil</li> </ul>	Directorships: Listed: Yatra Online Limited Unlisted: Nil Membership/ Chairmanship of committees of other companies: Nil Listed Entities from which he has resigned in past three years: Nil			
Relationship with other Directors, Manager and other Key Managerial Personnel of the Company	Not related	Not related			

# Annexure II

is given:

I.	General information:							
(1)	Nature of Industry	Fintech Services						
(2)	Date or expected date of commencement of commercial production	Not Applicable						
(3)	In case of new companies, expected date of commencement of activities as per project approved by financial institutions appearing in the prospectus	Not Applicable						
(4)	Financial performance based on				(Amt	. in Crores)		
	given indicators	Sta	andalone					
		Particulars		FY2024	FY2023	FY2022		
		Total Revenue (including other inc	come)	362.40	328.89	217.43		
		Profit before tax		44.25	(74.15)	(300.25)		
		Profit after tax		36.19	(74.15)	(299.68)		
		EPS (Basic)		0.81	(1.67)	(7.32)		
		EPS (Diluted)		0.78	(1.67)	(7.32)		
					(Amt	. in Crores)		
		Consolidated						
		Particulars		FY2024	FY2023	FY2022		
		Total Revenue (including other income)		3,818.25	2,816.84	1,550.28		
		Profit before tax		77.11	(487.96)	(833.39)		
		Profit before tax			(401.50)			
		Profit after tax		64.41	(487.94)	(832.91)		
						(832.91) (20.34)		
		Profit after tax		64.41	(487.94)			
(5)	Foreign investments or collaborations, if any.	Profit after tax EPS (Basic)	y as on M	64.41 1.50 1.45	(487.94) (10.97) (10.97)	(20.34) (20.34)		
(5)		Profit after tax EPS (Basic) EPS (Diluted) Foreign Investments in the Company		64.41 1.50 1.45	(487.94) (10.97) (10.97) 24 includes	(20.34) (20.34)		
(5)		Profit after tax EPS (Basic) EPS (Diluted) Foreign Investments in the Company following:	Sl	64.41 1.50 1.45 Tarch 31, 202	(487.94) (10.97) (10.97) 24 includes Perc	(20.34) (20.34) the		
(5)		Profit after tax EPS (Basic) EPS (Diluted) Foreign Investments in the Company following: <b>Particulars</b>	<b>SI</b> 3,42	64.41 1.50 1.45 larch 31, 202	(487.94) (10.97) (10.97) 24 includes Perc	(20.34) (20.34) the centage		
(5)		Profit after tax EPS (Basic) EPS (Diluted) Foreign Investments in the Company following: Particulars Foreign Direct Investment	<b>SI</b> 3,42 18,67	64.41 1.50 1.45 March 31, 202 hares 2,10,754	(487.94) (10.97) (10.97) 24 includes Perc 7 4	(20.34) (20.34) the eentage 7.58		
(5)		Profit after tax EPS (Basic) EPS (Diluted) Foreign Investments in the Company following: Particulars Foreign Direct Investment Foreign Portfolio Investors	<b>SI</b> 3,42 18,67	64.41 1.50 1.45 (arch 31, 202 hares 2,10,754 7,28,800	(487.94) (10.97) (10.97) 24 includes Perc 4	(20.34) (20.34) the eentage 7.58 1.38		
(5)		Profit after tax EPS (Basic) EPS (Diluted) Foreign Investments in the Company following: Particulars Foreign Direct Investment Foreign Portfolio Investors Non-Resident Indians	<b>SI</b> 3,42 18,67 74,	64.41 1.50 1.45 Tarch 31, 202 hares 2,10,754 7,28,800 31,758	(487.94) (10.97) (10.97) 24 includes Perc 7 4 1 1	(20.34) (20.34) the eentage 7.58 1.38 1.65		
(5)		Profit after tax EPS (Basic) EPS (Diluted) Foreign Investments in the Company following: Particulars Foreign Direct Investment Foreign Portfolio Investors Non-Resident Indians Foreign Nationals	<b>Sl</b> 3,42 18,67 74, 44, subsidiar	64.41 1.50 1.45 (arch 31, 202 hares 2,10,754 7,28,800 31,758 16 60,091 y PB Fintec	(487.94) (10.97) (10.97) 24 includes Perc 4 4 1 1 0 0 0 0 0	(20.34) (20.34) the eentage 7.58 1.38 1.38 1.65 0.00 0.99 n Dubai,		
(5) II.		Profit after tax EPS (Basic) EPS (Diluted) Foreign Investments in the Company following: Particulars Foreign Direct Investment Foreign Portfolio Investors Non-Resident Indians Foreign Nationals Foreign Companies The Company has a wholly owned so UAE ("PB Dubai"). Investment made In Crores as on March 31, 2024.	<b>Sl</b> 3,42 18,67 74, 44, subsidiar	64.41 1.50 1.45 (arch 31, 202 hares 2,10,754 7,28,800 31,758 16 60,091 y PB Fintec	(487.94) (10.97) (10.97) 24 includes Perc 4 4 1 1 0 0 0 0 0	(20.34) (20.34) the eentage 7.58 1.38 1.38 1.65 0.00 0.99 n Dubai,		

# (1) Background details, qualifications, experience, recognition or awards

Mr. Dhruv Shringi, aged about 51 years, is the Whole-time Director and Chief Executive Officer of Yatra Online Limited. He was previously associated with Fords Motor Company, Arthur Anderson & Co., Ebookers.Com Plc as well as with the Internet and Mobile Association of India as its vice-chairman. He is also currently serving as the Co-Chairman of the FICCI (Federation of Indian Chambers of Commerce and Industry) tourism committee. He was also listed amongst the top 40 CEO's in the country by Fortune. He holds a master's degree in business administration from INSEAD, France

and is a Chartered Accountant and has completed his course from the Institute of Chartered Accountants of India.

## Disclosure pursuant to Clause (iv) of Section II of Schedule V of the Companies Act, 2013 the following statement

Mr. Kaushik Dutta is on the Board of the Company as an Independent Director since June 19, 2021. He is the founding co-director of Thought Arbitrage Research Institute (TARI) which is not-for-profit, privately funded organization that operates as an independent & non-partisan Indian think-tank on Corporate Governance, Sustainability, Economies and Public Policy.

He has retired in 2010 from Pricewaterhouse Coopers after spending over 22 years in the practice, out of which 17 years have been as a partner. He has been a member of the India Leadership Team of PricewaterhouseCoopers, national IFRS leader and Corporate Governance practice leader, deputy assurance leader amongst other national and global roles. He has earlier been a partner with the Global Capital Markets Group of Pwc International, NYC and oversaw risks in capital markets.

He has worked with the Indian Institute of Corporate Affairs of the Ministry of Corporate Affairs as an expert on corporate governance and with Serious Fraud Investigation Office (SFIO) as a senior expert. He has also been a member of the committee of SFIO on the report on Early Warning Signals for predicting Fraud in India

Further, he has authored the following books:

- · Corporate Governance- myth to reality (Lexis Nexis 2005);
- · India means Business- how the Elephant earned its stripes (Oxford University Press, 2012);
- Handbook for Independent directors- Upholding the moral compass (Lexis) Nexis, 2015) with EY and in 2 Edition (2016);
- Contributing Author of over 1000 pages of CR Datta on Companies Law (Lexis Nexis, 2018); and
- · Ministry of Corporate Affairs- Corporate Governance Change and Continuity (Oxford University Press) 2016

He has written more than 100 thought papers on corporate governance, sustainability, business and policy issues in newspapers, journals and business magazines.

He serves as director and committee Chairperson/ member in various listed and unlisted companies. He sits on the board/ management committees of not-for-profit organizations - HelpAge, PSI and DPS Society and is an audit committee member of Akshayapatra.

He is a fellow member of Institute of Chartered Accountants of India and Bachelor of Commerce from St. Xavier's College. He has been a visiting faculty in IIM Calcutta for over 10 years and other engagements of teaching governance, risk and compliance in institute like IIM Lucknow, IIM Bangalore, ICAI, IICA, Asian Institute of Technology, Thailand, NIFM etc.

Mr. Nilesh Bhaskar Sathe is on the Board of the Company as an Independent Director since June 19, 2021.

He served as a whole-time member of IRDAI from 2015 to 2019 during which period, he headed Life Insurance Department along with Legal, IT, HR and Admin for all the four years and also headed Non-Life (General Insurance), Intermediaries, Surveyors, Health, Finance and Accounts, Inspection and Enforcement for over a year, during the period when Member (General Insurance), Member (Finance) and Member (Distribution) were not there.

Before joining IRDAI, he was CEO and Director of LIC Nomura Mutual Fund Asset Management Company for a period of three years. Before that he headed the Northern Zone of LIC of India as Zonal Manager, New Delhi as in-charge of Marketing and Administration. He held various positions in LIC of India, such as Executive Director of a Marketing Channel, Chief (Pension & Group Schemes Dept.) and Sr. Divisional Manager of two prestigious Divisions of Mumbai.

He has worked with Bank of India and Canara Bank for over 5 years before joining LIC of India as a Direct Recruit Officer. He brings with him a rich experience of over 4 decades in the Banking, Insurance & Mutual Fund Industry.

During his tenure as Member in IRDAI, Mr. Nilesh Sathe was a member of Implementation Committee of International Association of Insurance Supervisors (IAIS) and represented India in Basel (Switzerland), Morocco, Budapest, Moscow, Singapore etc. He was also Member of Asian Insurance Forum and represented India at Manila, Bangkok, Taipei etc.

He has also served as an Advisor (Finance) in the National Highways Authority India and helped them to garner funds from FIIs, World Bank, ADB, pension funds and from DIIs

He has been awarded "Life time achievement award in Insurance sector" by Quest, Singapore.

During his college days, he was Executive Committee member of Akhil Bharatiya Vidyarthi Parishad, Nagpur. He was also elected as General Secretary of G S College Students' Union Nagpur during 1975-76.

His memoir named "Sathe Uttaranchi Kahani" was published last year by Rajhans Prakashan, Pune

Mrs. Veena Vikas Mankar is on the Board of the Company as an Independent Director since June 19, 2021. She has over four decades of experience in banking and financial services. Her expertise is in financial inclusion, including agriculture and rural economy, trade and structured products and finance for MSMEs. She started her career with ICICI Ltd. (the precursor to the Bank) and has worked with leading financial institutions including Emirates Bank - Dubai, West LB Group - Germany and FimBank - Malta.

She has been actively engaged in financial inclusion for over a decade and has been the founder of two entities under the Swadhaar brand. Swadhaar FinServe Pvt. Ltd. (now a subsidiary of RBL Bank and known as RBL FinServe Ltd.) and Swadhaar FinAccess (SFA). SFA is a non-profit organization that provides financial education and facilitates access to finance for low income households and those engaged in the rural and agriculture economy. It is one of the six NGOs empaneled by RBI for operating Financial Literacy Centres nation-wide.

In the past, she has served as an Independent Director for Liberty General Insurance Limited, Independent Non-executive Chairperson of IDFC First Bank Limited, as the Governing Board of Sa-Dhan and has been on the Boards of Factoring JVs in India, Egypt and Dubai. She holds a bachelor's degree in economics from the University of Delhi, a

post graduate diploma in business administration from the Indian Institute of Management, Ahmedabad and has completed the strategic leadership for microfinance course at Harvard Business School.

Mr. Gopalan Srinivasan is on the Board of the Company as an Independent Director since June 19, 2021. He holds a bachelor's degree in commerce from the University of Madras. He is a member of the Institute of Cost Accountants of India and a fellow of the Federation of Insurance Institutes. He has previously served as the Chairman and Managing Director of United India Insurance Company Limited and Chairman and Managing Director of the New India Assurance Company Limited.

Ms. Lilian Jessie Paul is on the Board of the Company as an Independent Director since June 19, 2021. She holds a bachelor's degree in engineering from Bharathidasan University and a post-graduate diploma in management from Indian Institute of Management, Calcutta. She is the founder and CEO of Paul Writer Strategic Services and is the author of a book titled 'No Money Marketing', published by Tata McGraw-Hill. She has previously been associated with Tata Elxsi (India) Limited, Ogilvy & Mather Limited, Infosys Limited, iGATE Global Solutions Limited and Wipro Limited.

(2) Past remuneration

#### Name of Directo

Mr. Dhruv Shrin

Mr. Kaushik Dut

Mr. Nilesh Bhasl

Mrs. Veena Vika

Mr. Gopalan Srin

Ms. Lilian Jessi

He is a rank holder with distinction in M.Com. from Nagpur University. He is also a Certified Associate of Indian Institute of Bankers.

or(s)	Particulars of Salary	Amount per annum (In Rs.)
ıgi	Not applicable	Not applicable
tta	Fixed fees	24,00,000
kar Sathe	Fixed fees	24,00,000
as Mankar	Fixed fees	24,00,000
nivasan	Fixed fees	24,00,000
ie Paul	Fixed fees	24,00,000

The remuneration drawn by Directors of the company during the past one year i.e. 2023-24 are as follows:

In addition to abovementioned fixed remuneration, Independent Directors were also paid sitting fees of INR 1,00,000/- (Indian rupees one lakh only) per meeting, for each attended meeting of the Board and committee(s).

# Notice

(4)	Job profile and his suitability	The Non-Executive Independent Directors are expected to perform their duties, both statutory and fiduciary, efficiently and diligently, to render unbiased views, opinions on issues raised by the Company, actively participate in the meetings and perform such other duties as prescribed under the Act and SEBI Listing Regulations. The Non-Executive Independent Directors of the Company are highly
		experienced professionals having specialized knowledge on finance, corporate governance and other relevant indicators that help in shaping and steering the long-term strategy of the Company while guarding the interest of various stakeholders.
(5)	Remuneration proposed	Each Non-Executive Independent Director is proposed to be paid remuneration as mentioned above in the resolution from item no. 3 to item no. 8 in the notice, in addition to:
		<ul> <li>a) Sitting fees of INR 1,00,000/- (Indian rupees one lakh only) per meeting, to be paid for attending the Board meeting(s) or committee meeting(s); and</li> </ul>
		b) Reimbursement of expenses incurred, if any, to attend and participate in the Board meeting(s) or committee meeting(s) or separate meeting(s) of independent directors, as permissible under the Act and/or SEBI Listing Regulations
(6)	Comparative remuneration profile with respect to industry, size of the company, profile of the position and person (in case of expatriates the relevant details would be with respect to the country of his origin)	The Company has carried out benchmarking exercise and the proposed remuneration is commensurate with size and complexity of business of the group, profile of directors, fiduciary responsibilities associated with their role, and remuneration drawn for similar positions in companies of similar size and scale.
(7)	Pecuniary relationship directly or indirectly with the company, or relationship with the managerial personnel or other director, if any	The Non-Executive Independent Directors do not have any pecuniary relationship directly or indirectly with the Company or with the managerial personnel of the Company, except to the extent of Remuneration, as applicable, and reimbursement of out of pocket expenses received by them for attending the meetings as per the provisions of the Act and the SEBI Listing Regulations.
III.	Other information:	
(1)	Reasons of loss or inadequate profits	In the financial year 2023-24, the Company has reported a consolidated profit after tax (PAT) of INR 64.41 Crores. However, as per Section 198 of the Act, the net profit computation for the purpose of remuneration requires certain adjustments relating to prior period losses. Post including the impact of these adjustments, the Company has inadequate profit during the financial year ended March 31, 2024.
(2)	Steps taken or proposed to be taken for improvement	The Company believes that it is well positioned to capture opportunities for growth and profitability, on the basis of its competitive strengths. The Company has taken various steps for increasing its profitability including cost rationalisation measures, focussed on liquidity management, operational efficiencies, process improvements, diversification and business optimization. The Company is confident that with improvement in these expenses and
		having multiple offerings for consumers will enable the company to earn the sufficient revenues to cover the operating expenses going forward in sometime.
(3)	Expected increase in productivity and profits in measurable terms	The Company has been able to focus very heavily on the optimization and cost reduction in the last year while maintaining the volumes of the business and the growth pattern, the Company expects to deliver more positive growth going forward.

# Annexure III

OBLIGATIONS AND DISCLOSURE REQUIREMENTS) REGULATIONS, 2015 AND SECRETARIAL STANDARDS ON GENERAL MEETING (SS-2) AS ON MARCH 31, 2024

Particulars	Mr. Alok Bansal	Mr. Dhruv Shringi	Mr. Kaushik Dutta	Mr. Nilesh Bhaskar Sathe	Mrs. Veena Vikas Mankar	Mr. Gopalan Srinivasan	Ms. Lilian Jessie Paul
DIN	01653526	00334986	03328890	02372576	00004168	01876234	02864506
Date of Birth (Age in Years)	29.12.1975 (48)	14/07/1973 (51)	01.05.1962 (62)	01.05.1957 (67)	24.01.1953 (71)	19.07.1958 (65)	02.05.1970 (53)
Original date of Appointment	04.06.2008	06.08.2024	19.06.2021	19.06.2021	19.06.2021	19.06.2021	19.06.2021
Qualification	Bachelor's degree in Technology from Shri Shahu Ji Maharaj University, Kanpur and PG Diploma in Management from IIM, Calcutta	in business administration from INSEAD, France and is a Chartered Accountant	Fellow Member of Institute of Chartered Accountants of India (ICAI)	Bachelor's degree in Commerce and Master's degree in from Nagpur University, certified associate with Indian Institute of Bankers	Bachelor's degree in Economics from Delhi University, PG Diploma in Management from IIM, Ahmedabad and strategic leadership for microfinance course from Harvard Business School	Bachelor's degree in Commerce from Delhi University, member of Institute of Cost Accountants of India	Bachelor's degree in Engineering from Bharathidasan University, PG Diploma in Management from IIM, Calcutta
Experience and expertise in specific functional areas	Business Development and Finance Planning		Finance & Accounts, Corporate Governance	Insurance Sector	Banking and Financial Service	Insurance Sector	Technology & Marketing
Terms & conditions of Appointment/ Reappointment	per the provisions	ation and Remunera of the Companies A as and Disclosure Re	ct, 2013 read wi	th the rules ma			
Details of remuneration to be paid	Remuneration payable to Mr. Alok Bansal for FY 24-25 is within the limit of the shareholders' Approval granted in the 15th annual General meeting of the Company by way of special resolution.	As set out in resolution no. 3	As set out in resolution no. 4	As set out in resolution no. 6	As set out in resolution no. 7	As set out in resolution no. 5	As set out in resolution no. 8
Details of last remuneration (In Rs.)	1,47,88,002	Not applicable	24,00,000	24,00,000	24,00,000	24,00,000	24,00,000
Other relevant disclosures	-	Mr. Dhruv Shringi has been appointed as an Independent Director of Paisabazaar Marketing and Consulting Private Limited, material subsidiary of the Company w.e.f. August 06, 2024 and is in receipt of remuneration of Rs. 4,00,000/- (Rupees Four Lakh Only) p.a. on pro- rated basis w.e.f. August 06, 2024, in addition to sitting fees of Rs. 50,000/- (Rupees Fifty Thousand Only) for attending each of Board and Committee(s) meetings	Consulting Private Limited, material subsidiary of the Company and is in receipt of sitting fees of Rs. 50,000/- (Rupees Fifty Thousand Only) for attending each of Board and Committee(s)	-	Mrs. Veena Vikas Mankar is also an Independent Director of Paisabazaar Marketing and Consulting Private Limited, material subsidiary of the Company and is in receipt of remuneration of Rs. 4,00,000/- (Rupees Four Lakh Only) p.a. in addition to sitting fees of Rs. 50,000/- (Rupees Fifty Thousand Only) for attending each of Board and Committee(s) meetings		Ms. Lilian Jessie Paul is also an Independent Director of Policybazaar Insurance Brokers Private Limited, material subsidiary of the Company and is in receipt of remuneration of Rs. 4,00,000/- (Rupees Four Lakh Only) p.a. in addition to sitting fees of Rs. 50,000/- (Rupees Fifty Thousand Only) for attending each of Board and Committee(s) meetings

# DETAILS OF DIRECTORS SEEKING APPOINTMENT AND REAPPOINTMENT AND FIXATION OF THIER REMUNERATION AT THE 16TH ANNUAL GENERAL MEETING PURSUANT TO 36(3) OF THE SEBI (LISTING

# Notice

articulars	Mr. Alok Bansal	Mr. Dhruv Shringi	Mr. Kaushik Dutta	Mr. Nilesh Bhaskar Sathe	Mrs. Veena Vikas Mankar	Mr. Gopalan Srinivasan	Ms. Lilian Jessie Paul
areholding PB Fintech nited lationship th other	75,38,078 equity shares Not Related	Nil Not Related	Nil Not Related	Nil Not Related	Nil Not Related	Nil Not Related	Nil Not Related
etors, agers & r KMP of Company ber of	6	Not applicable	6	6	5	6	6
rd meetings nded during year ne of the		1. Yatra Online	1. Newgen	-	1. RBL Bank	1. Medi Assist	
listed es ich orship bership & manship nmittees ird of ors held		Limited	Software Technologies Limited Audit Committee - Chairperson 2. Zomato Limited Audit Committee - Member		Limited Stakeholders Relationship Committee - Chairperson 2. Alicon Castalloy Limited Audit Committee - Chairperson	Healthcare Services Limited Audit Committee – Chairperson Stakeholders Relationship Committee – Chairperson	Grameen Limited Stakeholders Relationship Committee – Chairperson 2. Bajaj Consumer Care Limited Audit Committee - Member 3. Expleo Solutions Limited Audit Committee - Member Stakeholders Relationship Committee – Member
e of the l entity which irector ned from irectorship e past three		-	1. HCL Infosystems Limited 2. New Delhi Television Limited	-	-	1. GIC Housing Finance Limited	1. Royal Orchid Hotels Limited
of ships an ntities	1.Policybazaar Insurance Brokers Private Limited 2. Paisabazaar Marketing and		1. Resilient Innovations Private Limited 2. Zomato Hyperpure	1. Tata AIA Life Insurance Company Limited 2. Bajaj Allianz	2. Swadhaar Finaccess 3. Paisabazaar	1. Inexchange Private Limited 2. IASSIST Innovations Labs Private Limited	
	Consulting Private Limited 3. Icall Support Services Private Limited 4. PB Marketing and Consulting Private Limited 5. Accurex Marketing and Consulting Private Limited 6. Docprime Technologies Private Limited 7. Spoteezy Tech Private Limited 8. FE Global Technology Services Private Limited		Private Limited 3. Paisabazaar Marketing and Consulting Private Limited 4. Zinka Logistics Solutions Limited 5. Ather Energy Private Limited 6. Thought Arbitrage Research Institute 7. Hero Fincorp Limited 8. Centennial Development Advisory Services India Private Limited	General Insurance	Marketing and Consulting Private Limited 4. SPICE Money Limited 5. Artha-India Research Advisors Private Limited	<ol> <li>Valueattics Reinsurance Limited</li> <li>Navi General Insurance Limited</li> <li>Insuretech</li> </ol>	Limited

ŗi	Mr. Kaushik Dutta	Mr. Nilesh Bhaskar Sathe	Mrs. Veena Vikas Mankar	Mr. Gopalan Srinivasan	Ms. Lilian Jessie Paul
	1. Audit Committee - Chairperson	1.Nomination and Remuneration Committee - Member 2. Stakeholders Relationship Committee - Member	1. Nomination and Remuneration Committee - Chairperson	1. Audit Committee - Member 2. Corporate Social Responsibility Committee - Member 3. Risk Management Committee - Member	1. Stakeholders Relationship Committee – Member 2. Corporate Social Responsibility Committee – Member
	<ol> <li>Zomato Hyperpure Private Limited</li> <li>Audit Committee – Member</li> <li>Resilient Innovations Private Limited</li> <li>Audit Committee - Member</li> <li>Paisabazaar Marketing and Consulting Private Limited</li> <li>Audit Committee- Member</li> <li>Nomination and Remuneration Committee- Member</li> </ol>	1. Mahindra Manulife M.F. Trust i. Audit Committee - Member 2. Tata AIA Life Insurance Company Limited i. Policyholders Protection Committee - Chairperson ii. Profit Committee - Chairperson ii. Investment Committee - Chairman iv. Audit Committee - Member v. Risk Committee - Member v. Risk Committee - Member vi. BNRC Committee - Member	i. Nomination Remuneration and Compensation Committee - Member 2. Paisabazaar Marketing and Consulting Private Limited i. Audit Committee – Chairperson ii. Nomination and Remuneration	-	1. Policybazaar Insurance Brokers Private Limited i. Audit Committee - Member ii. Nomination and Remuneration Committee - Member Member

## For and on behalf of the Board PB Fintech Limited

Sd/-Bhasker Joshi Company Secretary Mem. No.: F8032 Add.: Plot No. 119, Sector-44, Gurugram-122001, Haryana

# **PB Fintech Limited**



ANNUAL REPORT 2023-24



paisabazaar

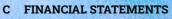
# Content

A CORPORATE OVERVIEW

- 1. About PB Fintech
- 2. Milestones 3. Financial Highlights
- 4. Message from Founders
- 5. Message from CEO Polic
- 6. Message from CEO Pais
- 7. Message from CFO
- 8. Policybazaar Platform
- 9. Paisabazaar Platform
- 10. New Initiatives
  - PB Partners
- PB for Business
- PB in UAE
- 11. Beyond numbers Peo
- 12. Giving back to the Com
- 13. Board of Directors
- 14. Corporate Information

# **B** STATUTORY REPORTS

- 15. Management Discussio
- 16. Directors' Report
- 17. Corporate Governance



18. Consolidated 19. Standalone


PB Fintech operates through its distinct brands Policybazaar & Paisabazaar, which are India's leading online marketplaces for insurance & credit solutions respectively. We're built on a simple yet powerful principle: people come first. Our 'Customer-first' approach drives business decisioning, while 'trust' and 'patience' guide our internal compass. This people-centric mindset has made us a leader in customer advocacy and a successful, employee-led organization.

We foster strong, collaborative relationships with our insurer and lending partners, leveraging technology & data to pioneer innovative products and processes. Our business model benefits from network effects, resulting from consumer demand, a deep understanding of risk, & exceptional service delivery. This synergy enables us to create a virtuous cycle of growth, where increased consumer engagement and insights drive further innovation, reinforcing our position as a leader in the industry.

w	
- I and a second	
	06
	08
	10
S	12
icybazaar	16
sabazaar	19
	22
	24
	68
	81
	81
	86
	89
ple & Culture	92
imunity	100
	102
	105

3	
- on & Analysis	108
	116
	168





Corporate Overview: Customer Champions; Driven by Employee Centricity

# **About PB Fintech**

With its flagship brands, Policybazaar and Paisabazaar, PB Fintech has revolutionized India's online landscape for insurance and credit products. Both the platforms are India's largest online marketplaces in their respective domains and are promoting financial inclusion by improving financial literacy, therefore contributing to the social welfare & economic growth of the nation.

With a primary aim to protect the Indian middle-class households against the financial impact of death, disease & damage, Policybazaar provides end-to-end insurance solutions while deepening the trust of the consumers in the insurance industry. While we focus on protection products, we are a one-stop solution for all insurance needs - we offer motor insurance, travel insurance, savings solutions and a host of other insurance products as well.

Insurance is a protection against negative events, thus is a high-engagement product. The complexity and nuances of the products along with the wide variety of choices available from 53 insurance providers, add to the need of support in the purchase decision as well as throughout the rest of the lifecycle of the product. We provide fair and commission-agnostic advisory along with post-purchase support. Insurance is a highly underpenetrated category and is pivoted on the consumers' trust on the insurance providers that their claim will be fulfilled when and if the need arises. It is a promise made by the insurance provider that a consumer pays for, in advance. Therefore, we provide physical assistance required at the time of claims - which is the moment of truth in insurance and ensure that our consumer doesn't have to go through the hassle of documentation / processes and is only concerned with the repair of the vehicle or treatment at the hospital, while we manage the necessary processes in the background. We have a dedicated nominee support program for beneficiaries of life insurance claims as well. Our strong support systems as well as grievance redressal mechanisms enable us to consistently maintain high customer satisfaction scores. We leverage over 15 years of vast data to add value to different parts of the insurance ecosystem - from collaborating with our partners to creating novel & customized products, innovating processes using technology, to providing claims support using a phygital approach.

In the last few years, we extended our reach from retail consumers to corporates & SMEs as well under the brand "PB for Business". We offer employee benefits products, property insurance, transit insurance, liability insurance and engineering insurance.

In PB Partners, we have a PaaS (Platform-as-a-Service) offering for insurance agents in the country. It is a B2A2C (Business-to-Agent-to-Customer) enablement platform for PoSP (Point of Sales Person). Furthering our approach of deepening our value propositions, we are now setting up our reinsurance brokerage arm to provide solutions which leverage the differential claims experience of the online business, thereby offering more efficient products to our consumers.

In 2014, we set up our credit aggregation platform, Paisabazaar which serves about 4.3 Cr consumers from over 820 cities & towns across India, representing over 15% of India's active credit score consumers. We provide credit solutions from over 65 partners to diverse consumer segments - SMEs, Super-Prime & Prime Salaried, Sub-Prime, and New-to-Credit – helping promote financial inclusivity.

The encouraging performance in terms of insurance premium and disbursal growth validates the trust reposed in the platforms. We realized the potential of these businesses in the UAE owing to the cultural and economic similarities with India, therefore, launched Policybazaar.ae and in the last few years, have successfully broadened our footprint there while attaining leadership.

We're a people-first organization, prioritizing customers and employees alike. Our 'Customer-first' approach guides business decisions, while 'trust' and 'patience' anchor our internal decision-making. By putting people at the forefront, we've become a champion for consumers and a successful, employee-driven organization.

We have an asset-light capital strategy as we do not underwrite any insurance or retain any credit risk on our books.

# ₹15,875 Cr

**₹14,808 Cr** 

Loan Disbursal

**Insurance Premium** 

**4.3 Cr Credit Score Consumers** 



# **Milestones**

Fintech

# Launched credit aggregation platform

paisabazaar.com

2013-2018

- Initiated end-to-end consumer journeys using deep-linked integrations with partners
- Tele-assistance for sales and service
- Offered industry-first self video inspection on mobile
- Reached \$1 billion valuation with series F investment

# 2018-2024

- · Transformed from a Web Aggregator to an Insurance Broker to a **Composite Broker**
- Public listing on NSE and BSE
- Expanded operations to Delhi, Mumbai, Pune, Bengaluru, Hyderabad, Chennai, Kolkata, Bhubaneshwar & Kochi
- Built risk framework for price simulation & fraud detection
- Deepened servicing with claims support
- Expanded physical presence in 180+ cities through in-person
- Turned PAT positive
- Expanded to UAE, Launched policybazaar.ae
- Launched agent platform pbpartners.com, Leadership position within 6 months
- Launched PB for Business, **Insurance for Corporates and SMEs**

# 2008-2013

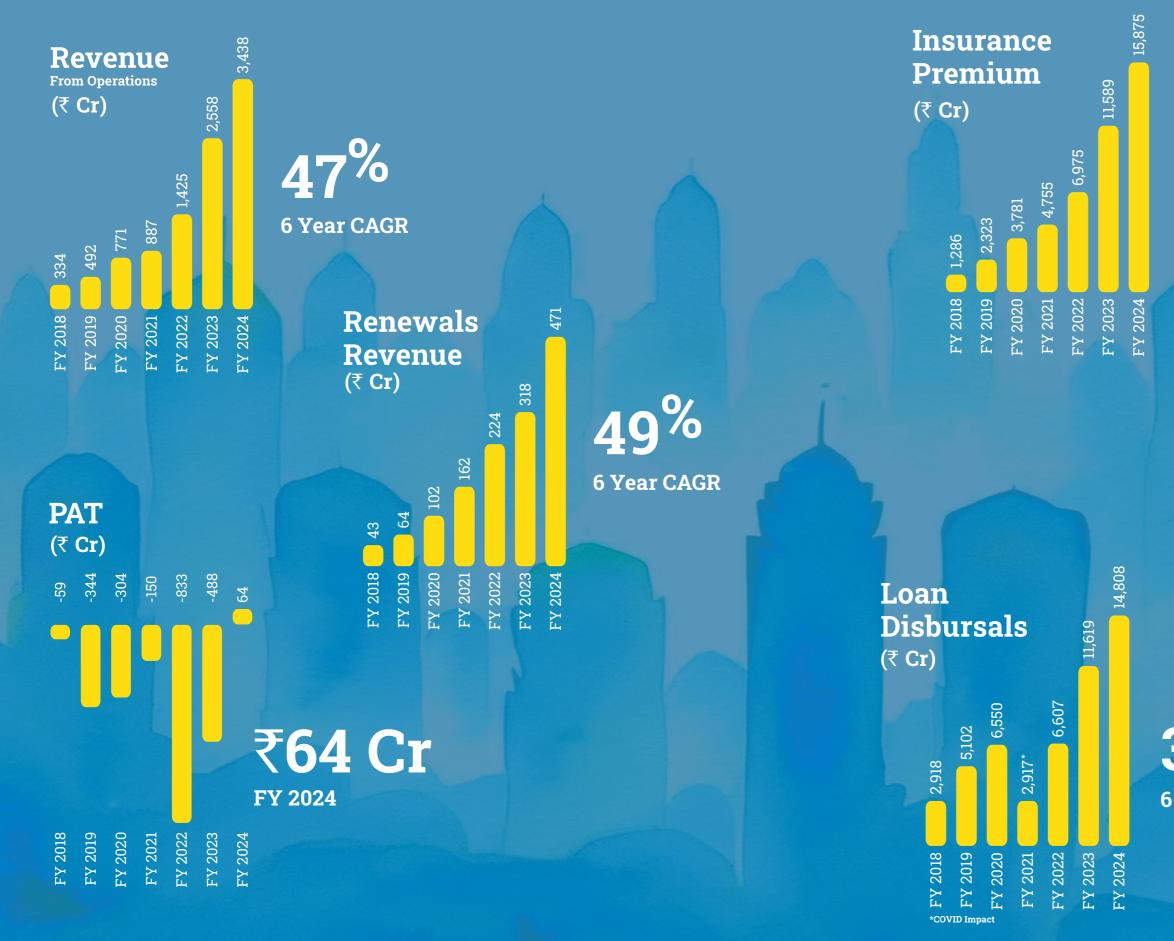
- Started insurance aggregation platform policybazaar.com
- Seed investment from Info Edge of ₹20 Cr
- First platform to focus on life & health insurance
- Policybazaar's first TV brand campaign-'Ullu Mat Bano'
- Insurance web aggregator license from IRDAI

- app

# CORPORATE OVERVIEW

appointments offering sales, service and claims support in 12 languages

# **Financial Highlights**



CORPORATE OVERVIEW



# **ZERO DEBT\***

(in times) \*Debt-free company since Day 1



"We always look at all the decisions from the customer lens while being fair to our partners.

'Customer' is the reason for our existence, and we continuously strive to bring the best product, experience and service to them."



# Message from Founders

# Dear Shareholders,

We started this company in 2008 with a simple goal. Individuals were buying Insurance products for mainly two reasons - Asset protection (mostly mandatory products like Motor Insurance) and Investment planning including tax incentives. Like a lot of you, we come from middle class services family background and were surprised by the lack of awareness around using Insurance as a hedge against potential negative life events. Since inception, the purpose of the company has been to create a protection net against the financial risk which comes from Death, Disease & Damage for the Middle Class India. We see Indian demographics in 3 distinct categories; 1. Top 3-5% who have the assets to take care of exigencies,

- 2. Bottom 70-75% who, unfortunately, cannot afford to buy this peace
- of mind and rely on Government support, and
- 3. Middle 20-25% who are aspirational and can plan to protect themselves. These 350-400m people look to us to give them the best possible options for protection and credit, and we expect this group to double in next 8-10 years.

The company continues to perform well. We look at our financial performance from three perspectives - Scale, Growth and Profitability. Scale is imperative for us to make a larger impact and to work ever more closely with our partners. Growth is the outcome of doing right by the customer and the single most important metric internally for us. Both scale and growth must be delivered with ever improving unit economics and efficiencies, which result into a profitable and sustainable business. We grew by more than 34% in terms of overall revenues while turning PAT positive for the whole year. To put this in perspective, we are 2.4 times in revenue since FY22 which was the year of listing.

As shareholders, it is important for you to understand the ethos of decision making for us. The first one is totally non-negotiable and relates to all our actions as a company. We always look at all the decisions from the customer lens while being fair to our partners. "Customer" is the reason for our existence, and we continuously

strive to bring the best product, experience and service to them. The second one is how we look at the timeline of our decisions. While the business teams optimize multiple short-term metrics and behave in a more tactical manner, we look at strategic decision making from a medium to long-term perspective. This is important to give the right direction to the team and to align resources. Lastly, since inception, we have a bias towards a culture which encourages building capabilities in-house against investing or buying. We believe this leads to long term strengths and gives us more flexibility, which was amply demonstrated during COVID.

As founders, one of the key areas of involvement for us has been Team Building & Culture. We firmly believe that Human Resources is not a department but a shared responsibility. We feel truly blessed to have a team which does not consider that they are here to deliver a job in a company, rather there is a shared feeling of ownership & belongingness. We have tried to keep the People philosophy simple and it can be defined as 'being fair' & 'kind'. This has worked for us, and we continue to have remarkably low management attrition.

It is important for us to also lay out our current thinking on longterm strategy. Strategy is both about taking decisions which align to the vision of the company as much as knowing what not to do. We work very closely with our partners to give the best possible solutions and service to our customers, and there is always more that can be done. One of the challenges for the Insurance industry has been unreliable disclosures at the time of policy inception, which results into tighter claims process. This also leads to Insurance products which, unfortunately, assume average risk. Average is a terrible metric, especially in a risk category. We already work with partners to look at digitally acquired risk, and how can we look at smaller & smaller customer segments to provide the right product. Similarly, the claims experience is as much about the Insurer side processes as it is about the actual experience in the garage or hospital. There are lots of opportunities to improve the customer experience here and we are committed to work deeply on solving this. We may also look at adjacencies as we look to solve for more customer needs.

The last 16 years have been a great learning experience. We understand the responsibility that we carry, and the impact that we can continue to have on the lives of millions of people. Next phase of the company seems even more exciting as we go forrward to create a model which is unique in the World and made proudly in India.

With warm regards, Yashish & Alok

"One of the key areas of involvement for us has been Team Building & Culture.

We firmly believe that Human Resources is not a department but a shared responsibility. We feel truly blessed to have a team which does not consider that they are here to deliver a job in a company, rather there is a shared feeling of ownership & belongingness."



"At Policybazaar, we remain committed to playing our part in shaping this better future by ensuring 'Har Family Hogi Insured' against the 3 D's - death, disease & damage.

The clarion call given by Chairman IRDAI to drive 'Insurance for all by 2047' remains our North Star and we continue to work towards that."



# **Message from CEO Policybazaar**

# Dear Shareholders,

India continues to be one of the fastest growing major economies in the world against the backdrop of heightened global disruptions caused by geopolitical conflicts and climate change. Our nation's growth is being powered by millions of Indians who are working hard to build a Viksit Bharat and to ensure a better future for their families. At Policybazaar, we remain committed to playing our part in shaping this better future by ensuring 'Har Family Hogi Insured' against the 3 D's - death, disease, and damage. The clarion call given by Chairman IRDAI to drive 'Insurance for all by 2047' remains our North Star and we continue to work towards that.

Driving insurance penetration is a daunting challenge and the protection gap remains above 80% in life and health insurance. Consumers do not like to reflect on future negative events, are put off by the complexity of insurance and tend to be skeptical of paying for a promise that they hope is never needed to be fulfilled. At Policybazaar, we have been working hard for the last 16 years to educate customers, assist them in the buying journey and be there at the ultimate moment of truth, when they need to take a claim. Over the last 5 years, your company has helped protect about 15 Lac households through life insurance and 35 Lac lives through health insurance.

I am pleased to report that during the year, our premiums grew by 37% to ₹15,875 Cr from ₹11,589 Cr while our Core Adjusted EBIDTA increased by 125% over the last year to ₹265 Cr. It is heartening to note that our new business initiatives, PB Partners and Policybazaar for Business are exhibiting strong momentum with vastly improved underlying economics. Our robust financial and operational performance was complemented with a Customer Satisfaction Score (CSAT) of 89% for FY24 and the numerous customer appreciations attested to the quality of customer experience that we were able to provide.

During the year, we made significant progress across all our strategic priorities. Let me give you a short overview of the progress that was made against each.

# Insuring Bharat by Adopting a Phygital and Local Approach

To serve our customers across the country, your company has adopted a phygital approach that complements our state-of-the-art digital platform with physical presence across 180+ cities and towns. Our call centers now serve customers in 12 languages. During the last financial year, our regional centers showed remarkable improvement with their productivity surpassing national averages. It is heartening to report that more than two-thirds of our business now comes from Tier-2 and Tier-3 cities, which underscores our commitment to serving Bharat.

# **Build Trust by Delivering Best-in-Class Claims** Experience

At Policybazaar, we believe that the moment of truth for an insurance customer is the claims experience. We promise our customers that once they pay their premium, they can be rest assured that Team Policybazaar will be there to assist them if they need to take a claim. Our customers can reach out to us through our 24x7 online call centres for claims assistance. The online team is supported by our onground team of Claims Support Specialists across 117 cities to ensure that our promise is fulfilled in letter and spirit. The innumerable testimonials and heart-warming stories shared by our customers are testament to the team's unwavering commitment to our promise and propel us to work harder to reinforce their trust.

# Focus on Data and Technology as Growth Drivers

As a technology-led organization, we invest continuously in augmenting our technology infrastructure and deploying emerging technologies to strengthen our risk management architecture, increase operational efficiencies and provide superior experiences to our customers. We employ generative AI models to garner deep behavioural insights about our customers to serve them better and leverage Machine Learning, NLP and face/voice/biometrics to prevent and detect fraud to ensure high-quality business for our partners.

# **High Quality Business for Our Partners**

Policybazaar's 'pull based' model of selling insurance and our world-class risk management framework backed by data and technology ensures better quality of business for our 53 insurance partners with lower loss rates and higher persistency/renewal rates. Over the years, we have empirically established that consumers who conduct their own research and buy, have higher disclosure levels leading to them getting a better level of service and in many cases, higher claims paid ratios from insurers.

We also pride ourselves in collaborating with our insurance partners in driving innovation in the industry. We work closely with them to spot new opportunities, unserved market segments and unmet customer needs. Over the last year, we have helped our insurance partners design and launch several industry-first products like term insurance for selfemployed customers, modular health insurance products for customers which allow them to choose features that they need most, very low cost ULIP plans and usage-based motor insurance.

# New Initiatives Continue to Strengthen **Leadership Positions**

Our new initiatives, PB Partners and PB for Business have strengthened their position and economics. PB Partners has further extended its leadership position with an unmatched portfolio across motor, life and health insurance. We have presence in 18k pincodes and our fast evolving technology platform allows our agent partners to further boost their incomes by selling greater number of products. PB for Business continues to scale rapidly and has served more than 57k corporates and SMEs across the country.

#### Nurture and Empower High-performance Teams

We continued to invest heavily in the training and development of our people. We have a strong preference of promoting from within leading to ever increasing roles and responsibilities for our talent. Leaders have the independence and freedom to execute leading to very high levels of ownership.

We are blessed to have an outstanding team and a clear purpose in ensuring protection for the middle class. There is a need for both more households to be protected and for each household to have adequate amount of protection. This is a multi-decade opportunity and we have just got started on this very important journey. Our market position is strong and we are fully committed to realizing the potential of Insurance in India.

I would like to take this opportunity to extend my sincere gratitude to our customers and insurance partners for continuing to place their trust in us. I also wish to place on record our heartfelt appreciation for our regulator, IRDAI, for their continued guidance and support and their enabling policies that are catalyzing innovation in the insurance ecosystem. A special word of thanks to the Policybazaar team whose unflinching dedication and boundless energy ensures that we march ahead to fulfill our mission.

And finally to our shareholders, I want to express my gratitude for your trust and support over the years. At Policybazaar, we are committed to scaling our franchise in a sustainable and profitable manner. We look forward to your continued patronage and support on our journey of 'Har Family Hogi Insured'.

Warm regards, Sarbvir

# Message from CEO Paisabazaar

# **Driving Innovation & Inclusion in a fast-evolving** consumer credit market

#### Dear Shareholders,

Over the last 10-15 years. India has emerged as a shining example of a fast-emerging market that is setting global benchmarks. It is truly remarkable to think about the rapid strides we have made in building a world-beating digital infrastructure that has come up in parallel with the rise of the new-age Indian consumer. India's ascend as one of the fastest growing consumer markets marks the beginning of a glorious new era, particularly for the financial services industry. Within financial services, the lending industry has been evolving steadily.

# Today, India is already a large consumer credit market:

- 1. With 8.5 Lac Cr of unsecured loans and 19 Lac Cr of secured loans disbursed on annualised basis...
- 2. And growing healthily at a CAGR of around 13% for the last few years...
- 3. But it continues to be under-penetrated; only ~7% of the population has a credit card; our household debt to nominal GDP ratio is only around 15%...
- 4. On the other hand, digitisation is taking place at a rapid pace, led by world-class digital public assets (Aadhaar, UPI, AA, C-KYC etc.)

Following the pandemic, we saw rapid growth of retail credit, especially unsecured credit, led by newer categories like BNPL and small-ticket loans, as well as influx of new capital. The supernormal growth. however, led to RBI intervention, as it saw potential risks and had to streamline norms. The regulator prudently advised and encouraged the industry to moderate this growth, and since then, its measures around increase in risk weight along with guidance around co-brand regulations and V-KYC have led to policy and process changes. These steps could have also been driven by concerns around challenges in growth of liabilities within the banking ecosystem.

As a result, growth in retail lending, especially in unsecured credit, has moderated in the last few quarters and is expected to stay muted to low in H1, FY 2025.

However, we expect the growth momentum to resume in the second half of the year, driven by a fast-growing GDP, strong macro factors, an underpenetrated market and overall, a conducive environment for long-term growth.

With the real GDP growth expected to be over 7% and nominal GDP growth rate more than 10%, liabilities is expected to grow for the banking sector at 12%-15% and the credit business should grow at 14-17%.

# CORPORATE OVERVIEW

Typically over the long-term, the lending industry, especially the private players, aim to grow unsecured loans (that have a higher margin) at a faster pace than overall credit growth.

Moreover, long-term growth drivers like India's rich data ecosystem and digital public goods are steadily leading to a paradigm shift. Emergence of sustainable and cost-efficient underwriting models, along with strong digital capabilities, should help meet the needs of traditionally underserved segments like SMEs leading to inclusive growth.

All this makes the next few years exciting for retail credit, particularly for digital platforms like ours.

Building a trusted consumer brand that enables 'Credit for All'

Paisabazaar, in this rapidly-evolving ecosystem, would continue to play its part of providing consumers across segments wide choice, neutral comparison, independent and right advice and a seamless consumer experience involving relevant, personalized and integrated credit solutions.

As a marketplace, our core proposition is to offer complete transparency, without any manufacturer bias, and always doing what is right for the consumer. This is why consumers trust and choose us. Over the years, we have strongly invested in the Paisabazaar Brand, through our campaigns on TV and various digital platforms along with our content initiatives, to build consumer awareness and enable responsible, informed decisions.

Everything we do would continue to be centred around our core of customer-centricity, as we keep building an innovative consumer credit platform – for segments across the spectrum.

Towards this, some of our key focus areas would continue to be:

Driving long-term growth through scale & innovation

One of our biggest strengths as a consumer credit platform is the scale we have achieved. Today, around 8% of enquiries in India take place on Paisabazaar, with enquiries from 1,000 cities and towns taking place each month on the platform.

This consumer scale is where we derive our strength from, enabling us to go deep, innovate, build solutions and grow strongly.

"Paisabazaar, in the rapidly-evolving ecosystem, continues to play its part of providing consumers across segments: wide choice, neutral comparison, independent & right advice, and a seamless consumer experience through integrated credit solutions."



The backbone of Paisabazaar's growth over the years has been the scale of our unsecured business viz. Personal Loans, Credit Cards and SME unsecured loans. The depth and width of our partnerships built over the years, have enabled us to meet varied needs of diverse consumer segments, at scale.

While unsecured credit remains the key pillar of growth, we also recognise an opportunity to go deeper and bigger in secured loans, especially home loans. Since home loans as a category is largely offline and last-mile-driven, we would focus on building our distribution and fulfilment capabilities. We would look to set up our presence where the consumer is physically present, to provide last mile assistance in what is traditionally a long and complex process.

As we scale, our secured credit business is expected grow at a faster pace. Our aim is to take our secured disbursals to 50% of our total disbursals (currently at ~13%) in the next few years. Scaling our secured business would also help building a more diverse and robust business that can smoothly glide through a changing external environment and credit cycles.

Strengthening Credit Score product and building more engagement layers

At Paisabazaar, we are very proud of our credit awareness program which has impacted 4.34 Cr consumers from over 820 cities and towns. Our aim is to reach ~90 million consumers by FY 2029.

One of the central areas of focus of our credit awareness program is to help all consumers manage their scores better and improve their credit health. We are continuously innovating in our Credit Improvement program, designed to help consumers with damaged credit, climb up the credit ladder. We are working on making our Credit Health Report which deep-dives into a consumer's credit health and offers personalised insights - to make it more intelligent and interactive. Our program is focussing not only on service but also on solutions to help consumers improve their financial standing.

We are also building a 'Score Simulator' that would offer consumers clear insights on how key credit decisions can have an impact their credit score, to enable responsible behaviour. We also would soon provide consumers on our platform with vital insights into their overall financial wellness, through a consent-based Personal Financial Management tool that would be built on the AA layer.

Co-created & digitisation capabilities to drive superlative experience

Since the pandemic, we have strongly focussed on providing a seamless experience to consumers through end-to-end digital solutions and building exclusive products with our partners to add to our co-created pipeline.

Our co-created products have been designed to meet consumer need gaps, whether innovation gaps, supply gaps or process gaps, through first-in-market digital products that offer a superlative consumer experience. Our co-created products not only add

long-term value to our business by creating trail revenue streams, but also helps build a more inclusive ecosystem.

Currently, over 16% of our revenue is being driven by co-created-led trail revenue. We believe, in the next few years, our co-created products would drive over a third of our business volumes, as they would be superior and digital-only products with best-inindustry consumer experience.

Along with building our digital capabilities, we would also aim to leverage the AA framework and build strong data intelligence over it, to sharpen our product offerings, serve needs of varied segments and provide a delightful experience.

#### Collaborating with the ecosystem to build a platform of fraud avoidance

Increasing tech-based frauds and malpractices in the industry have necessitated robust measures to safeguard consumer interests and uphold industry standards. Ensuring the security and integrity of the lending process today is crucial to build a more responsible lending environment.

A key focus area going forward would also be to collaborate with various industry players to build a more secure and responsible lending ecosystem. We would be closely working with our partners and the industry, to detect and prevent frauds, through our home-grown AI and ML based fraud detection models.

## Thank you for the last 10...

Before concluding, I would like to mention that Paisabazaar turned 10-years-old in February, 2024. 10 years is a significant milestone for any business and we, at Paisabazaar, are very proud of the organisation we have been built together - not just because of our scale or market leadership - but more because of the genuine difference we have been able to make to the lives of millions of consumers.

Our 10th year in business was coincidentally also our first when we were profitable (on adjusted EBITDA basis) for the entire financial year. As we scale across categories, our focus would always remain on building a consumer-focussed business, with sustainable and healthy margins.

A big thank you to all our consumers along with our partners for their support, and all my colleagues for their commitment in this journey. I would also like to thank all of our shareholders for your continued trust and goodwill for Paisabazaar, and the entire PB Fintech Group.

Warm Regards, Naveen Kukreja

# **Message from CFO**

## Dear Shareholders,

Your company has turned a corner. We have not only delivered a full year of positive Profit after tax but also added approximately ₹263 Cr to our fund balance, demonstrating strength of the operating cash flows. Though it is a moment in our corporate history, what is more encouraging is, our ability to pivot quickly in tandem with evolving customers' needs, integration of technology, and evolution of regulatory framework. Navigation in the dynamic environment requires a strong culture of customer-centricity and collaboration.

Our platforms prioritize empowerment of our customers through transparency and ease of use, while it enables them to make informed decisions when selecting insurance or credit products. 80%+ of Motor and travel insurance transactions are unassisted and 75%+ cards are issued through end-toend digital process which demonstrates simplification of complex sales processes. We have expanded our regional reach to 180+ cities and 12 languages which also supports our endeavor to provide enhanced customer services and claim support. We experience economies of trust which begin with customers entrusting our advice, delivered through our people and platform. A higher level of intent combined with better disclosure and innovative technology helps our partners to write healthy business, leading to a win-win for all. A higher CSAT of 89% is also supported by healthy renewal rates across categories. Initiatives like on-field support in 117 cities and "Claim Samadhan Divas" emphasize our commitment to uphold the trust at the time of moment of truth i.e instances of claims.

Echoes of Trust can also be felt through our 18.5k people and 1.9 Lac partners spread across the country who go by motto, "Team before self". It's hearting to see a stable team, with about 130 people having dedicated approximately 10 years to the company. Your Company promotes an "intrapreneurial culture" that values autonomy, openness, and fairness which not only helps in the accelerated scale-up of our new initiatives but also encourages a rapid adoption of best practices across the organization.

As we look forward, the business environment looks challenging yet exciting. Despite unstable geo-politics and elections in large economies, India seems to be progressing driven by strong domestic demand and liquidity. Indian consumers continue to remain underserved for their Insurance and Credit needs, which offers ample expansion of the market and related ecosystem. Various policy and regulatory

initiatives are also promoting a healthy broadening and deepening of financial services in the country. Further, rapid progress of computing capability and AI/ML models helps in granular risk assessment for finer underwriting which ultimately leads to lower cost of production. Our focus remains on empowering customers and helping our partners to manufacture innovative, efficient solutions for all market segments.

Our quest, as responsible corporate citizens, continues to make an impact on Industry that we operate in. As we continue to widen the spectrum of customercentric solutions and services, we are thankful for the support and encouragement of our stakeholders, customers and partners.

Regards, Mandeep Mehta



"We have not only delivered a full year of positive Profit after tax but also added approx. ₹263 Cr to our fund balance, demonstrating strength of the operating cash flows."

# **Policybazaar Platform**

Policybazaar is a dedicated insurance marketplace committed to empowering the Indian middle-class families protect themselves against the financial impact of the life's uncertainties - 3Ds (Death, Disease & Damage).

We provide comprehensive insurance solutions to retail customers: assisting our customers in product discovery, seamless purchase experiences, policy management support, and claims assistance.

We eliminate the three primary barriers to purchasing insurance:

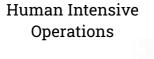
- affordability concerns due to high premiums or insufficient funds
- complexity in understanding the product and navigating the process
- procrastination and lack of urgency

by offering unbundled products, jargon-free advisory, tech-enabled processes, and consistently investing in awareness campaigns.

By promoting honest customer disclosures, sharp risk assessment, and complete product transparency, we're contributing to the industry's long-term growth and stability. As a responsible market leader, we strive to drive positive change and promote a culture of transparency and trust – both on the Insurer partner as well as consumer sides.



What are we solving?





Dependence On High Cost Physical Distribution

Information Asymmetry

> **Blanket** Portfolio Underwriting







**Tech-Enabled Processes** 



**Digital Distribution** 



Product & Process **Transparency For Consumers** 



\$2 \$5 \$7 \$3 Data-Based Customised Underwriting



# CORPORATE OVERVIEW



**Data-Backed Innovation** 



Sharp Risk Assessment



**Risk Transparency For Insurer Partners** 

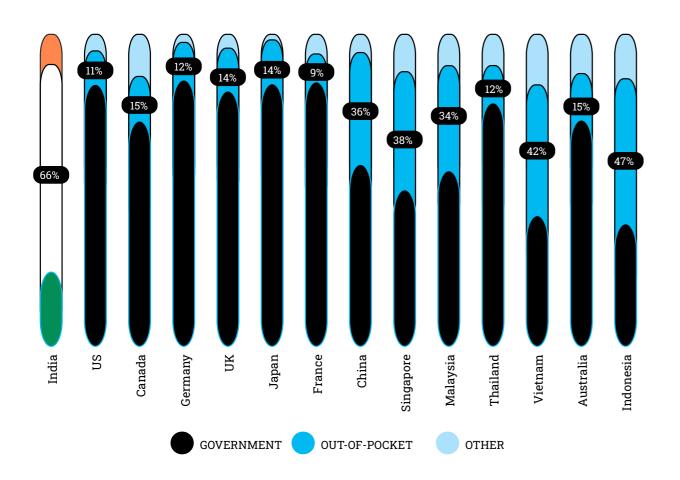


**Digitised & Personalised Claims Experience** 

# India continues to have one

# of the widest protection gaps

# 66% of Health Expenditure is Out of Pocket Health Insurance is needed



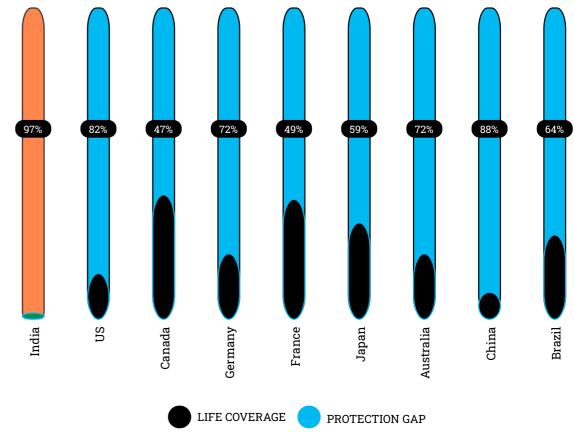
**Health Expenditure** by Source of Financing

Source: Swiss Re Report on Health Protection Gap, OECD

More than 65% of Health expenditure is Out-of-Pocket in the country as compared to the western countries: 11% in United States, 15% in Canada, 12% in Germany, 14% United Kingdom, 9% in France. Even in the other Asian countries, only 14% of healthcare expenditure is out of pocket. This is between 34% -38% in China, Singapore and Malaysia. Health shocks can be a painful reminder that access to quality healthcare is not a given. For those without adequate coverage, and limited financial and physical access to care, the cost of hospitalisation and treatments can be substantial and can stress household finances.

Insurance against Death, Disease & Disability is a tool for social security





**Mortality Protection Gap** 

Note: Mortality protection gap figures are as of 2023 ; Source -Swiss Re Report on Sigma Restoring Resilience

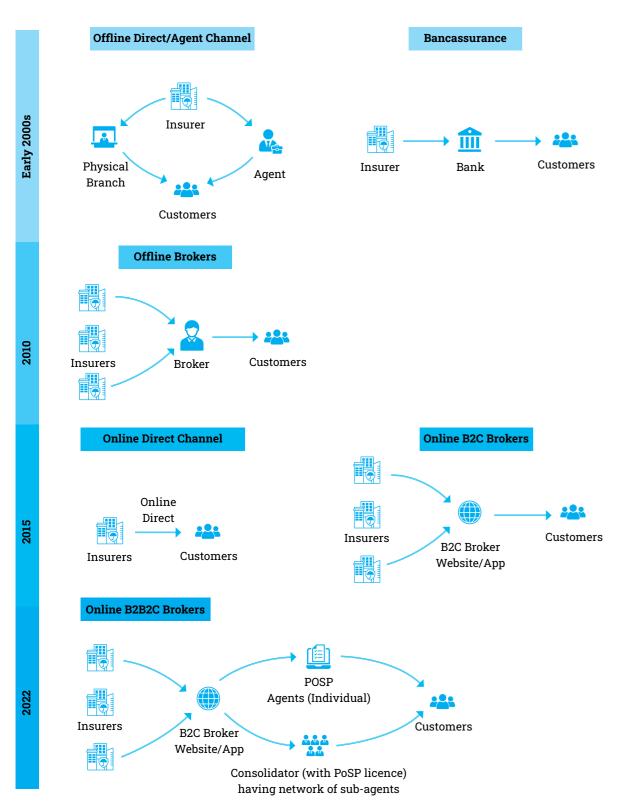
Mortality protection is the core of life insurance. When a primary breadwinner dies, those left behind often face financial hardship. The mortality protection gap is defined as the difference between the resources (or protection) needed to sustain a household's living standards (including repayment of debts such as mortgages) in the event of the death of a breadwinner, and the resources available. The latter include financial assets, proceeds from life insurance policies and social security benefits. This gap is one of the highest in India at 97%.

that helps people avoid financial struggles in unexpected situations.

# (Protection required minus Life Coverage)

Indian insurance industry is expected to grow rapidly, supported by the macroeconomics of the country: Backed by strong GDP growth, per-capita income in India is bound to increase which will increase insurance penetration (from the current 4%) as well as insurance density which is a meagre \$92. Additionally, the rapid growth of the tech-savvy demographic offers a significant catalyst for digital insurance expansion in the country, as the changing consumer behaviours accelerate adoption of tech-based solutions. The expanding digital footprint, fuelled by rising internet and smartphone penetration, has led to a paradigm shift in insurance distribution channels – a movement from offline agents to online brokers.

# **Evolution of Insurance Distribution Channels**



agent aggregators and embedded product providers.

Categories	B2C	B2B2C		B2B
Sub-category	B2C Broker	PoSP agents & consolidators	Embedded Insurance	Group Insurance
Description	Platform aggregating & selling insurance from multiple insurers directly online to customers	Insurtech selling insurance through partner PoS agents or agencies	Insurtech selling insurance embedded with a purchased good or service	Insurtech selling group insurance products to businesses
Lead Generation	Retain customer leads on own platform	Leads managed by partner agents	Leads generated by seller partners	Not Applicable
End-to-end insurance journey	Proactive conversion using call center / physical support	Conversion using agents /agencies	Conversion through seller partners	Proactive conversion using salesforce
Policy support (servicing & claims)	App based claims assistance & VAS, special support teams	Call centers for limited claims assistance	App based claims assistance & VAS	App based claims assistance & VAS
PB Fintech Brands	Policybazaar	PB Partners		PB For Business



# CORPORATE OVERVIEW

# India's Insurtech ecosystem is currently characterized by a diverse range of players, beyond traditional entities like banks and direct sales channels of insurance companies - such as direct-to-consumer/business sellers,



# **Benefits to the Consumer**



**Consumer-Centric Design** for Easy & Convenient iournevs



**Trusted & Unbiased Advisory** 



**One-Stop Insurance Shop** with Tailored Solutions

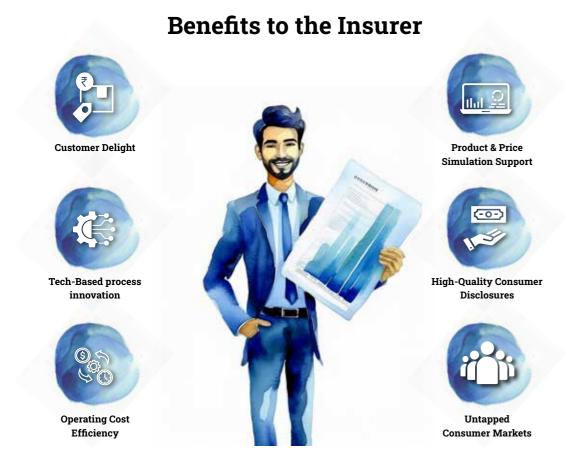


Service & Support throughout the Lifecycle





Surrogate Underwriting & **Risk-based Pricing** 



A direct B2C business, like Policybazaar solves for many issues of the insurers, from high cost physical distribution & human intensive operations to lack of data from the consumers (which hinders risk assessment and leads to blanket portfolio underwriting rather than customized product pricing). From the consumer perspective, an aggregator model assists in product discovery in a transparent manner thus ensuring efficient (consumer-centric) products. The purchase mechanism is modernised with use of technology.

# **Our Business Model**

We offer a holistic insurance experience, integrating distribution with sales support, servicing, and claims assistance, to cover the entire value chain from the consumer's point of view.

• Product Discovery: Our platform provides a uniform & convenient experience to our consumers for research & purchase of insurance policies using the website, mobile site or mobile application, while simultaneously offering an option to be assisted through telephone, videocall, chat, or in-person appointment.

• Life-Cycle Management - Servicing & Claims: The post-purchase processes are also facilitated by using technology, for instance, if a motor vehicle has to be inspected in-person for a motor insurance policy to be issued, the same is done by the consumers by creating a video on our mobile app, thus significantly reducing the turnaround time for the transaction from days to a few minutes and reducing human-intensive operations. Similarly on the health and term insurance side, scheduling/re-rescheduling of medical check-ups, or document collection is all done using an online mechanism. The same mobile apps are also utilized for cross-product category purchases, renewals, endorsements, cancellations, refunds or claims.

Our commitment to raising consumer awareness for years has yielded remarkable results, positioning us as the leading insurance search engine in India, with over 80% of our business generated through the direct channel.

Insurance is a trust-based product that requires careful consideration, involving multi-year commitments and deliberate purchasing decisions, making it a 'Considered Purchase Category' rather than an impulsive 'Attachment Product Category'.

# CORPORATE OVERVIEW

Inbound consumers seeking insurance exhibit a strong intent to research & purchase, and are more likely to provide comprehensive disclosures about their risk factors, including health and financial information. This helps us capture risk variables which are unavailable through any other channel (from the insurer partners' perspective).

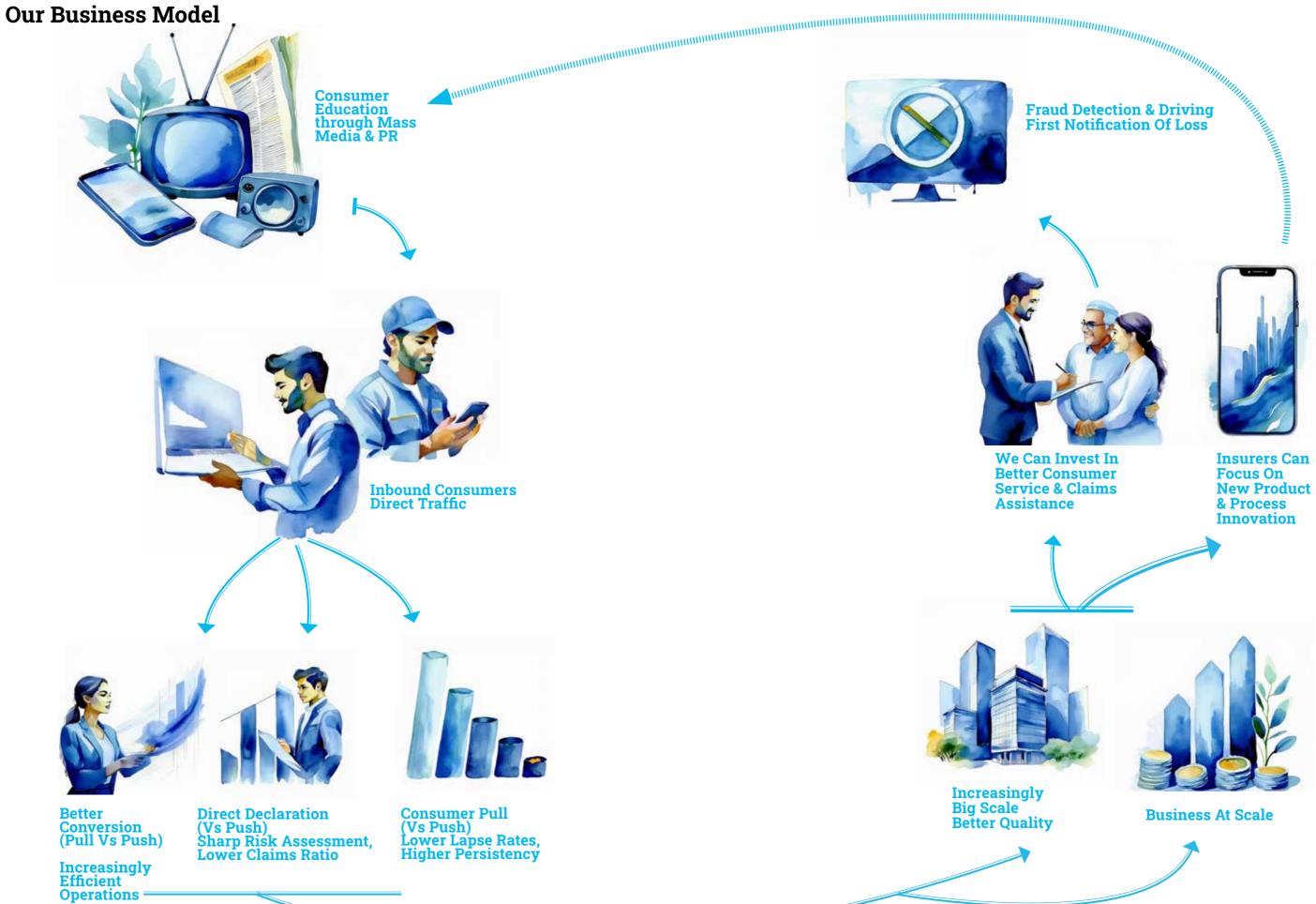
Additionally, it leads to

- higher operational conversions for us, the distribution platform (because of higher intent of the consumer)
- lower loss ratios & better mortality experience for the insurer partners (because of the right risk-assessment, due to good disclosures) and eventually
- higher renewal rates / persistency & lower lapse rates (since the consumer has thoroughly researched the product and has a clear understanding of their purchase)

Our extensive data insights empower insurer partners to craft tailored products for diverse consumer profiles, enabling us to provide unmatched advisory services and optimal product solutions, fostering consumer loyalty. We also provide operational process insights to our partners to increase efficiency and reduce TATs.

Furthermore, our robust risk assessment and fraud detection capabilities enable insurer partners to build high-quality business at scale, motivating them to refine processes and deliver exceptional consumer experiences, ultimately driving more direct consumers to our platform.

This is a virtuous flywheel of the business model.



# CORPORATE OVERVIEW



# **Omni-channel Presence**

"Insurance products require a high level of trust, particularly regarding claim payouts, and in-person engagement is a key factor in developing and reinforcing this trust with consumers.

Today, we offer in-person sales support in 180+ cities and on-ground claims assistance in 117 cities in 12 languages.

For 13 years, our presence was only online, with tele-assistance: this meant that all our interaction with the customer was remote. And while we were focused on solving the problem of low penetration and lack of awareness of Insurance, over time we heard our Customers' feedback and realized we'd have to change the status quo. Our customers wanted in-person interactions for better credibility and more personal touch. This led to the emergence of our physical footprint across the nation comprising

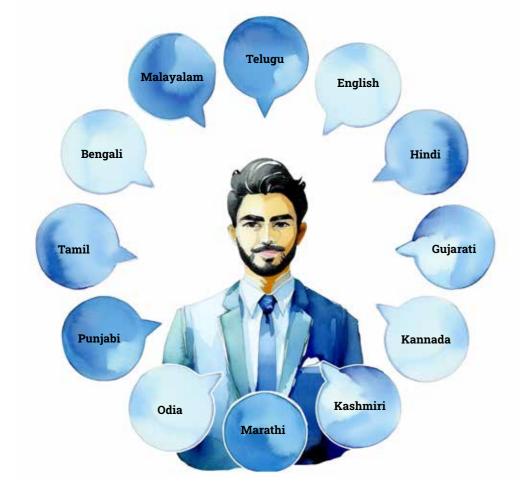
a direct sales team and the ability to set up an appointment for an in-person visit at a preferred time and place. In the last 3 years, this channel has evolved and emerged into one of our strongest, with customer experience and conversion both well above the average of our remote-only model."



Kheadup Dorjee Bhutia, Chief Sales Officer, Policybazaar

Leveraging an omni-channel approach enhances efficiency while simultaneously fortifying the brand through:

- Unified customer experiences across touchpoints
- Increased visibility and accessibility
- Consistent messaging and branding
- Improved customer engagement and loyalty
- Enhanced data collection and insights
- Streamlined processes and reduced friction





# Sales Support in 180+ cities

**Customer Support Centers** 

35

# **Key Highlights**



Registered **Consumers** 



Transacting **Consumers** 




**Policies Sold** 



Insurance **Partners** 



**Insurance Premium** ARR (Mar 2024)



**Direct Traffic** 

# **Protection Solutions**

Health insurance



Our diverse health insurance portfolio caters to individuals across various life phases, providing tailored coverage for:

• Healthy individuals seeking preventive care and wellness options



# **Healthy Individuals & Families**

Each of our special health insurance products offers a comprehensive range of benefits to consumers, ensuring they receive extensive coverage and peace of mind.

Some of the key features include Room Rent Waiver, Hospital Cash Benefit, Critical Illness Covers, Personal Accident Cover, OPD Care, No Claim Bonus Protection, Inflation Protection and Domiciliary Hospitalization.

Healthy consumers can also opt for Preventive care cover which is a rider offering Health check-ups and vaccinations.

**Consumers with Pre-existing** Categories

Our data insights drive product innovation for our insurer partners, enabling them to stay ahead of the curve. We have launched a unique initiative, wherein we have hired underwriters, who, over a 3-way call, connect & guide customers with Pre-existing conditions to find the best suited health insurance plan for them. Consumers can also opt for a PED BuyBack rider which reduces existing illness coverage waiting period.



# **Innovative offerings to our consumers**

We offer a diverse range of insurance products from 53 trusted insurer partners to our retail customers, categorized into three main groups:

- 1. Protection Solutions: Health Insurance, Term Insurance, and other protective covers
- 2. Compliance-led Products: Motor Insurance, Travel Insurance, and mandatory covers
- 3. Savings & Investment Options: A suite of products for long-term financial growth and security

We offer fair, comprehensive & unbiased advisory for insurance purchase decisions, putting our consumers' needs first.

# **Building Trust through Data-Driven Expertise:**

As a hub for diverse insurance inquiries, our extensive historical data and claims experience feed into our sophisticated algorithms, enabling precise matching processes to identify the best-fit products for our consumers. By sharing valuable data insights with our insurance partners, we collaborate to develop targeted products that meet specific customer needs.

Our flexible approach enables us to meet the varied needs of our customers, providing:

- Budget-friendly choices for price-sensitive consumers
- Holistic solutions for those seeking extensive coverage

Our unique data insights into both products & processes enable us to establish joint research labs with our insurance partners, fuelling groundbreaking innovation. By combining our expertise & data assets. we:

- identify untapped opportunities for growth for instance: homemakers, business owners
- develop solutions and products for instance: solutions for special categories like NRIs
- enhance customer experiences through datadriven design - for instance: easy purchase of attachment rider options, real-time service & claims updates
- foster a culture of continuous innovation and improvement

- Those with pre-existing conditions requiring specialized management
- Senior citizens needing age-specific health • support
- Special categories: Pregnant ladies

Our inclusive approach ensures that everyone can access suitable health insurance plans, regardless of their health status or life stage, providing:

- Flexible plan options for better affordability
- Personalized coverage for individual / family needs
- Access to quality healthcare with network hospitals
- Peace of mind with guaranteed claims support



diseases, Senior Citizens & Special

We offer specialized insurance plans designed to meet the distinct needs of senior citizens, providing them with comprehensive coverage and financial security during their golden years. These plans also allow children to purchase insurance for their ageing parents, ensuring their well-being and availing tax benefits, while enjoying peace of mind knowing their loved ones are protected.

We help our partners create special products for specific requirements: like maternity cover, diabetes cover, critical illness cover, and cancer insurance.

To cater to our NRI consumers, we provide plans which have global coverage.

#### Bundling & Unbundling features – for affordability & comprehensive coverage

We have both kinds of offerings – unbundled products for better affordability & comprehensive product solutions for those who seek extensive insurance coverage. Our approach is focused on offering flexibility and choice, enabling customers to select insurance plans that align perfectly with their desired benefits and requirements. The **modular plans** have gained significant traction, now accounting for approximately 63% of the new health insurance premiums we source.

To improve affordability, we also offer super top-up plans with **deductibles**, especially for people who have insurance cover from their employers.

In addition to the regular plans, consumers who seek extensive coverage, can choose apt rider features which cover peripheral expenses as well. Some of the popular riders are:

• Home Care wherein a qualified nurse can be hired without any charges for providing care to the insured person on recommendation of the doctor

"The core objective of our product creation is increasing penetration of health insurance, which I feel is crucial for social security of the Indian middle class, in the years to come. Affordability, easy of buying, ability to customise and increasing trust in health insurance are the key pillars which define our product strategy as we work closely with our Insurer partners and co-created products."



Amit Chhabra, CBO, Health Insurance

Our commitment to wellness education has helped our customers prioritize their health and wellbeing, and we're dedicated to continuing this initiative. We host a unique Sunday wellness webinar for our consumers where in subjects like mental & physical health, nutrition, dance fitness, parenting among others are taken up.

Discounts on Tele-consultation / Out Patient Doctor consultation / Diagnostics

- Consumables cover
- Reinstatement of Sum Insured
- Convenience Cover to increase pre and post hospitalisation cover duration
- Air ambulance / radio taxi cover
- Smart Cover to increase coverage for modern treatment methods, medical expenses incurred towards vision correction, and a second opinion from a medical practitioner

By choosing our multi-year plans, consumers can:

- Lock in prices and protect themselves from future rate increases
- · Enjoy additional discounts and significant cost savings
- Eliminate the hassle of annual renewals, providing convenience and peace of mind



#### **Term Insurance**



16 **Insurer Partners** 

Without a comprehensive social security system, families are vulnerable to financial shocks, especially in cases where they rely heavily on a single breadwinner. Mortality protection or term insurance, ensures the well-being of the dependents, particularly non-working spouses, children and elderly parents by ensuring that they aren't burdened with debt repayment, or their growing aspirations aren't compromised due to untimely death of the key income earner.

Our tech-based process ensures a smooth underwriting process for the consumers. To assist our partners, we use a proprietary simulation model called PB Risk Framework for superior underwriting. Our partners use the data we collect, including credit scores, to assess risk and create pre-approved products. This helps reduce costs of claims & the cost of operations for our partners as well as ourselves. This framework leverages a collaborative approach, combining the strengths of both technology and human expertise. By integrating AI models, including generative AI, with our Quality and Underwriting teams, we ensure accurate decision-making.

The primary function of AI and technology is to:

- Identify potential outliers and abnormalities at the initial sourcing stage
- Flag high-risk cases for human review and intervention

PB Risk Framework evaluates customers based on a robust scoring system, considering 4 kinds of factors:

- 1. Transactional we use signals such as payment instruments, device tracking et al
- 2. Personal behavior signals such as clickstream analysis, demographic information and personal information e.g. name, date of birth, address, income, occupation et al

We utilize knowledge graphs to analyze both transactional and personal information, identifying potential suspicious linkages and connections.

#### CORPORATE OVERVIEW

These graphs enable us to:

- Reveal hidden relationships between entities, such as individuals, businesses, and accounts
- Detect complex fraud patterns and anomalies
- Identify and disrupt fraud rings & networks
- 3. Biometrics We employ Face biometrics & Voice identification for fraud detection. Moreover, Liveliness Detection is done to check for deepfakes, if any.

In addition to deep learning models, we've successfully leveraged generative AI to analyze customer-advisor calls during the sales cycle, identifying abnormalities and inconsistencies. Our AI-powered solution detects significant deviations between call disclosures and proposal form data and flags discrepancies for quality assessment teams to investigate further.

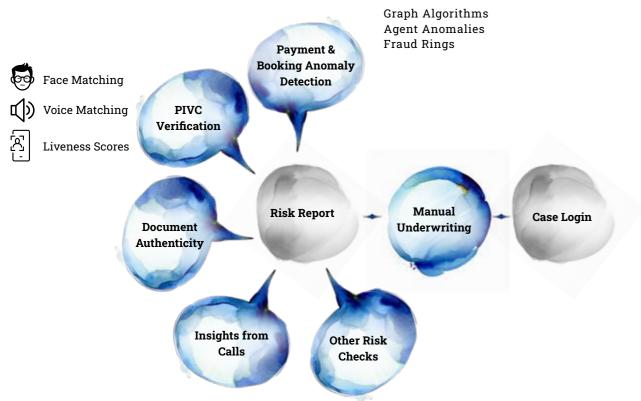
The initial verification enables disclosure-based risk heuristics. For example, we conduct an affluence check for term insurance consumers, using the information provided by them about their residence address and location to calculate a risk score for the sum insured cover they have applied for. The case files are then sent to insurers with risk parameters to trigger further investigation if needed.

"The entire implementation of PB Risk Framework is automated and several deep learning models work sequentially to generate the risk reports for our quality teams. The documents submitted by the customer are identified using computer vision models and are then matched to the photographs and videos (verification process) using face-matching algorithms. Speech spectrograms are used to match the customer voice during telephonic conversations. This is an area where technology such as graphs, conventional machine learning models, deep learning models and generative AI all play a part in determining outliers or suspicious behavior and feeding the analysis to humans who play the role of decision makers."



Santosh Bhatt, Head, Data Science, Policybazaar

### **AI-based PB Risk Framework**



As the risk assessment is sharper, claims ratio for our portfolio is lower, thereby a lifetime discount is made available to online consumers.

Novel products like Zero Cost Term are offered, which provide the benefits of regular term insurance along with the return of premium benefit option. Additionally, Limited Pay Plans provide the flexibility to pay premiums for a shorter duration while enjoying a longer life cover.

We partner with our insurers to offer innovative surrogate underwriting solutions, utilizing lifestyle indicators to assess risk for special segments, including:

- Self-employed individuals, who may not have adequate traditional income documentation
- Housewives, who contribute valuable non-• monetary work to their households

This collaborative approach enables us to provide more inclusive and equitable access to insurance coverage, acknowledging the unique circumstances of these underserved groups.

Today, housewives can purchase term insurance plans for a sum assured of ₹1 Cr. Additionally these plans are designed to cater to specific health concerns that women may face, including critical illnesses like cervical cancer and breast cancer. In the fiscal year ended March 31, 2024, share of women buyers of term insurance rose to 13% from 9% in the fiscal year ended March 31, 2019.





We prioritize the unique needs of our NRI customers, acknowledging the challenges they face in completing policy procedures from abroad. To address this, we offer video medical examinations for convenience and deploy advanced liveliness testing, face & voice biometrics for enhanced risk assessment. This simplifies the process, reduces operational costs, and provides a seamless experience for our NRI customers. Notably, NRI &PIO customers contribute around 10% of our term insurance premiums, demonstrating the significance of this segment.

# **Compliance-led** Products



98% Two wheeler

### Motor insurance

Motor insurance is a crucial aspect of vehicle ownership, providing financial protection against unforeseen events like accidents, theft, and natural disasters. In India. motor insurance is knock-forknock i.e. each insurer settles claims for their own policyholders, regardless of who is at fault in an accident.



Motor insurance premium has 3 components: Third Party Premium, Own Damage Premium, & Addons.

TP insurance is mandatory and covers liabilities towards third parties, while OD insurance is optional and covers damages to the insured vehicle.

#### CORPORATE OVERVIEW



- 1. Third Party (TP) Premium: This component covers liabilities towards third parties, including:
  - Death or bodily injury to others
  - Damage to third-party property

This premium is mandatory and fixed by the Insurance Regulatory and Development Authority of India (IRDAI).

- 2. Own Damage (OD) Premium: This component covers damages or losses to your own vehicle, including:
  - Accidents, theft, or natural disasters

This premium is not mandatory, but highly recommended. The premium amount varies based on factors like vehicle make, model, age, location as traditional variables.

- 3. Add-ons: These are optional additional covers that provide extra protection, including:
  - Zero Depreciation
  - Engine Protector
  - Accessories Cover
  - No Claim Bonus Protector
  - Roadside Assistance

These add-ons come at an extra cost, but offer enhanced coverage and benefits.

Our platform offers a wide range of insurance products, with motor insurance being the most dominant in number of transactions. We provide insurance for four-wheelers, two-wheelers, and commercial vehicles from over 20 insurer partners. Our insurer partners can conduct precise risk assessment and selection due to our deep data insights and price simulation mechanism.

Our deep integrations with insurer systems and public/government databases have helped us simply the purchasing process to the extent that a transaction can be completed in 60 seconds, including the KYC document verification.

We employ advanced machine learning models to detect and prevent motor insurance fraud in real-time, addressing a significant challenge in the industry. The substantial variation in third-party insurance premiums across different motor vehicle segments creates an incentive for fraudsters to misdeclare their vehicle class, seeking lower premiums. To combat this, we utilize deep linking to public databases, enabling us to verify policyholder declarations in realtime, before policy issuance. In case of unavailability of data, additional documents are sought from the consumer. A connected graph is created with multiple parameters. The graph is auto-learning with every transaction, becoming continually intelligent in tracking suspicious transactions. Suspicious transactions can be flagged and restricted for purchase of motor insurance policy.



In break-in cases, where policy is renewed post expiry of the previous insurance policy, we assist insurers to simplify policy administration by leveraging video inspection through our mobile application. This can be done without human intervention and allows for speedier and unaided transactions. Traditionally, break-in cases required a physical/manual inspection before the new policy could be issued. However, we transformed this slow, human effort intensive, offline process into a quick, self-service module. Using a simple feature of our mobile app, the consumers can create and upload a video of the vehicle and damage assessment is done utilizing artificial intelligence (AI) and machine learning (ML).

The same technology is also used during the claims process, thus shortening the turnaround time for survey, approvals & final payment settlements.





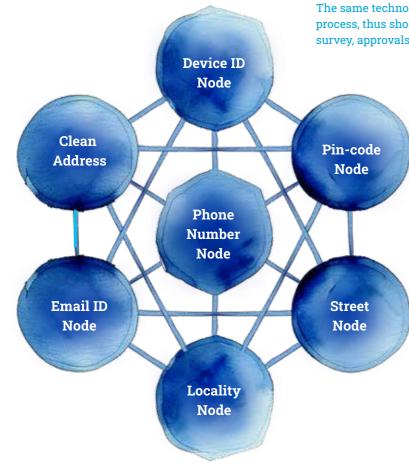
Your car is covered only if it is within the chosen driving limit (2,500 km, 5,000 km, 7,500 km, 10,000 km & more)



You can get a topup when you are about to exhaust your yearly driving limit



You can switch off the insurance when you are not using the car for an extended period



#### CORPORATE OVERVIEW

#### Improving affordability with Pay-As-You-Drive Plans

Our innovative Pay-As-You-Drive motor insurance revolutionizes the traditional model by rewarding low-mileage drivers and providing flexibility for varying driving habits. Unlike conventional policies, which charge the same premiums regardless of usage, these plans offer:

- Coverage up to a specified annual driving limit
- Top-up options for those nearing the threshold
- Discounts for infrequent drivers who switch off their policy 'meter' during non-usage periods
- Bonus days for each day the cover is switched off, redeemable as additional discounts at renewal

This approach provides a cost-effective option for low-mileage drivers & empowers consumers to control their premiums based on their driving habits

The usage-based insurance products formed 27% of the motor insurance premium (in applicable segment) generated in the fiscal year ended March 31, 2024.

We also assist our consumers during renewals by sending timely reminders prior to the expiration date. We also have deep linking with popular platforms like Whatsapp using which consumers can make renewal payments within a minute. Our mobile app and the website are equipped to handle service requests like refunds, upgrades, and endorsements without any human intervention.

We provide an express-checkout option to twowheeler consumers who can make the full purchase within 60 seconds (from viewing the quotes to getting the soft copy of the insurance – all within 60 seconds).

#### **Travel** insurance



Our travel insurance products offer protection against health-related incidents, flight delays, passport loss, personal accidents, trip cancellations, and other losses. We have customized offerings for special segments like students, families, frequent fliers, and senior citizens.

## **Savings & Investment Options**



We provide a diverse range of insurance products to help our consumers create wealth and achieve their financial goals. Our solutions cater to various risk appetites, including:

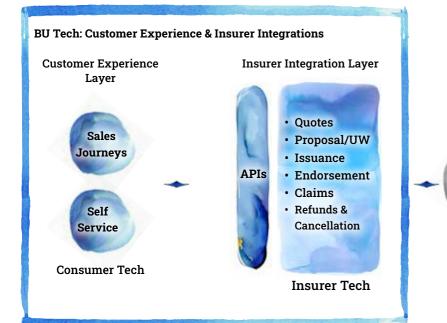
- 1. Capital Guarantee Solutions
- 2. Unit Linked Investment Plans (ULIPs) for growthoriented investors
- 3. Targeted products for specific life goals:
  - Child care and education planning
  - Retirement pensions and income planning

# **Enhancing Customer Experience &** Supporting Insurers using Technology

Our open-architecture technology stack is built on a robust infrastructure, harnessing the power of advanced technologies like AI and machine learning. This enables us to craft seamless, intuitive solutions that deliver a superior consumer experience. Our deep digital integrations with partners, which we

have built over the last 15 years, help us drive smooth interactions with our consumers. We also rely on technology to drive marketing & operational efficiency, thereby reducing costs for ourselves as well as for our insurance partners.

• Endowment plans for legacy and inheritance





#### 1. Customized Insurance Solutions and **Intuitive Self-Service Experiences**

By using advanced algorithmic profiling, we empower consumers to effortlessly select and purchase suitable insurance solutions tailored to their unique needs and preferences. These are complex algorithms which are used to find the apt product fitment use a whole host of customer related variables – both explicit & implicit. The insurer partner behaviour / performance in terms of issuance turnaround times, claims settlement, historical acceptance/rejection rates for particular profiles are also taken into consideration.

We offer assistance through our WhatsApp channel and chatbots (powered by Generative AI, enabling them to accurately comprehend and address common queries). This AI-driven support allows for rapid resolutions, and for more intricate issues, the conversation is effortlessly transferred to our chat agents for personalized assistance.

We use dedicated data pipelines with the insurer partners along with our home-grown simulation models, for instant underwriting and thus a seamless experience for our consumers. Leveraging these integrations, post-purchase processes like endorsements, scheduling / rescheduling of medical tests, renewals, cancellations et al are directly undertaken by the consumers on a real-time basis.

All documentation is collected online & stored in a secure way to ease multiple/future purchases. We employ Optimal Character Recognition (OCR) and computer vision technology to auto-fill proposal forms by extracting key information from uploaded documents. Our payment gateway integrations allow for transactions using all

> Video uploaded by the customer on the mobile app

 Back-end settlement of claim f Repaired car delivered to the customer Satisfied customer · Garage receives e-approval Car is repaired

payment methods, including credit cards, debit cards, UPI, and net banking and wallets, in an easy, convenient, and seamless manner.

With a single login, consumers unlock a 360-degree view of their profile, featuring:

- A centralized dashboard for active and expired policies
- Clear policy summaries, including inclusions, exclusions, and fine print
- Interactive quizzes to engage and educate on critical insurance details
- Easy management of nominee information, family contacts, and emergency details
- Secure storage and access to vital documents, including KYC records

For break-in cases in motor insurance, consumers are provided with an option to create a video of their vehicle and the same is used for underwriting, instead of the traditional manual inspection of the vehicle. Deep learning models are used to inspect over 40 attributes of the vehicle including tech-based identification of cracks and dents etc. Generative AI is used to determine

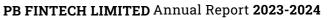
- if there are issues with the video such as vehicle is parked in the basement
- damage detection and estimation
- very difficult issues such as dirty windshields

All these models have been combined to automate the entire process in just 2-3 minutes and provide feedback to the customer in almost real time. The time reduction of this process is over 70%. More importantly, the customer experience has significantly improved.

- Information passed to the Insurer
- Insurer assigns a Surveyor
- PB System sends an AI-based damage report with cost estimations to the Surveyor



Surveyor conducts remote inspection and approves repair work to begin





#### 2. Claims Assistance

We provide comprehensive support through First Loss Notification assistance, allowing consumers to swiftly notify our insurer partners via our app, website, or toll-free helpline, ensuring prompt and responsive actions during difficult times. Our mobile application also streamlines coordination among insurance partners, surveyors, TPAs, garages, and hospitals, making it easier to navigate complex situations.

Our mobile app's video inspection feature expedites motor insurance claims processing. A video upload can be inferred in less than 15 seconds. We pass on this intel to our insurer partners and enable cashless claims processing facility for our consumers, thereby reducing turnaround times as well costs of claims for our insurer partners.

Leveraging deep integrations with insurer partner systems, garage networks and hospital networks, we help all parties to collaborate in a seamless manner. We are able to offer a real-time view of the case file to our consumers in the mobile app, thereby reducing requirement of personnel required for servicing.

#### Serving consumers at the moment of truth - Claims

Insurance is a promise of protection, where consumers trust us to deliver on our commitment when they need it most. The moment of truth arrives when a claim is made, and we're dedicated to being there for our consumers in their time of need. By enhancing the claims experience, we aim to build trust and increase insurance adoption, ultimately driving higher penetration rates and protecting more individuals and families across the country.

We demonstrate our dedication to exceptional customer service through our swift 30-minute response time for claims assistance, accessible via multiple communication channels. Furthermore, our commitment to round-the-clock support is underscored by a dedicated 24x7 helpline, providing prompt and reliable assistance at any time, day or night. We pride ourselves on delivering personalized support to each of our valued consumers, assigning a dedicated relationship manager who is readily accessible via call or WhatsApp. Our team of claims experts takes a proactive approach, visiting customers in the comfort of their own homes or hospitals to expedite settlements within 30 minutes. With an extensive on-ground presence spanning 117 cities, we ensure that comprehensive claims support is always within reach, providing unparalleled accessibility and convenience to customers across diverse locations.

**On-Ground Claims Support In 117 Cities** 





#### CORPORATE OVERVIEW

### **Grievance Redressal**

Our consumer-first approach extends to claims repudiation, where we offer empathetic support and clarity to our consumers. We collaborate with our insurer partners to resolve documentation issues and facilitate case re-openings, ensuring a seamless experience. Through 'Claims Samadhan Diwas' (Claims Grievance Redressal Day), a joint initiative with our partners, we demonstrate our dedication to transparency and fairness in reevaluating repudiated cases and delivering satisfactory outcomes.



# Empowering Employees using Technology

"Launched with a consumer-first approach, our company has harnessed the power of technology and data to drive innovative processes.

Our home-grown technology solutions have proven resilient and scalable over time:

- · CRM systems for seamless customer interactions
- Booking management systems integrated with insurer systems
- Unified communication system including PB Dialer
- Quality management system
- · Analytics solutions for data-driven insights

By developing and continually refining these systems, we've been able to stay agile and adaptable, thereby being conducive for a hybrid/phygital model that we have now evolved into."



Saurabh Tiwari, Chief Technology Officer, Policybazaar

 Customer & Insurer Relationship Management systems

Our advisors use the home-grown lead management system (The Matrix) that does complex tripartite matching of consumer needs with product suitability & advisor expertise. We leverage cutting-edge machine learning and AI technology to perform 'intent analysis' on consumer interactions, enabling our system to intelligently auto-assign inquiries to the most suitable advisors in realtime. This precision matching of lead scores and advisor scores enhances the consumer experience and drives higher conversion rates. Additionally, our intent classifiers accurately assess consumer interest levels and uncover

opportunities for cross-selling and upselling, further personalizing the experience.

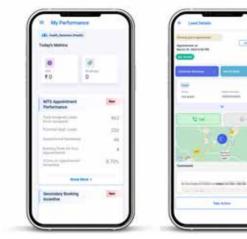
The Matrix offers a comprehensive 360-degree view of the consumer, empowering agents with a unified understanding and enabling them to deliver tailored product pitches aligned with the consumer's platform recommendations. This system features real-time automated flagging capabilities, such as 'Schedule a callback' and 'Do not call', ensuring seamless and personalized interactions.

It has a special feature for Call summarization which employs Generative AI models - which is a significant benefit for advisors as they do not have to take notes; the calls are contextual and thus aid in higher productivity & the visibility of the process is improved.

Generative AI models have been developed using open-source frameworks such as Llama 3 and Mistral. Scaled down, fine-tuned models have been developed using our data for specific tasks such as call summarization, identification of specific conversations. Due to the specificity of these models, we are able to generate highly accurate outputs.



This system has been extended with additional features in a mobile app format to provide assistance to our employees who support our consumers through in-person appointments. It is a one-stop solution for all sales needs of the offline advisor.



We help our consumers during post-purchase procedures and facilitate an easy coordination with the insurer partners at the backend using the Booking Management System. The system has features like calendar management for medical tests, document uploads, endorsements, renewals, cancellation & refunds, communication module for the insurance partners amongst many other.



Unified Communication: Our unified messaging framework preserves the omni-channel experience for the customer and creates a central repository of all the communication (via voice, video, SMS, WhatsApp & email) sent out to the customer at one place. The framework includes our home-grown integrated telephony system (PBDialer) for ease of communication over voice for both inbound and outbound channels.



Quality Management System: QMS allows us to maintain the quality of conversations between the consumer and the advisor by constantly evaluating them and training the advisors on key feedback. It also flags any mis-selling done through the system without the need of any traditional live-barge-in calls. It is also used to showcase high-performing advisor techniques. This system is built upon the strong foundation of the proprietary Automated Speech **Recognition (ASR)** platform with downstream Machine learning models to detect key quality parameters. It allows us to evaluate 100% of the telephonic conversations on various quality parameters. This also helps the business teams in tracking suspicious leads and monitoring advisor pitches on a real time basis. The ASR platform is built on a combination of unsupervised and

supervised learning techniques. The output of our ASR engine is a transcript of the call. These transcripts are further used for deriving insights from the calls through hundreds of downstream Deep Learning Models. Insights such as Intents, Sentiments, performance of advisors, queries of consumers et al are determined by these models. We have developed dictionaries and vocabulary for contextual understanding of Hinglish sentences. The Language model with multiple deep learning classifiers is used to overcome data mining challenges in open-ended, bi-directional conversations. The Named Entity Recognition (NER) model identifies key phrases and interest indicators from conversations and enables identification of returning consumers, irate consumers, and potential fraudulent consumers.



**Reporting & Business Intelligence System:** Our system **Optimus** is based on the vast data lake of Policybazaar. It is a single storage entity for multiple databases to support downstream reporting & analysis activities in addition to front-end applications. Our data lake handles both structured and unstructured data from various sources and in various formats. It generates more than 1,500 kinds of reports on a daily basis which are consumed across the organization. Multiple machine learning models such as propensity models, real time fraud detection frameworks et al are all powered by the Data Lake. Optimus, our home-grown system serves as the data gatekeeper for all internal as well as external stakeholders and we leverage it to govern enterprise data, support operations, drive efficiencies through cost reduction & revenue generation, and enable analytics and reporting across and outside the organization.



## Technology Infrastructure

"We have implemented decentralized and containerized architecture which offers enhanced scalability, resilience, and efficiency. Combining these with microservices allows for rapid development, improved fault tolerance, and optimized resource utilization, making applications more adaptable and secure."



#### Bibhu Krishna, Chief Information Security Officer, Policybazaar

We are compliant with:

- ISO/IEC 27001:2013 (the international standard for management of information security which provides a systematic approach to keeping sensitive information secure);
- PCI DSS Standard (Payment Card Industry Data Security Standard intended to optimize the security of credit card transactions and protect cardholders against misuse of their personal information); and
- IRDAI Information & Cyber Security Guidelines.

#### Information Security:

We have deployed tools to ensure information security management throughout the organization:

• Intrusion Prevention/Detection System: this Intrusion Detection System provides policies and rules for network traffic along with an alerting system which alarms the network administrators about suspicious traffic. It is designed to monitor all inbound and outbound network activity and identify any suspicious patterns that may indicate a network or system attack from someone attempting to break into or compromise a system.

• Web Application Firewall: It protects web

applications by filtering and monitoring HTTP traffic from the Internet. It saves our web applications from attacks such as cross-site forgery, cross-site-scripting (XSS), file inclusion, and SQL injection, among others.

- Solutions like anti-bot, anti-throttling, rate limiting, geo-location protection, client reputation checks, application vulnerability protection have been enabled on the platform for comprehensive information security coverage.
- Application layer DDoS Solution: This helps in resisting or mitigating the impact of Distributed Denial-of-Service attacks on networks attached to the Internet by protecting the target and relay networks.
- Security Operations Center: It is a centralized platform responsible for monitoring, detecting, and responding to cybersecurity incidents within the organization. It ensures the security of an organization's information systems and protects them from potential threats. SOC has been implemented to ensure real-time monitoring and alerting of information security incidents. It includes modules like Security Incident and Event Monitoring (SIEM), User and Entity Behavior Analytics (UEBA), Threat Intelligence Platform (TIP), and Security Orchestration Automation & Response (SOAR) for robust monitoring and governance.
- Data Loss Prevention: This is a security solution that identifies and helps prevent unsafe or inappropriate sharing, transfer, or use of sensitive data.
- Whole Disk Encryption: It is used to protect the data stored on laptops by encrypting the entire disk. It ensures that all the information on the disk, including the operating system, applications, and user data, is encrypted and can only be accessed with the appropriate decryption key or passphrase.



- Extended Detection and Response (XDR): It collects threat data from previously siloed security tools across the organization's technology stack for easier and faster investigation, threat hunting, and response.
- Email Security: We use solutions including anti-spam, anti-spoofing, anti-phishing, antimalware, email sandboxing, email DLP to ensure secure transmission of information via electronic messaging channel.
- Web Content Filtering: This restricts access of users based on the web content being accessed. It blocks certain URLs from loading.
- Cyber Threat Intelligence (CTI) and Brand Monitoring: Threat intelligence allows for the orchestration of events to bolster the security posture and risk management policies. CTI is essentially data mining the internet and dark web for organization specific cyber threats. Our threat intelligence platform monitors millions of data points such as compromised websites, servers and IPs, IoCs, malicious files and malware, Domain and DNS data, threats across the social and mobile networks, and more, to form a deep set of contextual data. Enriched data provides intelligence of malware, botnets, domain spoofing, and help detect against other cybercrimes such as network malware and act as a proactive and first line of defence. Brand Monitoring is the first line of defence in the Threat Intelligence matrix and digital risk management strategy. Our Brand protection solution provides the business visibility and management across the digital footprint and enables a range of responses against brand infringement and reputational risks including enforcing the common law legal rights across the internet.
  - Anti-malware: This module provides agent computers/cloud workloads with both real-time and on-demand protection against file-based threats, including malware, viruses, trojans, and spyware. It checks files on the local storage of an asset against a comprehensive threat database. It also checks files for certain characteristics, such as compression and known exploit code.

•

•

- Mobile Device Management (MDM): MDM enables the administration of mobile devices and utilises containerization. This ensures that our corporate data is separated from the user's personal data on the device. The devices can be managed remotely which includes features like account deletion, data wipe and device deregistration among others.
- API Gateway: API Gateway enhances security by • centralizing authentication and authorization of API sources, ensuring only authenticated and authorized users/systems/applications access backend services, thus maintaining

confidentiality. It supports JWT, and API keys for token validation. The gateway implements rate limiting and throttling to prevent abuse like Denial of Service (DoS) attacks and ensures fair resource usage. It also filters and sanitizes requests, protecting backend services from malicious inputs and preserving data integrity. Additionally, it offers monitoring and logging to detect and respond to suspicious activities, safeguarding both confidentiality and integrity.

API Security: This tool enables the continuous discovery and real-time analysis of APIs and corresponding source/destination of the API calls. It also helps in discovering all shadow APIs, identifying common vulnerabilities and analyzing API behaviour to detect threats and logic abuse.

## Creating awareness through Brand Campaigns

"Our mission is to empower consumers with knowledge about the significance of insurance in securing their family's financial future. We tackle this serious topic with sensitivity and creativity, using light-hearted and humorous approaches to drive home the importance of insurance. By actively promoting Life and Health insurance, we aim to expand the insurance market and meet the changing needs of our customers, providing them with the protection and peace of mind they deserve. Our campaigns with the renowned comedian Kapil Sharma yielded overwhelmingly positive responses, receiving widespread acclaim and admiration from all audiences."



Sai Narayan, Chief Marketing Officer, Policybazaar



Our marketing efforts are designed to educate potential customers about our extensive range of products, while also highlighting the advantages of using our platform, including the ability to make informed decisions through comparison, increased transparency, and significant cost savings. By doing so, we empower consumers to make smart choices that meet their unique needs. We specifically advertise about our special plans – like women focused term insurance plans.



#### CORPORATE OVERVIEW

#### Policybazaar Platform

In the fiscal year ended March 31, 2024, we rolled out a targeted campaign prioritizing mental health, highlighting our dedication to fostering a supportive environment and encouraging open conversations about this critical aspect of health.



By leveraging impactful communication and culturally relevant content in regional languages, we've continued to cater to Tamil, Telugu, Kannada, and Marathi-speaking audiences. This year we also started advertising in Malayalam. Our consistent efforts have yielded significant results, driving increased searches on our platform and culminating in exceptional brand recall for Policybazaar.



To amplify our brand presence, we invest in digital marketing initiatives that drive engagement and conversions. Our targeted campaigns leverage data analytics, social media listening, and personalized content to reach our ideal customer segments. We also partner with influencers and thought leaders in the insurance space to expand our reach and credibility.

We strategically advertise in highly coveted TV properties, such as live cricket matches and prominent political events, ensuring maximum visibility and coverage among our target audience.

To further boost our brand's resonance, we've adopted innovative show integration advertising, where our messaging is organically incorporated into captivating TV content, fostering a deeper connection with viewers and enhancing brand recall.



#### CORPORATE OVERVIEW

Experiential marketing plays a key role in our strategy, as we create memorable experiences that bring our brand to life. Our offline interactions foster strong relationships, encourage word-of-mouth referrals, and generate leads. By combining online and offline engagement, we build a loyal community that advocates for our brand.



The claims process is a pivotal moment for policyholders, and Policybazaar has consistently upheld its customer-centric philosophy by prioritizing their needs during this critical time.

Our campaign, 'Real Customers, Real Stories', showcases the brand's unwavering support and features genuine customers sharing their heartfelt experiences of how Policybazaar's relentless efforts helped them navigate challenging situations. The campaign's authentic and emotional storytelling has transformed these customers into loyal brand ambassadors, testifying our unparalleled commitment to claims support.



We are proud to have received numerous prestigious awards and accolades, acknowledging our dedication to delivering exceptional customer experiences, driving business growth, and pushing the boundaries of innovation in the insurance distribution space.



**PICUP** awards 2024 Best Insurtech at FICCI PICUP

awards



### E4M Health and Wellness Awards

2024 Best Launch or Relaunch Of A Product for "PB Claims ka Superhero"

2024 Best Use of Brand Awareness for "Har Family Hogi Insured"

2024 Best Use of Brand Awareness for "PB Claims ka Superhero"

1

#### ETBFSI Awards

2024 Best use of consumer tech for "PB Meet"

#### **Berkshire Media**

2024 Best Domestic Broker at Insurance

Asia Awards 2024 India's leading online insurance

platform



India Insurance Summit - Synnex

2024 Best Insurance Brokers at India Insurance Summit

#### **Exchange for Media**



Brand Identity Campaign for Mr Policybazaar 2024 Best BFSI Campaign for Women Term Campaign

#### CORPORATE OVERVIEW



### **ET Entrepreneur Awards**

2024 Best Customer Service for "Claims Samadhan"

#### IMA Awards

2023 Best use of influencers for "PB Paap vs Ghor Paap" 2023 Best Pivot Initiative for "PB Pay as You Drive"

2023 Best use of TV for "Life ka U Turn"



#### Prime Time Awards

2023 Best BFSI Brand for "PB Paap vs Ghor Paap" 2023 Best TV Ad for "PB Paap vs Ghor Paap" 2023 Best Integrated TV campaign for "PB Paap vs Ghor Paap" 2023 Best Use of Celebrities on TV for "PB Paap vs Ghor Paap" 2023 Best use of TV to relaunch product for "Mr Policybazaar" 2023 Best use of TV for brand awareness for "Mr Policybazaar"



#### Silver Feather Awards

2023 Best Claim Support Initiative for "Claims Samadhan Diwas"

**Banking Frontiers InsurTech Awards** 2023 Best Insurance Broker

#### **Consumer Testimonials**

We're delighted to share the heartfelt testimonials of consumers who've experienced the impact of our expertise, guidance, and unwavering support firsthand. Thousands of appreciation emails pour in, expressing gratitude for our advisors' tireless efforts to help our consumers navigate the complexities of insurance, making a tangible difference in people's lives. This overwhelming word-of-mouth endorsement not only strengthens our brand value but also fuels our passion for delivering exceptional service, inspiring us to continue making a positive impact in the lives of our customers.

"I want to express my sincere appreciation for the outstanding assistance I received from Miss Hina Gupta during a challenging time. Recently, my father suffered a cerebral attack, which placed a considerable financial strain on our family. To exacerbate matters, my brother also contracted dengue, and despite submitting claims to XXXXX twice, they were rejected. The rejection left me in a dire situation, unable to cover my brother's medical expenses. Miss Hina Gupta from your team came to our rescue. Throughout the process, she maintained constant communication, demonstrating exceptional dedication and professionalism. Her efforts were nothing short of miraculous, as she tirelessly worked to get our health insurance claim approved. After two rejections in past 2 days, she persisted, and within next 2 days, she managed to secure the approval that seemed elusive.

I cannot adequately express the relief and gratitude I feel due to Miss Hina Gupta's unwavering support. Her dedication and competence were instrumental in resolving a situation where hope seemed lost. In times like these, having someone of her caliber on your team is truly an asset.

I wanted to bring this to your attention, as it reflects positively on the quality of individuals within your organization. Miss Hina Gupta's commitment to her work and exceptional service deserves recognition.

Thank you for your time and consideration."

Amrita Kushari

"Bhawana helped me immensely during the correction process in my existing policy. As a relationship manager she is very helpful, informative and calm during the complete process. Looking forward for much support from her and policy bazaar".

#### Vishal Bhandari

"I am writing this email to let you know that you have an employee who is doing exceptionally well, his name is Amit Kumar. Reason for me thinking this way for Amit is, he helped me with my claim which I did not expect to get at all as insurer took ages and was cold in responding but since this man Amit came in picture he took it as his responsibility to help despite me being an agitated customer. He was super patience and understanding through out the process. I would like to thank you all for training your employees in the right way."

**Anandsingh Rajpurohit** 

"I am writing to express my deepest gratitude for the exceptional service provided by Mr. Shailendra Singh Gaba from Policybazaar. com.

best."

"Nidhi Ji helped me with

my pending health check

up reports...she is a great

and i can see the passion

relationship manager

and hard work during

our interactions...hope

many people receive

help from her...really

grateful and appreciate

her help...i wish her all

Sagar Singh

Special Thanks to you Mr. Sarbvir Singh for your Teams great Effort. We were actually worried about our settlement getting completed successfully since it was not cashless settlement at hospital. However, Mr. Shailendra from PolicyBazaar made the entire process hassle-free and ensured we receive the 100 % amount of the expenses made during hospitalization. This Truly gave us peace of mind. Thank you !!

Your efforts have not only helped us financially but also reinstated our faith in the efficiency and effectiveness of your organization Policybazaar.com. We are truly grateful for your support and assistance. Once again, thank you for going above and beyond to ensure our satisfaction. Your service has been greatly appreciated."

**Chandni Sampat** 

"Had fantastic experience with Ankur Pandey while porting my father's medical insurance. It was little complicated scenario which he handled with sincere care and a great sense of responsibility. Thanks much Amit Chhabra, Sarbvir Singh and Varun Batra for helping with this."

Shubhadeep Sarkar

"I deeply appreciate the focused follow up and support of Md Ziyaullah for my reimbursement of my medical claims with XXXXX. He has helped me with all my claims even though the insurer raised queries from time to time. He obtained information from the insurer, guided me and advised result oriented closure in each case (sic). Even during the tele conversations he stayed focused with objective always in sight. He would hear me through, but would always bring me back to the objective. He would end each call by summarizing the discussions and stating the actions by him and by me. I am sure that he is considered a valuable resource."

Kalpana Verma

"This is in regards to my very recent experience with Policybazaar's Health insurance and the whole claims process. I have been associated with Policybazaar in regards to a few things. But in regards to Health insurance, even though I had bought my family's health insurance from PB, I was sceptical about how would the claims processing be handled, if and when the need arose.

Additionally, I had been advised a few times by few well-wishers to switch to a particular singular agent rather than rely on a company for health insurance. However, I'm very glad to note that inspite of my scepticism and apprehensions, when the need arose and I needed to submit a claim, the experience has been nothing but pleasant.

I particularly would want to appreciate Priyanka, the resource who was in charge of my claim process, to be proficient and so diligent in her follow ups, I had to write this email. The 10 days my mother was in the hospital, every single day Priyanka had followed up, sometimes calling couple of times, if I'd missed the earlier call. Every day she not only checked if I was having any issues with the hospital, claim etc, she also every single day made it a point to start the call by checking on my Mom, wishing her well n so on. Really not necessary for her to do it everyday. However, that was what pleasantly surprised me. The difference lied in the approach. Her follow up, patience.. everything was not robotic, but toned, warm, genuine.. spot-on! This was beyond what I expected honestly. On the day of discharge too she followed up more than couple of times and moved my claims process swiftly up, so as to we could save time and take the discharge at the earliest. Really appreciated that. Hence this Thank you note to Priyanka, Policy Bazaar and also Naveen Kumar my RM, who called me back within a reasonable time whenever I reached out to him.

All my edginess about the decision I'd taken and stuck to, in regards to not moving my health insurances from PB, proved validated. Thank you and wishing you all and PB the best."

**B** Trivedi

#### CORPORATE OVERVIEW

"In today's world, where most service companies prioritize sales over customer satisfaction and support, Policybazaar.com stands out as an exception. Recently, when my father had a heart attack, I was mentally and emotionally strained with the medical procedures and hospital rounds. To add to the agony, the insurance claim we filed with XXXXX was rejected twice, and the grievance officer failed to understand the criticality of the situation. During this time of need, Policy Bazaar's team, including Amit Chhabra, Randheer, Kamlesh Yadav, and Prince Arora, came forward with their exemplary service and support during the insurance claim process. Kamlesh and Prince stepped in as guardian angels and helped us navigate this difficult time with ease. It is extremely hard to find the human touch in today's era, and PolicyBazaar's team reaffirmed my faith that some companies can be empathetic. They don't just sell the insurance policy; they truly stay with the customer throughout the process. Heartfelt gratitude to this team of superstars!"

#### Nupur Aggarwal

"It was a good decision to take my parents' health insurance policy from @policybazaar. My father went for his surgical eye treatment yesterday and I couldn't be there due to prior work commitments, so l informed policy bazaar executive about the operation and they took great care of the entire process really smoothly at 0 cost. Thanks for making my father feel so comfortable and for assisting him. Thank you Kamlesh for coordinating and sending an agent for hassle free hospital formalities."

Jayvijay Sachan

"Gaurav Singh has proven to be an indispensable asset to your team, possesses outstanding communication skills. He is exceptionally results-oriented, showcasing a tenacity and dedication that is truly commendable. My Good wishes for him, as I trust that in near future he consistently demonstrates a high level of professionalism, dedication, and proficiency in his role."

Saurabh

"I am emailing to thank you Ashish for your prompt follow up with me for the insured amount to be received. I have received the amount 10-15 days ago from XXXXX. I appreciate your consideration and sympathies for the family every time you got in touch with us.

Kindly let me know if I can mark a few people to let them know that my process as a nominee of getting the insured money was hassle-free because of your assistance.

Thank you for your support."

**Andleeb** Fatma

"We have had a health insurance policy with XXXXX since 2016 where we had a bitter experience and then we decided to shift to XXXXX at 2021. We never had the situation to claim it until 2023. My name is Shine Thomas, we live in Chennai with our two children. In the 2022 onwards we noticed a posture change with our 14 year old daughter, that is, a bend on the back side of her body. First we thought it's just the wrong postures sitting way, so we used to ask her to sit straight. Both our kids were perfectly healthy until then and we never had any issues to make them admitted in any hospitals. This posture problem continued and we considered consulting with a doctor in 2023 Feb 2nd, and they took x-rays, CT scan and MRI (Medical College). Our daughter was diagnosed with adolescent Idiopathic Scoliosis.

We took her to XXXXX hospital to meet the spine specialist Dr. XXXXX. He examined her and informed us that this condition is worsening and it will start to give her serious health issues if not corrected with surgery (vertebral body tethering) immediately. The estimated surgery cost was 21 Lacs. We approached the XXXXX contact person and they assured us that we can get the claim for sure. We proceeded with the surgery and treatment. Just two days prior to the admission we received a message from XXXXX that they cannot give premedical money but we can apply for reimbursement. Surgery was on 21st March 2023. After a month we sent all the required documents to the insurance. They asked us to provide the originals of all medical history, we have sent everything. After a couple of weeks they informed us the request cannot be given as the condition of my daughter is a congenital defect. We tried to explain with her photographs from birth till date to prove that she was a perfect child, the diagnosis and an affirmative letter from the world known spine surgeon Dr. XXXXX.

We submitted sets of documents, endless emails and phone calls, but unfortunately three times XXXXX didn't find it acceptable and rejected our claim. Then we approached Policy Bazaar and quickly they assured their support. The PolicyBazaar team, especially Mr. Rahul Oberoi supported and consoled us in every aspect of the further process. Finally, after a stressful 11 months of surgery, In February 2024 we got our claim successfully. We are grateful to Policy Bazaar for understanding our situation and their willingness to help us to walk through it. Our sincere thanks to all those who were supporting and updating us from Policy bazaar."

Shine Thomas

"Today I spoke with Ankur about my health insurance queries. He solved all the queries in an effective manner. Best part of the conversation is that he explained everything in simple, layman terms. It was a wonderful experience. Great Job Ankur."

Amit Jain

"Mukesh impressed me from our first conversation. His assurance to handle any unforeseen issues and comprehensive insights into my health policy provided me with a sense of security. He promptly shared all necessary information, showcasing his commitment and expertise. I feel confident in having Mukesh as my Insurance Relationship Manager."

Zohan Mariyam

"I am writing to express my heartfelt appreciation for the excellent service provided by your team during my recent term insurance claim process. From the very beginning, the process was seamless and user-friendly. The guidance and support offered by your customer service representatives were outstanding. They were knowledgeable, patient, and responsive, addressing all my queries and concerns with utmost professionalism. The claim submission process was straightforward, with clear instructions provided at every step. The documentation requirements were reasonable, and the online submission portal was efficient and easy to navigate. I was particularly impressed with the timely updates and follow-ups, ensuring that I was kept informed about the status of my claim at all times. The approval and disbursement of the claim were handled swiftly and without any unnecessary delays. This efficiency provided immense relief during a challenging time, and I am grateful for the transparency and reliability demonstrated by your team.

Overall, my experience with Policy Bazaar has been exceptional, and I am highly satisfied with the service provided. I will not hesitate to recommend Policy Bazaar to friends and family for their insurance needs. Thank you once again for your excellent support and service and Special thanks to Ashish Sharma for the strongly support."

"This is an appreciation post for Amit Kumar Shakya regarding Health Insurance Claim request. I had raised claim request few months back, it was rejected earlier. Amit had really helped here and constant follow-ups with the Insurance company and getting the required details. He has helped a lot. Finally, my claim has been settled due to his continuous effort. I would really like to appreciate dedicated claim assistance started by Policybazaar. This has smoothened the process a lot. It is really good for customers taking policy via Policybazaar."

"I got some really genuine service from Aakash Gupta, Policybazaar. Buying an insurance policy was a headache before but Policybazaar has made the experience quite smoother."

Devan

"Thanks Abhishek Sinha for regular follow-ups. I had a reimbursement issue with my health claims. If it wasn't for him it would have been quite a difficult task. Just I am literally amazed by his consistency and ability to help. He took regular follow-ups all by himself and made sure we both were able to solve the issue at hand. This is what customer service looks like. Thanks Abhishek and Policybaazar for such an exceptional service. \* my own heartfelt words here!!!!!! Kudos!!!"

**Shivkant Yadav** 

#### CORPORATE OVERVIEW

#### Amit Singh

"Madira Sen - You have been an absolute delight to work with. Your exceptional customer service skills, paired with your knowledge of insurance products have made me feel valued and supported throughout our interactions. Your prompt responses, proactive approach and personalised solutions have exceeded my expectations. Truly embodies in sense of excellent customer relationship manager."

Vipan

#### Shreya Srivastava



"This is to inform you that recently my wife underwent Hysterectomy & was hospitalised for 3 days. Regarding the cashless claims I called the number on my policy bazaar app. The call was received by Mr. Siddharth who guided us to Ms. Hina Gupta from the cashless department and had a call arranged with her. Ms. Hina on her part answered all my queries regarding the cashless settlement. She was very patient and gave me a lot of confidence while answering all my questions. She also guided me regarding the procedure to be followed and also followed up with me daily till my wife was hospitalised and helped us in getting our claim settled with XXXXX. Because of her professionalism & genuine concern, there was no added pressure on us while my wife was getting treated. My wife Smita & myself we thank Hinaji & all the Policy Bazaar team members for helping us."

Harminder Bahal

"Hospitalization is always worrisome & when you don't have insurance it does increase the financial pressure. However, when you have insurance and there is stress in approval that can be worse. The same was experienced by me, husband of policy holder-Mrs. Ulfat Akshay Kamath. The insurer wanted justification on the reason for admission and until 2 days of admission, there was too much to and fro until the final approval came in. During this period, quite a few representatives of Policybazaar I spoke to and there were quite a few commitments made too. But out of the lot, there was one person who understood my problem of managing a patient in the ICU and a 2-year-old baby in my arms. It was Sanjeet Kumar who took ownership and ensured continuous follow-up not only until the initial approval came in but also until the final disbursement approval. This gesture from Sanjeet assured support during my challenging times. However, my conversation with people I spoke to earlier from Policybazaar did raise a question if we took the right step of taking insurance through Policy Bazaar. But all of those negative thoughts were washed away with the supporting gesture of Sanjeet Kumar. Thank you so much, Sanjeet, for ensuring I was not alone during this period."

**Akshay Kamath** 

"I wanted to take a moment to express my deepest gratitude for the immense help and support you people provided me in getting my medical claim approved. Your dedication and expertise made a significant difference in resolving this matter efficiently and effectively. Rahul & Jatin prompt response to my queries, attention to detail, and tireless efforts truly impressed me. Without your guidance and advocacy, navigating the complex process would have been an overwhelming task. You went above and beyond to ensure that my concerns were addressed promptly, providing reassurance during a challenging time. It is evident that you genuinely care about your clients' wellbeing and work diligently to achieve positive outcomes. Once again, thank you all team for going the extra mile in assisting me with my medical claim. Your contributions have alleviated much stress and allowed me to focus on my recovery with peace of mind. I am truly grateful for your invaluable support. Thank You all!"

Bijendra Kumar

"I am writing to express my sincere gratitude for the exemplary service we received in resolving the health insurance policy of our father with PolicyBazar and XXXXX Health Insurance.

We extend our special thanks to the CEO of Policy Bazar for personally overseeing and giving attention to the matter, which played a crucial role in saving our father's life. The commitment to customer satisfaction demonstrated by your team is truly commendable.

I would also like to acknowledge Mr. Jatin for his dedicated efforts in addressing and resolving the issues associated with Policy No. [XXXXX]. His regular follow-ups and relentless pursuit of a solution were instrumental in bringing this matter to a positive conclusion. The professionalism, efficiency, and empathy displayed by your team throughout this process have not only resolved our immediate concerns but have also significantly increased our trust in Policybazaar. We believe that your continued commitment to assisting individuals in their life-saving issues will undoubtedly make a positive impact on many lives.

Once again, thank you for your prompt and effective resolution of our father's health insurance policy. We appreciate your efforts and look forward to continued association and support from PolicyBazar and XXXXX Health Insurance."

Mr. Balan A's Family

"Kudos to Sambodh Sharma for his exceptional support in expediting my health insurance claim! His expertise and quick responses made the process a breeze. Big shoutout to a true customer service rockstar! Thanks once again Mr. Sambodh Sharma for your help."

Sarika Ghogare

"I am writing to express my sincere appreciation for the exceptional efforts and dedication your employee Rishi Raj Verma has demonstrated in the Cashless Approval of the recent claim. My father's age is 78, and he is suffering from pneumonia. In XXXXXX Hospital, my father was not treating well and I felt to change the hospital. Then I visited XXXXX Hospital. Mr. Rishi Raj Verma helped me in the morning, afternoon and night as well. I was feeling alone and helpless, he sorted all my claim-related issues and got help getting final cashless approval for discharging my father from the hospital. My father has also blessed him to grow in his career. Also after getting this kind of service from Policybazaar, I asked Mr.Rishi Raj Verma to get my policy renewed from Policybazaar only. His commitment to ensuring a smooth and efficient resolution has not gone unnoticed. He gives attention to detail, proactive approach at night as well at 11:30 PM, and has excellent problem-solving skills that were instrumental in navigating the complexities of the cashless claims process. The ability to communicate effectively with all parties (hospital and insurance company XXXXX) involved including me contributed significantly to the positive outcome that has been achieved. The highest standards of professionalism and reflect the positivity of the entire team.

Thank you for going above and beyond in delivering exceptional results. His commitment to excellence is truly commendable, and Policybazaar is fortunate to have him as a valuable member of your organization. He is truly an asset to the organisation. Once again, thank you for your outstanding performance. I look forward to witnessing more of your contributions in the future if required."

"I don't know how I got to know about Policybazaar, but anyhow today I am feeling so blessed to be a part of Policybazaar family. The employees like Jatin Kumar & Sanjeet Kumar, they truly helped me like an elder brothers to get my claims back during my father's GBS treatment. I got the whole amount & I really appreciate their work flow. The employee like Jatin & Sanjeet will always raise Policybazaar name to its designated fame because I strongly remember Jatin was on leave but still he was available for me the whole time whenever I needed him the most.

Thank you Policybazaar for everything. Please accept my above words as a token of appreciation & always try to give your best."

**Ashwin Baniya** 

"Heartfelt thank you to the incredible Linkedin community for your steadfast support on my post. Special appreciation to Mr. Amit Chhabra (CBO Policybazaar.com ) Mr. Varun Batra, Jatin and the devoted team at Policy Bazaar for their swift resolution and cooperation. Happy to share that the initial payment for my father's insurance claim is now released. Kudos to the team for surpassing expectations - sending a team member for a seamless cashless process, a thoughtful message card, and a beautiful bouquet.

Mr. Varun and Mr. Amit assured that now in the future, I won't face any such kind of issue. I won't need to struggle again for the release of further claim amount. They have truly gone above and beyond in their support."

Shristi Shandilya

#### CORPORATE OVERVIEW

#### **Ranidan Bhutra**

"I wanted to take a moment to express my heartfelt appreciation for the outstanding service, which your esteemed Employee Arunima Singh has provided as my younger brother (Aman Singh) health insurance handler. Her proactive approach and diligent follow-ups on my every case have truly been remarkable. Her dedication and commitment to ensuring that my health insurance needs are met have been instrumental in my decision to renew my policy. I am truly grateful for her attention to detail and the personalized care she has extended to me. Her professionalism and expertise have made the entire process seamless and stressfree. Thanks to Arunima once again for your exceptional service. I am truly grateful for all that you have done for me. Keep up the good work for all your customers. In the end I would also like to thank both of you (Amit/ Aadarsh) because the way you have trained your employee is splendid."

**Arun Singh** 

"I am writing to express my heartfelt gratitude for the outstanding assistance you provided during a challenging time for my family and me. Recently, I found myself in a vulnerable situation as I was navigating through the process of processing my father's insurance claim and settling his medical expenses. Amidst the stress and uncertainty surrounding my father's health, your remarkable efforts truly stood out. Your proactive approach and unwavering dedication to resolving our claim exemplified true professionalism and empathy. It was evident from the moment you stepped in that you took ownership of the situation and went above and beyond to ensure a smooth and timely resolution. Your quidance and reassurance throughout the process provided us with much-needed support and comfort during a difficult period. Moreover, your ability to effectively communicate with the insurance company on our behalf and advocate for our needs truly made a difference. Your expertise and genuine concern for our well-being were evident in every interaction, and we are incredibly grateful for your support. Jatin, your exceptional service not only helped us navigate through a challenging time but also left a lasting impression on us. Your kindness, competence, and professionalism have not gone unnoticed, and I wanted to take this opportunity to express my sincerest appreciation for all that you have done for me and my family. Thank you once again, Jatin, for your outstanding support and for going the extra mile to ensure that our needs were met. You have made a significant difference in our lives, and we are truly grateful for your assistance. Your exceptional support reinstated my trust on Policybazaar and their teams support."

Shivam Gupta

"I want to express my sincere thanks for your outstanding support during a very challenging time. When our insurance company let us down, your team stepped in with both emotional support and effective assistance, making a huge difference for my 6-year-old son and me. Special thanks to Mr. Amit Chhabra responded real quick on twitter and Mr. Kamlesh Yadav jumped straight into action. He was constantly in touch with me and this made me feel less disturbed. Your dedication to resolving our cashless claim not only helped us financially but also restored our faith in the value of excellent customer service. We are truly grateful for your empathy, support, and the difference you've made in our lives. Sorry for this delayed email. However, I can never forget your efforts which led to the timely resolution. Thank you for everything."

Madhusudan Eshwaran

"I am thankful for valuable support given by Policybazaar claims Team, Special thanks to Amit Kumar and Mr. Sanjeet and Kamlesh Yadav from PolicyBazaar during my critical time they solved our all problems. When my Mom was hospitalized their service went above and beyond our expectations. Thank you Kamlesh Yadav and Policybazaar claims team for everything. All approvals related cashless, reimbursement and discharge process went so smoothly. At the time of discharge, hospital TPA team said that we have to be in hospital for next 5 hours for discharge approval from insurance company and then only discharge will be given. But Policybazaar team asked us to wait for an hour but in less than 30 minutes we got the approval and discharge, that too on Sunday with all cashless approvals. Thank you so much Policybazaar.com. You are doing great job. No. 1 service provider in India. I will refer everyone to buy Policy from Policybazaar only, especially health insurance. Special thanks to Kamlesh Yadav, Amit Chhabra, Sarbvir Singh, Varun Batra and Sahibjeet Singh."

**Gauri Varma** 

"I am writing this letter as an appreciation note for Iftikhar Ahmad and Raja Hussain for providing us outstanding customer service regarding the settlement of our long pending claim from XXXXX. On my complaint, Iftikhar Ahmad Ji and Mr. Raja took this matter on priority. He kept on regular follow up with the Claim Department team and updated me. With his best efforts, my pending amount was cleared. I am pleased with his knowledge and skills and the way he handled our case. Iftikhar Ahmad for supporting & playing a pivotal role in securing approval within a few hours only. Raja Hussain for clearing doubts and diligently following up with the XXXXX team. From our initial interaction, it was evident that you were genuinely committed to ensuring that my claim was processed smoothly and efficiently. Your prompt responses to my inquiries, clear communication, and willingness to go above and beyond to address any concerns were truly commendable. Your expertise in navigating the complexities of insurance procedures was evident, and I felt reassured knowing that my claim was in capable hands. Moreover, your empathetic approach and personalized attention made me feel valued as a customer. Despite the challenges posed by the claim process, your positive attitude and willingness to assist never wavered, which made a considerable difference in alleviating my worries and uncertainties. Thanks to your efforts, my claim was resolved satisfactorily. Your exceptional service exemplifies the high standards of professionalism and customer care that Policybazaar is known for, and I cannot thank you enough for your invaluable assistance. Please accept my sincere appreciation for your outstanding support throughout this process. Your dedication to ensuring customer satisfaction is truly admirable, and I have no doubt that you will continue to excel in your role."

"I am deeply touched by the support and care Ashishji has shown during this challenging time with my daughter in the PICU. Your unwavering assistance in navigating the complexities of insurance coverage has been instrumental in ensuring that she receives the necessary care without added financial stress.

Your proactive approach to reaching out to the insurance company on our behalf and expediting the claims process is a true testament to your compassion and empathy. Your efforts have not gone unnoticed, and we are immensely grateful for your dedication to helping us alleviate some of the burdens that come with a situation like this. In times of crisis, having a support system like yours makes all the difference. Your willingness to go above and beyond to ensure that our daughter's needs are met is a reflection of your kindness and selflessness. Your actions have brought us comfort and reassurance during what has been an incredibly trying time for our family. We are thankful for your invaluable support, understanding, and relentless pursuit of assistance on our behalf. Your commitment to our well-being has been a source of strength for us, and we are deeply appreciative of all that you have done to help us during this critical period.

As we navigate the challenges ahead, we take solace in knowing that we have you by our side, advocating for us and supporting us every step of the way. Your kindness and generosity have touched our hearts, and we will forever be grateful for your presence in our lives during this difficult time. Thank you from the bottom of our hearts for being a beacon of hope and assistance when we needed it most. Your support has made a world of difference, and we are eternally grateful for all that you have done for us during this trying time."

Chirag

Santosh Sharma

"I am writing to express my sincere appreciation for the outstanding assistance I received from Mohit Sharma at Policybazaar. Recently, I had the pleasure of interacting with Mohit regarding the seamless addition of a new addition to my XXXXX health insurance policy. Before connecting with Mohit, I had been struggling to navigate the process, but thanks to his prompt assistance, the entire procedure was completed effortlessly. Mohit's dedication to his work was evident from the moment he took over the case. He handled the matter swiftly and efficiently, without requiring any follow-up from my end. His professionalism and expertise truly made a difference, and I am incredibly grateful for his assistance. I believe employees like Mohit are a valuable asset to Policybazaar. Their commitment to providing exceptional customer service not only enhances the customer experience but also contributes to the company's reputation and success in the market. I would highly recommend that Policybazaar considers hiring more individuals who embody Mohit's exemplary qualities.

Furthermore, I believe Mohit Sharma deserves recognition for his exceptional service. I would like to suggest that he be given the opportunity to endorse Policybazaar in official advertisements. His positive representation of the company would undoubtedly resonate with potential customers and further enhance Policybazaar's brand image. Once again, I extend my heartfelt gratitude to Mohit Sharma for his prompt assistance and to you for fostering a culture of excellence at Policybazaar. Thank you for your attention to this matter."

**Mahendra** Thorat

"I am Mustafa Sheikh and I had to courier all the documents to XXXXX after that my claim was rejected due to nonsense reason. Then I connected with Policybazaar; his name is Raja Hussain. He helped everything for this claim and experience was super. All credit goes to Mr. Raja Hussain. I think that people like Raja Hussain are the real power of Policybazaar. I am so happy that I cannot explain in words. I am writing to express my heartfelt appreciation for the outstanding service provided by Employee name-Raja Hussain in handling my recent XXXXX insurance claim settlement. His professionalism, attention to detail, and dedication to ensuring a smooth process were truly commendable. Throughout the entire claim settlement process, Raja demonstrated a deep understanding of the intricacies involved and provided clear and timely communication at every step. I am glad that I chose your company. The commitment shown by your company is really appreciable. Once again, thank you for your support."

#### **Mohammad Mustafa**

"It is a very great privilege to have Policybazaar as an insurance agent. You have the upmost customer service skills and dedication to your job. I can't thank you enough for the effort, skill and patience you have shown in dealing with a very trying situation and in taking my family's and my own interests to heart the way you have. Other people should be as lucky as me to have Policybazaar as their insurance agent with as high a degree of competency as you.

I have been involved with Policybazaar Associates since August 2021 when I admitted first time in the hospital due to some illness. It has been a pleasure to work with an agency whom employees personnel that are trustful, knowledgeable and helpful with insurance needs. I am confident that my agent, Mr. Harsh Malhotra & Mr. Kamlesh Yadav will give me accurate sound advice when questions arise. They provides a professional service of skill and integrity that is difficult to find in this era of competition and self-interest. Also, it is great to have a "real person" to consult with when questions arise. I feel fortunate to have found Insurance Centre Associates Like Harsh & Kamlesh.

Thank you so much for your excellent service, patience and consideration of my insurance needs. I hope we can do more business in the future."

**Manish Bhardwaj** 

"I am writing to express my deepest gratitude for the exceptional assistance you provided during my recent claim process with Policybazaar. Your dedication, professionalism, and unwavering support made a significant difference during what could have been a stressful experience. From our initial interaction, it was evident that you were genuinely committed to ensuring that my claim was processed smoothly and efficiently. Your prompt responses to my inquiries, clear communication, and willingness to go above and beyond to address any concerns were truly commendable. Your expertise in navigating the complexities of insurance procedures was evident, and I felt reassured knowing that my claim was in capable hands. Moreover, your empathetic approach and personalized attention made me feel valued as a customer. Despite the challenges posed by the claim process, your positive attitude and willingness to assist never wavered, which made a considerable difference in alleviating my worries and uncertainties. Thanks to your efforts, my claim was resolved satisfactorily. Your exceptional service exemplifies the high standards of professionalism and customer care that Policybazaar is known for, and I cannot thank you enough for your invaluable assistance. Please accept my sincere appreciation for your outstanding support throughout this process. Your dedication to ensuring customer satisfaction is truly admirable, and I have no doubt that you will continue to excel in your role. Once again, thank you for your exceptional assistance. I look forward to continuing my relationship with Policybazaar and would not hesitate to recommend your services to others in need."

"I want to share a recent personal experience that not only reaffirmed my faith in the insurance industry but also shed light on the remarkable dedication and professionalism of individuals within it. This story is a testament to the extraordinary efforts of one person: Kamlesh Yadav.

Last month, my beloved bade Papaji was rushed to the emergency room, where we received the sobering news of his advanced kidney condition, necessitating immediate dialysis. Emotionally overwhelmed, me and my husband found ourselves struggling with the complexity of insurance claim processes. For anyone who had ever gone through the process of TPA lines and faced callous denials, the frustration and helplessness are all too familiar. It was amidst this turmoil that Kamlesh Yadav entered our life. Receiving a rejection email for my claim, citing unfounded reasons, left me disheartened and sceptical of insurance companies. I shared my dissatisfaction during an escalation call with Policybazaar, and that is when Kamlesh Yadav, a senior member of the claims department, stepped in. Kamlesh not only listened attentively to my grievances but also promised to personally oversee my case, ensuring smoother handling of my future claims. His assurance, "Aap bharosa rakhiye, Main hun na" (Trust me, I'm here for you), resonated deeply with me. The ensuing battle with the insurance company spanned 24 hours, yet Kamlesh's resolve never wavered. He transformed his promise into reality, demonstrating that some individuals truly honour their word. Thanks to his unwavering dedication, justice prevailed, and my cashless claim was approved. The reputation of a company often rests on the shoulders of its employees, and Kamlesh Yaday has exemplified at Policybazaar. Despite our limited professional interactions, the impact of his actions on my perspective has been so amazing. I extend my heartfelt thanks to all the senior members from Policybazaar who supported Kamlesh Yadav in ensuring the approval of our claim." Naina Garg

> "I really wish to post this about Policybazaar. My sister had an accidental fall damaging her ligament and a surgery was advised. We consulted few surgeons which took some time. So before hospitalization, when we moved for cashless claim, our claim got rejected with a reason that it was a pre-existing disease. The Insurance Company assumed that it was pre-existing disease as we immediately didn't get her operated. That is where Policybazaar came in picture. After a lot of struggle, our case was headed by Mr. Kamlesh Yadav and Mr. Krishan Chawla. They are a gem of a person, I remember they calling me for all small details, they got assured first that the case was genuine, only then I saw them putting all their efforts and keeping the case in front of the Insurance Company, within a month they got our cashless claim approved. Not only that, they were in constant touch with us from date of hospitalization, surgery and discharge, even post discharge they were involved end to end for pre and post hospitalization reimbursement. We are glad that the case was handed over to them. Honestly, when I came across this television advertisement of Policybazaar wherein they get involved in the hospitalization process of the insured person as a Family member, we shrugged it off assuming it's just another advertisement made more sentimentally to sell their product. But trust me, when the time comes that you have to deal with this entire process with a monetary and mental stress, Policybazaar does stand with you. Thanks, I will refer Policybazaar to everyone for all insurance needs. Thanks."

#### CORPORATE OVERVIEW

#### Nikita

#### **Meenal Morey**

# **Paisabazaar Platform**

As the credit sector continues to evolve, it is expected to play a vital role in driving financial inclusion, economic growth, and development in India, with digitization remaining a key driver of innovation and growth.

India's Lending market, despite its large size, remains under-penetrated. About ₹8.5L Cr of unsecured loans are disbursed while 2.7 Cr credit cards are issued in the country (both on an annualized basis). However, India's household debt to GDP ratio remains significantly low, in stark contrast with developed western markets, thus indicating a large scope of growth.

The acceleration of digitization and the emergence of a new data ecosystem are going to play a pivotal role in expanding the penetration of formal credit. The pandemic, as challenging as it was, served as a catalyst, highlighting the urgent need for robust digital capabilities among major players, including the large banks. India's data-rich ecosystem built over the last 1.5 decades, supported by credit bureaus, Aadhaar, GST, and the Account Aggregator framework, increasingly drive consumer-centric innovation and seamless digital processes. While the lending industry is expected to grow at 12%-13% over the next few years, digital lending is expected to start taking a an increasingly significant share of the pie.



#### **Credit Models in India**

India's fast-evolving retail credit market currently comprise the following major players in the manufacturing and distribution landscape:

- 1. Banks & NBFCs: Banks and NBFCs are directly regulated by the RBI, enabling them to manufacture credit products, and distribute through their own acquisition channels like branch, website, app etc and through partnerships with marketplace, DSAs etc. These institutions offer a wide range of loan products to individuals and businesses.
- 2. Fintech lenders: Fintech lenders partner with regulated entities to offer lending services. They focus on customer acquisition and loan servicing, while the regulated partner provides the necessary capital and bears majority/full of the credit risk. This is enabled through co-lending/FLDG (First Loss Default Guarantee) partnerships.
- 3. Non-credit digital platforms: This model integrates lending services into non-credit digital platforms, such as payment, investment, PFM (Personal Finance Management), e-commerce apps and platforms. In partnership with lenders, transactional data on the platforms is used to assess creditworthiness and show suitable offers.
- 4. Offline distributors: Offline distributors facilitate loan applications between borrowers and lenders. They are typically DSAs (Direct Selling Agents) who work with Banks and NBFCs to distribute their credit products, via their network of agents/ employees.
- Pureplay Marketplace: Pureplay lending marketplaces like Paisabazaar are consumerfacing independent platforms that help consumers compare, choose and apply for the best-suited credit offer(s). The objective of a marketplace is to offer consumers maximum choice, without any unfair bias or prejudice and enable access to credit seamlessly.

To achieve this objective, a marketplace platform

- has partnerships with Regulated Entities (Banks, NBFCs)
- matches borrowers with lenders, basis the borrower's profile, eligibility
- shows offers from lenders in a neutral fashion, without any bias.
- enables the consumer to choose the right offer independently
- works with the lenders to make the application process seamless
- assists the customer through the process of discovery, comparison, application and fulfilment

As the largest pureplay marketplace in the country, Paisabazaar's objective is to continue to meet India's credit needs while promoting financial inclusion. The PB Advantage for the consumer are as follows:

- a wide choice from 65+ partners
- neutral & transparent comparison
- unbiased and right advisory •

 end-to-end assistance throughout the process With strong partnerships in place, we focus on deep segmentation, which enables us to cater to diverse consumer segments - SMEs, Super-prime and Prime, Salaried, Sub-prime, and those New-to-Credithelping promote inclusivity.

Following our overarching motto of being consumer champions, we keep the consumer at the heart of every decision i.e. to provide the "best offer" in the "easiest way". Our key focus areas for long-term growth are:

1. Continue building a consumer-focused, transparent & unbiased platform: Over the last few years, Paisabazaar has been the preferred platform of choice for varied consumer segments for their borrowing needs. The Paisabazaar platform receives over 2 Cr enquiries from more than 1,000 cities and towns across India. And around ~8% of Credit enquiries in India happen on Paisabazaar. Our core proposition is to help consumers find their 'best offer - always' on our platform irrespective of their segment, through our wide and deep partnerships. Industry-first innovations like SmartMatch, offer prioritization, digitalization, and last-mile assistance, backed by our proprietary Technology solutions, Data & Intelligence Stacks, facilitate seamless product discovery, evaluation, and application for consumers.

Disbursals through Paisabazaar have grown at a CAGR of 31% in the last 6 years, while credit cards issuance has grown at a CAGR of 40% over the same period. As Paisabazaar enters the next phase of growth, our business objective would be to consistently grow at 2-3 times the industry growth.

Our strategy will evolve in response to changes in the external environment, but our commitment to understanding and meeting consumer needs will remain steadfast.

2. Build & scale Secured Lending product portfolio: While scaling our unsecured credit business, we will simultaneously prioritize the growth of our Secured Lending business as a key strategic focus area over the next few years. Leveraging our strong brand presence and extensive reach, we have identified vast untapped opportunities in the Secured lending market. We aim to expand our Home Loans and LAP (Loan Against Property) offerings, while also exploring new avenues like Loans Against Car, Securities, and Gold.

Both Home Loan and LAP, particularly, are high growth categories with ₹14L Cr disbursals on an annualized basis. In these categories, our focus is on redefining the secured loans market by creating a strong last-mile network, expanding distribution, and providing consumers with tailored & independent advice and comprehensive end-toend assistance.

By diversifying our offerings, we can build a more resilient business and unlock new revenue opportunities. As secured lending becomes increasingly digitized, we'll gain greater control over customer experiences and enhance overall operational efficiency.

"We see a large market opportunity to build and scale our secured business significantly over the next few years. Our immediate focus area is Home Loans which is a massive market. A brand like Paisabazaar, which has both scale and consumer trust, can disrupt it, through expansion of distribution and building end-to-end assistance. Our goal is to improve consumer experience by being present physically with the consumer, providing the right advice and last mile assistance through what is usually a complex and confusing process for most consumers."



Sahil Arora, Chief Business Officer, Secured Loans

3. Cover market gaps through our co-created strategy & build a healthier business: Since the pandemic, we have been focused on building and scaling a robust array of first-in-market and best-in-class digital products, co-created with our partners. Our co-created products strategy aims to drive sustainable growth and long-term value for the business by introducing innovative products, delivering a frictionless digital experience, establishing a permanent presence in customers' lives, and generating trail revenue stream. By generating trail revenue, we strengthen our backbook, leading to improved business resilience, stability, and overall financial health.

Currently, Paisabazaar's co-created product portfolio includes a credit builder product called Paisabazaar Step Up Credit Card – a credit card along with exclusive credit lines and personal loan products with multiple Banks and NBFCs, enabling seamless access to credit.

As we enter the next phase of growth, co-created products will become a dominant force, driven by their excellence and consumer-centric approach, with Personal Loans and Credit Cards expected to contribute over a third of our business volumes in the coming years. Our trail revenue, primarily driven from these co-created products, is already at 15% of total revenue, contributing to a more robust and sustainable business model.

"Our co-created products strategy is helping us expand the market and build long-term value for the organization. During FY 23-24, we further strengthened our product pipeline by introducing new personal loan offerings in collaboration with partner banks and NBFCs, catering to diverse customer segments. By the end of the financial year, about 25% of personal loan disbursals through Paisabazaar were from our co-created products. We will continue building a comprehensive product suite to meet existing need and segment gaps."



Gaurav Aggarwal, Chief Business Officer, Unsecured Loans

4. Scale India's largest credit awareness initiative: We have been running India's largest credit awareness initiative for the last 7+ years, by offering consumers their free credit reports. Our credit report program has been built on global benchmarks, to help consumers check, track and build their credit score seamlessly. We have partnerships with all 4 credit bureaus in India and provide consumers their credit reports from multiple bureaus almost instantly on our Paisabazaar platform.

About 4.34 Cr consumers from over 820 cities & towns across India have accessed their free credit score on our platform till date, representing over 15% of India's active credit score consumers, according to our management analysis.

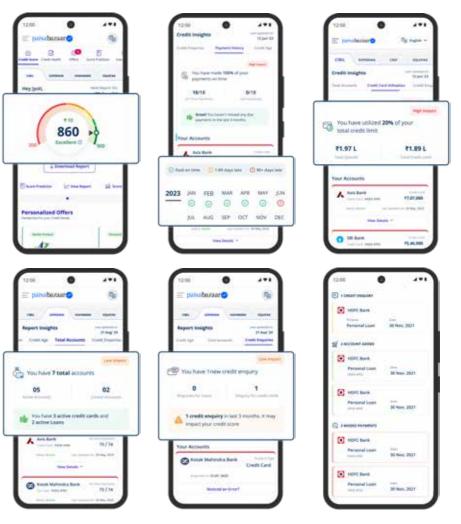
We are the sole provider in the financial services market to offer consumers their free credit report in regional languages, in addition to English, catering to a broader audience. Today, a consumer can download his credit report from Paisabazaar in Hindi, Marathi, Kannada, Tamil, Bengali and Telugu. By providing consumers access to their free credit report in their preferred language, we aim to deepen the understanding around credit and take it beyond metros and Tier 1 & 2 cities.





We not only provide easy access to credit reports, but also help consumers build their score, by offering them key insights and advice through our credit improvement service. A key focus area for us is to continuously engage with our large consumer base

### **Credit Insights**



### **Recommendations to maintain a high score**

E pendezar O Remen	Annual Concepts
Welcome, Karleen	1
Download your Credit Health Report for premium benefits	Whith Dargel is the last 5 metho
<ul> <li>In Depth account level projects</li> <li>Easy receipting for any researd payments</li> </ul>	
Actionalisti insegnat za masezar a nejn konv Nj slotog se vermal jela ajno u Distance al tarveza.	• Internet internet
Continue This words after 16 day the black Lanced anything ()	Reserved and the
Keep track of any major changes to your Credit Report for extinct insuring if ny sequence along in our well gradies.	Contraction

#### CORPORATE OVERVIEW

acquired through the free credit score platform. We aim to enhance consumer engagement, build lasting loyalty, and continue to be the preferred destination for consumers seeking credit solutions.



"We are very proud to have built India's largest credit awareness initiative where we have impacted millions from across Bharat. Today, about 15% of India's credit active population are Paisabazaar consumers. Our objective is to not only keep our massive consumer base informed about credit but also to support their long-term financial health and credit wellness. To achieve this goal, we are developing a suite of innovative features, including a score simulator, a loyalty program, and a PFM tool built on top of Account Aggregator layer, to foster deeper engagement on our platform and support our consumers' journey towards a better credit and financial health."

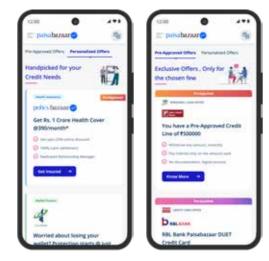


Radhika Binani, Chief Product Officer, Paisabazaar

5. Cater to consumers across segments through wide and deep partnerships: As a pure-play marketplace platform, our core proposition lies in providing a wide array of relevant options from different lenders to consumers based on their profile, specific needs and preferences, transparently communicating all key information on offers, and enabling consumers to compare and choose effectively. One of our biggest strengths, as a platform, is our ability to provide consumers with maximum choice along with best-suited solutions. This also helps our consumers choose the 'right lender' and 'right offer.

From a lender's perspective, this ensures only eligible consumers reach them, which enhances their operational efficiency. We have been working with our partners to address consumer need gaps to create a more responsible lending ecosystem and strengthen transparency, standardize processes and bring in more consumer-centricity through digitization and seamless consumer experience while accessing credit.

As a marketplace, our end-objective is to add genuine value to varied consumer segments coming to our platform, and help bring inclusiveness.



6. Drive superlative & seamless customer experience through end-to-end digitization: We, at Paisabazaar, have always advocated the importance of making loans end-to-end digital for consumers, with completely paperless and presence-less processes. Since inception, building digital processes, through deep integrations with partner banks and NBFCs, has been a key focus area. The pandemic and the resultant lockdown gave the much-needed impetus as large lenders increased their focus on digital acquisition with end-to-end digitized journeys.

Our Paisabazaar Stack - a stack of capabilities that facilitates end-to-end digital solutions for loans & credit cards - has been at the center of our digitization efforts. Paisabazaar Stack is an innovative industry-first initiative to simplify the lending process for consumers and has added to the operational efficiency of lenders.

Deep integrations with leading partner banks and NBFCs have enabled consumers to avail personal loans from the Paisabazaar platform seamlessly, with disbursals taking place within 24 hours and in some cases within 30 minutes. Paisabazaar Stack disrupts the personal loan journey not only at each stage of the loan process but also from the time the customer begins to think about the need for a loan. This includes the core processes. activities, and whole digital readiness, both at the lender and customer's side, to support the adoption of digital initiatives across all parts of the lending process.

Through Paisabazaar Stack, we have integrated multiple partner journeys on the Paisabazaar platform, making them end-to-end digital offering consumers a seamless digital experience and enabling them to access credit through completely paperless and presence-less processes. Today, 75% of credit cards are issued and over 50% of loans are disbursed through end to end digital processes on Paisabazaar.

"The credit card market is undergoing a transformative shift, driven by increasing financial literacy and awareness around cards, along with rising income levels and increased financial inclusion. Paisabazaar strives to remain at the forefront, leveraging our capabilities around product, technology and data analytics, to curate personalized and accurate card offers, matching lifestyle, need, spending pattern and eligibility of each consumer. We are also focussed on deepening our integrations with the credit card issuers, through seamless customer journeys. Today, over 75% of the cards issued through Paisabazaar are done via delightful end-to-end digital processes."



#### Rohit Chhibbar, Chief Business Officer, Credit Cards

7. Continue investing in Brand: Through sustained investment in the brand over the years, Paisabazaar is now one of the India's most recognized and popular financial services brands. Pioneering the free credit score initiative has been our most significant brand undertaking. Through consistent and ongoing brand efforts, we have been able to dominate the free credit score market, making it a key entry point for consumers to engage with Paisabazaar.

Through strategic TV advertising, especially during cricket matches, we've successfully reached a vast audience and made our brand a household name in India. We advertise for more than 200 days in a year on chosen National Media Channels across multiple genres (News, GEC, Sports & Entertainment).

To strike familiarity with our audiences, we employ popular celebrities like Tusshar Kapoor, Dino Morea, Shweta Tripathi, Naveen Kasturia, Sharib Hashmi, Zayed Khan & RJ Naved as part of our Long form content.

#### CORPORATE OVERVIEW

At the heart of Paisabazazaar's communication strategy lies a multi-channel approach designed to both engage and resonate with a diverse audience. Our TV campaigns are strategically crafted to balance transactional advertising to keep the business on track and in parallel help in maintaining strong brand presence by breaking the clutter in the world of sameness. This dual focus ensures that while we drive immediate consumer action, we also reinforce our brand's identity and values in the minds of our viewers.

Our Loans & Cards communication revolves around the central idea of choosing 'Sahi Tareeka' when it comes to taking Loans or Credit Cards. For the Credit Score program, we have always played the role of the category builder where we inspire people to check their Credit Scores regularly by communicating that 'Credit Score check - Aadat Achhi Hai' (Checking Credit Score is healthy Habit).

In the digital realm, we leverage long-form films to foster deeper emotional connections with our audience. Our Core brand philosophy 'Paison Se Badkhar' is all about connecting with consumers at large through engaging storytelling. Our intent from such communication is to establish Paisabazaar as a financial companion who is there for you to fulfill your aspirations and dreams. By creating compelling and authentic content, we aim to nurture brand love and keep our brand at the forefront of people's minds. Our digital narratives are mostly based on true stories and insights & are designed not just to inform, but to inspire and engage, facilitating a lasting relationship with our consumers. Our latest (5th in a row) brand film 'Aawaaz' is another step in this direction.

Paisabazaar's communication strategy is designed to build a dynamic and enduring relationship with our consumers, balancing immediate engagement with long-term brand affinity through a thoughtful blend of television and digital content, rooted in real customer insights.

"Our communication strategy is focussed on a multi-channel approach that balances awareness, engagement and brand affinity. Our goal is to bring Paisabazaar into every Indian household by leveraging impactful TV campaigns, creative narratives, and razor-sharp targeting, ensuring our marketing messages are both personal and relevant, while optimizing our marketing efficiency and conversion rates. Our consumer-centric content strategy ensures that individuals have access to the knowledge they need to make smart decisions about loans, credit cards, and credit scores, promoting financial literacy and empowerment."



Sachin Vashishtha, Chief Marketing Officer, Paisabazaar







#### **Unlocked Awards**

Gold – Best Video Marketing Campaign Gold – Best financial content Gold - Best fiction content



### **Inkspell Social Stars**

Gold – Best Long Form Content Gold – Best Viral Marketing Campaign Gold - Best Fiction Content Gold – Best Financial Content



Best Motivational Content on Social Platforms

**Best Fiction Content on Social Platforms** 

Inkspell India Content Leadership Awards



#### Gold – Best Viral Video, Afaqs Marketer's Excellence Awards

Gold – Best Branded Campaign Digital, Afaqs Brand Storyz Awards

#### CORPORATE OVERVIEW

#### Our brand initiatives have resonated deeply with the public, earning us widespread acclaim & prestigious awards.



#### **MCube Awards**

- Gold Best Branded Content
- Gold Best Online Commercial
- Gold Best Viral Marketing Campaign



#### **Impact Digital Influencer Awards**

Best Use of Social Media Best Use of Storytelling



### E4M Health and Wellness Marketing Awards

Gold – Best Social Media Campaign Gold – Best Use of Storytelling



#### Economic Times Awards

Silver – Storytelling, Economic Times Shark Best Branded Content, Economic Times Digiplus Awards



#### Zee Kyoorius Creative Awards

Baby Elephant – Branded Content & Entertainment





### **E4M Primetime Awards**

Gold – BFSI Category

Gold - Best Television Advertisement Gold - Best Use of TV to Create Brand





- 8. Leveraging technology to
  - delight the consumers & giving them a secure platform
  - empower employees

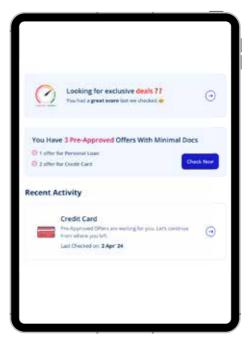
"As a consumer-focused business, at the heart of our platform lies scalability and top performance. designed to offer a seamless and delightful experience to each consumer visiting our platform. Using cutting edge technology and digital infra like Account Aggregator, our objective is to offer personalized and integrated solutions to consumers. Using our Paisabazaar Stack, we continue to deepen partnerships by building end-to-end digital journeys. We are also working with various ecosystem players to build innovative fraud detection models, in our endeavour to help create a safer credit industry."



Mukesh Sharma, Chief Technology Officer, Paisabazaar

#### Technology To Delight Consumers Through Innovation & Security

Consumer Delight using PBGUC: Through Paisabazaar Global User Cookie, we personalize offers for repeat visitors, based on their transaction history, profile and behavior. This also enables us to provide a seamless experience to consumers, by fetching relevant and best-suited offers, pre-filling details during the user journey thereby easing access to credit.



Consumer Delight using PB Assist: It is an industry-first AI-assisted Credit Advisor, that aims to simplify a Credit Score Report and also help users improve their scores. Part of our credit advisory services, the chat-based advisor is powered by cutting-edge artificial intelligence, some proprietary algorithms and Chat GPT 3.5. PB Assist offers a comprehensive view of an individual's credit history, presenting insights that empower users to manage their finances more effectively and improve their credit scores.

PB Assist leverages predictive analytics and pattern recognition to provide detailed reports on credit history, including loan details, credit card information, and repayment patterns. This tool not only simplifies access to critical financial data but also forecasts future financial behaviour and identifies potential risk areas, aiding users in making informed decisions swiftly.

Consumer Delight using Sales Chat: We employ a whatsapp-based chat ecosystem which connects advisors, relationship managers and consumers on a shared chat. This helps in easy engagement and connectivity, without compromising on consumer's data.

Using this, a sales advisor can communicate with consumers without knowing the consumer's mobile number or exposing his own mobile number. The ecosystem is built on top of whatsapp

#### CORPORATE OVERVIEW

API and is completely secure. Consumers can now effortlessly reach out to Paisabazaar advisors on WhatsApp, anytime they need assistance, with the entire conversation taking place within a secure, Paisabazaarcontrolled ecosystem, and not on individual devices.

Security using Data Nexus: From a data governance perspective, we use a homegrown platform known as Data Nexus, which meticulously monitors and governs data access across the organization. Data Nexus not only ensures stringent compliance with internal data policies but also enhances visibility and control over data flows within our systems. By centralizing and standardizing data governance practices, it enables us to maintain high levels of data integrity and security while facilitating seamless collaboration and decision-making processes across teams. This initiative is another step in our commitment to follow robust data management practices.

Security using API Shield: We have also built an API shield - our internal state-of-the-art solution to protect all services, endpoints and APIs, through real-time observability, helping detect any anomaly on the platform, preventing unauthorized access and cyber attacks.



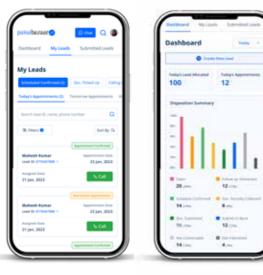
We also employ Akamai's NeoSec tool, to monitor and analyze the behavior of APIs in real-time. This observability helps in identifying anomalies like impossible time travel, detecting potential security threats such as unauthorized access attempts or abnormal API usage patterns. It facilitates comprehensive analysis of API traffic by capturing and analyzing data at various levels from individual API requests to aggregated traffic patterns.

Today, we do a continuous detection of security threats by leveraging real-time analysis capabilities. We continuously monitor API traffic for suspicious activities or deviations from normal behavior, enabling prompt detection and response to security incidents. This proactive approach helps in minimizing the impact of potential breaches and ensures that security defences are adaptive and responsive to evolving threats.

#### Technology to Empower employees

GridGo: It is an in-house superlight app for our feet on street advisors. Designed with a keen focus on enhancing efficiency and connectivity. GridGo consolidates essential functions into a single platform, empowering our sales teams to seamlessly engage with consumers, manage leads effectively, and track application statuses in realtime.

With GridGo, we aim to streamline operations, reduce response times, and strengthen productivity. This app equips our team to deliver superior customer service while on the field. As we sharpen our focus on secured loans, GridGo will be instrumental in driving our commitment to operational excellence.



Power Dialer: Our sales team, which helps consumers through the borrowing journey, now uses a power dialer, automating and accelerating workflow. The added efficiency ensures that Paisabazaar advisors spend more time engaging with consumers and less time on repetitive tasks, significantly boosting productivity.

#### AI-based call compliance and quality assessment:

We have developed an advanced AI-based model to enhance the quality and compliance of sales interactions with consumers. This innovative system, based on DeepSpeech model, utilizes an in-house Voice-to-Text model to accurately transcribe sales calls into text format. Once transcribed, the AI conducts a sophisticated sentiment analysis across 25 key parameters, carefully evaluating various aspects of the conversation.

These parameters include critical factors such as compliance with organizational policies and data control standards, along with customer satisfaction indicators and the effectiveness of sales pitches. By analysing these dimensions, the AI model identifies deviations from established policies and benchmarks, highlighting areas where improvement or corrective action may be necessary.

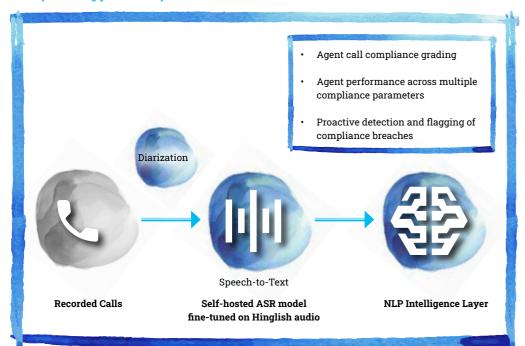
This capability not only ensures that sales interactions meet stringent quality standards but also provides valuable insights into customer sentiment and compliance risks.

As we continue to deepen our influence on the online landscape of credit space, our leadership in the digital arena has been acknowledged through esteemed awards like:

#### India FinTech Awards







#### **Consumer Testimonials**

Our customers serve as testament to the value proposition we offer, demonstrating their satisfaction with the solutions we provide.

"I am very happy and satisfied with the excellent service provided by Atiwal Singh Parmar towards my early OD - BT through Personal Loan disbursal from XXXXX Bank. I would like to mention that Atiwal has excellent process and finance knowledge and knows the product very well. He is very cool and composed in his approach and I found him to be patient in hearing and understanding my need and thereby providing me with the best financial solution. He is clear in his communication which is also an excellent trademark of a financial salesman / consultant. I would highly recommend Atiwal and would rate his interaction and service 10 upon 10. I wish Atiwal all the best in his career and I am sure that he would carry on his journey with the same zeal and freshness. I am sure that Atiwal would be an asset to any organization. I also take the opportunity to thank and wish Team Paisabazaar all the best for the future."

Saurov Jyoti Bora - Personal Loan, Assam

"Thanks a lot for helping me with balance transfer of my home loan with required top up and attractive rate of interest. I wish to place on record my sincere appreciation and gratitude for your support and guidance during the entire process and help given for speedy and satisfactory resolution of all issues faced. Thanks a lot for helping so much."

"This is to bring to your attention about my conversation today with Diksha. It was an extremely knowledgeable conversation. She clarified all my doubts and brought new things to my attention about my Cibil Score. She patiently heard all my queries and answered them, even though I asked a couple of questions again. She is an asset to your organization and thank you for all the help provided."

Alok Gupta - Credit advisory, Mumbai

"I wanted to take a moment to express my sincere gratitude for the exceptional service I recently received from Sagar Roy who provided assistance that went above and beyond my expectations, and I felt compelled to acknowledge his outstanding efforts. He helped me to understand how I can improve my credit score and helped me to resolve my other concerns swiftly and efficiently, making my experience with your company both pleasant and satisfactory. Please extend my thanks to Sagar, and know that his efforts have made a positive impact. Thank you once again for the excellent service."

Amit Rana - Credit advisory, Dehradun



#### CORPORATE OVERVIEW

"I want to extend my appreciation to Ms. Astha who was really very helpful and listened to my issues and guided me on how to resolve it. I have never spoken to such a kind, well-spoken and knowledgeable employee like her. She deserves a pat. Astha is an asset to your company and am sure she will keep up the reputation of the companies where she works.

Paisabazaar should be proud of her."

Vinod - Credit advisory. Bengaluru

Shruti Bhagat - Home Loan

"I'd like to compliment one of your employees, Ravi Mandal for the excellent service he provided me last week. Ravi Mandal helped me to sort out my account after I discovered that there had been one negative account made from it a few weeks ago. I have always been pleased with the service I receive at your Paisabazaar. However, Mr. Ravi Mandal professionalism and ability to get to the bottom of the situation quickly exceeded my expectations. Within some minutes, he was able to verify the fraudulent charges to my account and guide me the process of having my account corrected. Such a commitment to great customer service is to be commended. I can be sure that I will continue to do this service of credit plus."

> Ranju Kumari - Credit advisory, Patna

"I am writing to express my sincere appreciation for the outstanding service provided by Rizwan during my recent experience with your organization. Throughout the process of applying for and securing my loan, Rizwan consistently went above and beyond to ensure that I received exceptional assistance and guidance. His dedication and commitment in helping me navigate through the complexities of the loan approval process were truly commendable. Despite the challenges we faced, Rizwan remained proactive and accessible, always willing to address any concerns and provide clarity whenever needed. His professionalism and attention to detail made a significant difference in my overall experience. I felt reassured and supported knowing that Rizwan was actively involved and genuinely invested in helping me achieve my financial goals. Their (sic) proactive communication and willingness to accommodate my schedule further demonstrated his commitment to delivering excellent customer service. I believe that Rizwan exemplifies the values and standards of your organization exceptionally well. Their (sic) efforts have undoubtedly left a positive and lasting impression on me, reinforcing my confidence in your services. His words to me really gave me assurance "Sir jab mai koi file ki responsibility leta hu to Mai ensure karta hu ki customer ko disappoint na karu". Once again, I would like to extend my gratitude to Rizwan for his outstanding service and dedication. He is a valuable asset to your team, and I am grateful to have had the opportunity to work with them. I look forward to continuing my relationship with your organization based on the positive experience I have had."

#### Mayank Mishra - Personal Loan

"I would like to send my appreciation to your colleague Mohammad Ali for helping me to secure the personal loan from XXXXX Bank. To start, I was just exploring the offers in the Paisabazaar app. He was the first to call me, explain to me the benefits and clear all my doubts around the process, procedures. He patiently addressed all my queries, cleared all my doubts and ensured I could trust your organisation to proceed further. Also, during my interaction with you XXXXX loan staff, he helped answer all my queries, coordinate with the bank staff and help me till the disbursement (sic). I appreciate his dedication and going extra mile to help me through this process."

Sikander - Personal Loan, Bengaluru

"I wanted to take a moment to express my sincere appreciation for the outstanding service I recently received from your team. I was pleasantly surprised by the prompt response and the attention my issue received I have received Amazon Voucher. Not only was my problem addressed swiftly, but it was also handled with the utmost professionalism and care. The fact that my issue was resolved on a priority basis truly exceeded my expectations. Your team's dedication to ensuring customer satisfaction is commendable and sets a high standard for customer service. Thank you once again for your outstanding service. I look forward with you."

Sadashiv Gutte - Personal Loan, Pune

"This is the feedback or happiness quotes from my side towards your team for providing excellent services to the customers like me. Recently, through Paisabazaar, I have got chance to get personal loan through Mr. Shubham Kumar. His way of addressing and understanding the customer's needs was outstanding. He has done a commendable job to get approval of my personal loan. I would like to express my sincere admiration for Shubham's outstanding efforts in the workplace. I appreciate everything that he has done over the past several days since I have applied for personal loan. The professionalism of Mr. Shubham was outstanding. I wish you and Mr. Shubham a great success and a bright future ahead. Thank you once again for all your support."

> Rajendra Kumar Shakyawal -Personal Loan

# **New Initiatives**

### **PB** Partners

PB Partners is a platform for independent sellers of insurance. It is based on a B2A2C (Business to Agent to Consumer) approach. Our PaaS (Platform-as-a-Service) offering provides insurance agents with a single app to sell a diverse range of products from multiple suppliers, enhancing their sales experience.

Benefit to Insurer Partners



- Insurer partner deals with one entity instead of multiple agents
- Centralized billing/ servicing and payments
- Access to PB Partner's vast agent network
- partners

"PB Partners thrives on the strength of our collaborations. Our dedicated partners are the driving force behind our mission to revolutionize India's insurance industry. By leveraging advanced technology, our partners play a crucial role in reaching underserved and remote areas, bringing essential coverage to those who need it most. Together, we work to open new markets, connect with diverse demographics, and provide personalized solutions. Our commitment to innovation and excellence helps streamline processes, reduce paperwork, and enhance claims settlement. At PB Partners, it's the power of our partnerships that fuels our growth and ensures a brighter future for everyone."

Our platform harnesses technology to simplify research, issuance, and customer management, reducing costs associated with traditional brick-andmortar models, and prioritizes partner experience,

#### CORPORATE OVERVIEW

#### **Benefit to Network Agents**



- Higher earning avenue: Larger range of Insurance products, cross-sell opportunity
- App and web application for quick policy issuance & postpurchase lifecycle management
- Upskilling & training sessions
- Industry first payout system for On-demand-payout to the





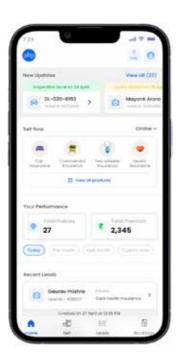
- Personalized offerings from the agents
- Trust: of PB Partners / Policybazaar
- Legacy services and support by Policybazaar at the backend



Dhruv Sarin, Chief Business Officer, PB Partners

leading to increased seller satisfaction, loyalty, and productivity. Building on our expertise in technology integrations and servicing gained from Policybazaar, we have successfully replicated seamless, end-toend digital journeys with our insurer partners. We have a unique on-demand payouts mechanism and a wholesome mobile application for our partners (with deep integrations with messaging platforms like Whatsapp for ease of business operations).

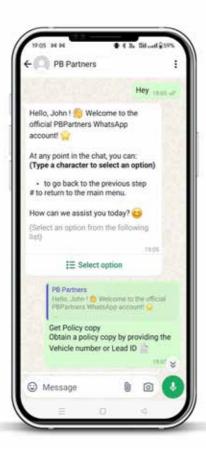
We offer motor insurance, life insurance, health insurance and commercial lines insurance products. PB Partners has the highest proportion of non-motor business in the industry.

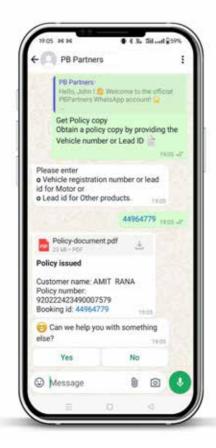


Our mission at PB Partners is to bring insurance to the underserved regions of India, especially tier 2 & 3 cities, the 'Real Bharat', by empowering a large force of career agents. We have a presence in 18k pincodes out of 19k pincodes in the country. As of quarter ended March 31, 2024, Tier 2 & Tier 3 cities contributed 76% of the business, thereby indicating a rapid acceptance & further scope of growth. The business is split at 44%, 19%, 26%, 12% for North, West, South and East zone of India respectively.

Our app is designed in a way to aid training & simplify consumer lifecycle management for our sellers. It includes self-help features to facilitate quick endorsements, cancellations & refunds. It also has an in-built "Need Analysis" tool and a "Product Recommendation Engine".

Service request on the phone - Get Policy

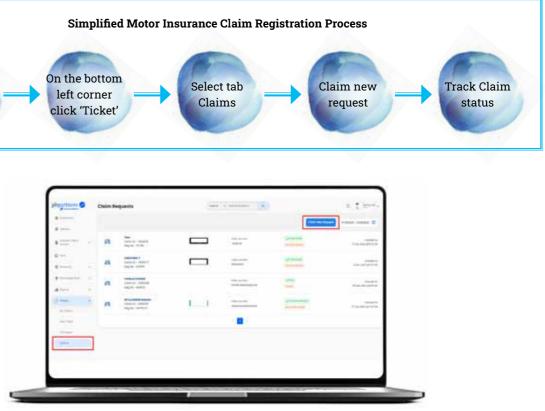




Service request on the phone Motor renewals - One click pay







We have developed Experience Centres to offer training, development & upskilling opportunities to our seller partners to keep up with evolving insurance landscape.


- Aarambh A training program for newly recruited Agency Handbooks - A handbook carrying partners at Experience Centers on Primary BU and information on Product & Process for Employees Cross Sell Opportunities for Life, Motor & SME BU
- Saksham An exclusive virtual training program for On Demand Training
- Paathshala Exclusive 74 Physical Pathshalas conducted at different locations across the country

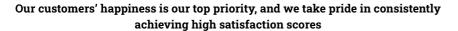
#### CORPORATE OVERVIEW

In the year ended March 31, 2024, we launched an innovative tech-based initiative SVRM (Secondary Virtual Relationship Manager) to provide the operational support required by our partners. This also frees up the bandwidth of our Relationship Managers, who can now dedicate their expertise to business sourcing & partner onboarding while the SVRM manages all operational tasks, driving exceptional efficiency and effectiveness in our processes.

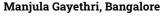
- Gurukul – An exquisitely crafted training Program for Relationship Managers to bridge the knowledge/value Gap via Residential and Online Nesting Sessions
- Ignition An all Star Gathering at 24 cities of India to engage the Top 20 Partners

#### PB Partners received many accolades during the year.





My experience with PB Partners has been nothing short of incredible. The PB Partners platform is exceptional, offering the most extensive product line in the industry. They provide the highest payouts and dedicated RM support, making the entire insurance selling process seamless. The PBP mobile app is top-notch, ensuring a smooth insurance selling journey. I can sell insurance policies without any tedious paperwork, saving time and simplifying the entire transaction process. Since partnering with PB Partners, my earnings have multiplied significantly. PB Partners has truly transformed my business. The leadership team has been incredibly supportive, guiding us every step of the way to maximize our insurance business and earn substantial commissions.





#### Stars of the Industry

CEO of the year 2023

Award for Marketing Communications B2B 2023

#### **Confex And Awards**

Bangalore Chapter-Best Learning Program of the Year- 2023

Best B2B Mobile App - 2023

World Marketing Conference - Financial Services Marketing Awards

**Financial Services Marketing Awards-**Dream Company to Work For 2023

**Customer Service Excellence Awards 2023** 



myself as an agent. Vellanki Sai Abhishith, Vijayawada

Joining PB Partners as an SME insurance agent has been a game-changer for my insurance business. Their comprehensive training programs like Saksham, Aarambh, Utkarsh have empowered me to serve my clients more effectively. The support team at PB Partners is always just a call away, ready to assist with any query or challenge. Being a part of PB Partners feels like being part of a professional family that genuinely cares about my growth and success. I highly recommend PB Partners to any insurance agent looking to elevate their career!

Geeta Sharma , Gurugram



Partnering with PB Partners has been an extraordinary journey in my career as a life insurance agent. Being associated with PB Partners has not only boosted my business but also reinforced my reputation as a trusted advisor which helps me in expanding my client base all over India. I am proud to be part of a company that values integrity, customer satisfaction, and professional growth. Recently PBPartners started an exclusive Loyalty Program , industry first of its kind reward based program, offering lucrative earning opportunities. Apart from that training initiatives in the form of Saksham and Gurukul taken by PBPartners is also mind blowing! Mukul Chaturvedi, Jaipur

What truly sets PB Partners apart is their commitment to excellence and continuous innovation. The regular updates and industry insights keep me ahead of the curve, allowing me to offer the best health insurance advice to my clients. I am very happy to be associated with a brand like PB Partners. I have been associated with PB Partners for the last 3 years, and working with such an amazing organization has been a pleasure. Nisha Kumari, Patna

#### CORPORATE OVERVIEW

I joined PB Partners on December 19, 2022, and began doing business immediately. It has been a fantastic experience from the start. I regularly interact with both new and existing clients, providing them with the best quotes for their car insurance renewals with the dedicated RM support of PB Partners. The quotes are instant, competitive, and offer a wide range of options, which is extremely helpful to boost my insurance business

PB Partners provides excellent branding materials and instant quotes, allowing me to share accurate information with my clients quickly. The brand name of PB Partners, or PolicyBazaar, in the general public makes it easy to introduce





## **PB** for Business

"PB for Business" caters to companies across the segments starting from start ups, small & medium enterprises to large corporate businesses for their insurance needs - for a robust safety net, ensuring unparalleled protection and peace of mind. Our client-centric and consultative approach guarantees that clients receive customized advice and integrated solutions from a single source. This holistic service model not only simplifies the insurance process but also strengthens financial security.

We offer products which include both employee benefits as well as non-employee benefits.

#### **Employee Benefits**:

- Group Health Insurance
- Group Personal Accident Cover
- Group Term Life Insurance

#### Non-Employee Benefits:

- Marine Insurance
- Property Insurance
  - Fire & Burglary Insurance
  - Office Package Policy
  - Shop Owner Insurance
- Liability Insurance
  - Professional Indemnity for Companies
  - Workmen Compensation
  - Cyber Risk Insurance
  - **Directors & Officers Insurance**
  - **General Liability**
  - **Professional Indemnity for Doctors**
- **Engineering Insurance**
- Contractor's All Risk •
- Erection All Risk
- Contractor's Plant and Machinery

"We built "PB for Business" grounds up from zero about 3 years ago to become one of the fastest growing brokers in this space today. This business requires a robust and enduring team, and we have built it on the foundational principles of PB Fintech's culture of autonomous teams, operational freedom, and an organization-first mindset, ensuring continuity beyond current leadership. This year, we formed a dedicated advisory board for 'PB for Business', comprising seasoned professionals with over 30 years of experience in PSUs, bringing a wealth of technical and business expertise in corporate business. In an otherwise commoditized space, we're pioneering a unique path by emphasizing innovation and distinctive services that set us apart, positioning us to build a sustainable corporate business rooted in the core PB Ethos, with ambitions to become the market leader."

The app is well designed to facilitate access to the entire suite of employee benefits on one single platform to both employers and employees.

Customer Journey Platform: Our direct user interface allows corporate clients to seamlessly compare and purchase corporate insurance policies online. This platform simplifies the decision-making process by providing a comprehensive view of available options and enabling straightforward policy transactions.

HR Portal: This robust tool facilitates efficient employee insurance enrolment and management. It offers Human Resources departments real-time access to critical policy information, including member data, claims management information systems (MIS), contribution deduction statements (CD Statements), and endorsement details. This visibility ensures effective oversight and streamlined administration of employee insurance benefits.

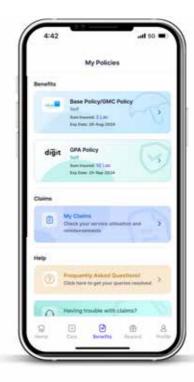
	154.4		220211.044	84.57	
·		2.1	- 13 K		ALC:
		-	- 0=	-	100
	0		1	100	
*			: Om	-	
		-			-
	-	13			1.1
	-				

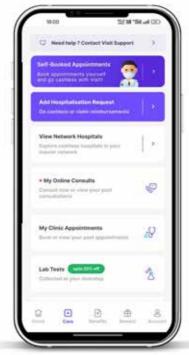


Sajja Chowdary, Head, PB for Business

**Enrolment Portal:** Designed to simplify the insurance onboarding process, this portal allows employees to verify and update their insurance details as needed.

**Employee App:** The Employee app enhances the healthcare experience for organisations by optimising medical costs and providing a personal healthcare assistant. It supports employees with healthrelated queries and offers a telehealth platform for consultations with healthcare specialists, thereby improving accessibility and convenience in managing health care needs.





#### CORPORATE OVERVIEW

WhatsApp Bot: Our WhatsApp Bot provides instant support and information through a familiar and widely used messaging platform. It enables users to quickly access answers to their queries, receive updates, and interact with our services in a userfriendly manner.

IT's nice to a	Gupta. 👼 i-meet you! I am your roxided to Policy Baz ar I can assist you w	vienceal caser from th your
×	Select Services	
Health E-Car	5	C
Claims		C
Consultation		C
Order Medic	nes	C
Enrollment P	ortal	C
Network Has	pital	C
Policy Benefi	te .	C

Our extensive network is strategically positioned across multiple cities and tiers, underscoring our commitment to comprehensive national coverage. Our key offices are located in Chennai, Mumbai, Pune, Hyderabad, Gurgaon, Noida, Jaipur, and Bengaluru.

The corporate insurance market is both expansive and dynamic, with an estimated value of ₹80k Cr, presenting substantial growth potential. Our strategic positioning and effective outreach have enabled us to capture a notable share of this market. Currently, our premium turnover stands at ₹900 Cr, reflecting our significant presence. We have established a footprint in all Tier 1 cities and over 700 Tier 2 and Tier 3 cities, and we are continuously working to deepen our market integration and expand our share.

#### **Consumer Testimonials**

"Our profession is considered sacred until something unfortunate happens despite our best interests and that is when we realise that even we are susceptible to legal hardships just like any other profession. Professional Indemnity Insurance is very crucial in our field; it keeps us protected from potential legal and financial implications. When I was recently thinking of buying a Professional Indemnity Insurance, I got know about Policybazaar for Business and that they were offering this insurance. Policybazaar has always been a one-stop solution for any form of policy. I got in touch with the customer support team. They personally helped me understand Professional Indemnity Insurance and why it's important for me. They allowed me compare options from multiple insurers and that helped me choose the best plan for me. I wanted coverage against any indemnity and legal expenses from any unforeseen circumstances which might occur during surgeries or treatments. After I bought the insurance, I was appointed a dedicated Relationship manager to whom I could reach out at any point for my insurance needs. After I bought it, I shared it with my friends and eight of my friends also bought it within the week. In the ever-changing world of healthcare, having Policybazaar for Business as my insurance partner definitely adds some assurance to my practice."

Venkatesh Dasari - Orthopedic Surgeon; **Professional Indemnity Insurance** 

"It was a great choice for us to choose Policy Bazaar. The onboarding was so smooth, and our RM Ms. Riddhi Guleria was patient enough to help us with any kind of issues. She would assist us very patiently and would clear all of our doubts and handled our case with utmost professionalism. She was so polite, that it created an aura of comfort zone for us to connect with her, every time we had a problem. Thank you Team Policy Bazaar, and especially Ms. Riddhi, for the smooth functioning right from assistance in booking the policy, to onboarding and further to completing every small transaction involved, you have made it very easy for us."

> Akshyat Garg - Stone Fabrication and Manufacturing Industry; **Marine Insurance**

"I wanted to take a moment to express my sincere appreciation for the excellent service you provided me during my recent experience with Riddhi. Your professionalism, knowledge, and attention to detail were truly outstanding, and I cannot thank you enough for your help. From the moment I first contacted you, you were responsive and helpful, answering all my questions and providing me with the information I needed to make informed decisions about my insurance. You took the time to understand my unique needs and circumstances, and you worked tirelessly to find the best possible solutions for me. Throughout the entire process, you were patient, kind, and supportive, always going above and beyond to ensure that I was satisfied with the service I received. Your dedication to your work and your commitment to your clients is truly remarkable, and I feel fortunate to have had the opportunity to discuss my query with you. I would highly recommend your services to anyone in need of insurance coverage or advice. You are a true professional, and I am grateful for all that you have done for me. Thank you again for your outstanding service. I look forward to continuing our relationship in the future."

Sumit Pal - Electrical Systems Manufacturing and Supply Industry; Marine Insurance

"We do imports & exports of highly sensitive equipments and any transit that is happening by air, sea or road is susceptible to fire damage, accidents, delays or any thefts. It is always better to have marine insurance to cover for those potential losses that can lead to a serious impact on our business. We reached out to Policybazaar for Business for Marine insurance. It has been a very pleasant experience dealing with them. We have got multiple options; we were able to look at all those options through comparisons. They had relationship officer who helped us in identifying best of the combinations that we needed. They were very flexible and listened to our needs very carefully and we got a very good commercial offer from them. Our suppliers and customers expect us to have such insurance for any unforeseen losses. Now that with marine insurance we have the safety net, my team can focus on the main objectives our business and not be worried about issues which can be taken care of by insurance. Thank you Policybazaar for Business in helping us choose the right marine insurance."

Asheet Makhija – ITES Industry; GHI. **GPA**, Marine Insurance

### **PB in UAE**

Our geographical expansion into Dubai in 2019 was a logical step, given the UAE's significant Indian diaspora and our existing brand recognition through media advertising in India, creating a fertile ground for our business growth. Today, Policybazaar.ae is a transformative force in the region's insurance landscape. With the UAE insurance market presenting both UAE and India. a significant and expanding opportunity, we have emerged as the largest digital distributor of Health Insurance, and the largest distributor of Motor Insurance, solidifying our market leadership.

"Policybazaar.ae is the true disruptor of the UAE insurance industry. Unlike mere aggregators, we empower consumers with genuine choice, transparency, and control over their financial protection. This customer-centric approach translates to significant benefits for all stakeholders. Insurers gain access to a vast, high-quality customer base, reducing acquisition costs and improving policyholder lifetime value. Lenders benefit from our robust risk assessment, reduced delinguency rates. and accelerated customer acquisition, fostering longterm partnerships."



#### Neeraj Gupta, CEO, PB UAE

We work with 44 insurance partners and 13 banks to provide an unbiased advisory and unique products to our consumers.

Our product suite includes:

- Insurance
  - Business Insurance
  - Car / Motor Insurance
  - Group Health Insurance
- Health Insurance
- Home Insurance
- Investment
- Term Insurance
- Travel Insurance

#### CORPORATE OVERVIEW

- Loans (Personal, Mortgage, Car)
- **Credit Cards**
- Bank Accounts

In collaboration with our partners, we have unique propositions for our consumers – for instance a co-created cross-border coverage products in health insurance – NRI Care Health Plan. This plan is exclusively tailored for NRIs and provides coverage in



partners alike throughout the lifecycle. Our service suite comprises of exclusive advantages for our consumers, like auto-recharge, no-claim bonuses at renewals, and annual health checkups. Additionally, we provide claim assistance with a swift 30-minute response time.

Our digital-first & paperless processes facilitate a seamless experience for our consumers while also lowering the cost of operations for our suppliers. We support our insurer partners on the technology front by helping them create an open architecture framework for faster integrations. We also assist our partners by providing tech solutions to manage both the consumer journeys as well as backend operations, including underwriting, sales & post-sales processes.



We recently announced a strategic partnership with a digital bank and a Payments Gateway provider. This collaboration aims to enhance the digital banking and insurance ecosystem in the UAE by leveraging Policybazaar's expertise in insurance distribution, digital bank's innovative solutions, and the robust payment processing infrastructure to target an additional base of 1mn retail consumers and 1 Lac SMEs.

We sourced an insurance premium of over ₹840 Cr, marking about 2x growth, on an annualized run rate basis as of quarter ended March 31, 2024.

Our UAE business has gained widespread recognition and acclaim, earning a slew of prestigious awards that underscore our industry leadership.

#### **MEA Markets UAE Business Awards**

Most Innovative Online Insurance & Financial Marketplace – Dubai



We assist our insurance partners with fraud prevention by using real-time transaction monitoring, risk assessment, and regulatory compliance. This approach ensures early detection of suspicious activities, boosts security, and builds customer trust, while maintaining adherence to legal requirements.

	-		-	
	And and a second		-	
E selectaria O C E selectariat O C	-	_	_	
	-		- Parton	
		1000		
Name and address of the state o				
print lightness (yi)			500 Carlos	-
A	1000	1 m m	and the second second	
		-		
	(and )			
Sector Sector	-		191221.	-
		***		-
	21120			-
and the second se	To Tage 100 - To		-	
	1000	22.6		
	Control from	1000		
	_		1000	-



**MEA Business Achievement Awards 2024** 

E-Commerce - AI and Machine Learning Innovation Excellence (Achievement Award)

Healthcare - Customer Experience – CX Excellence (Achievement Award)

#### The Middle East Leadership Awards 2024

Business Leader of the Year

Company of the year



9th Insuretek Golden Shield Excellence Awards 2024



9th Insuretek Golden Shield Excellence Awards 2024- Best InsureTek -Distribution

#### **Consumer Testimonials**

Hi, my name is Ryan Fernandez from the Philippines and for me policybazaar.ae means transparency. I understood the value of life insurance and the experts at Policybazaar helped me get the right insurance cover. I was surprised how easy it was to get the right policy with the help of an expert over a call. Ryan Fernandez, 32, Philippines



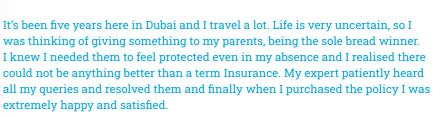
extremely happy and satisfied. Varun, 30, NRI

I had a fantastic experience with Policybazaar UAE! Their service was topnotch, they were always available to assist me, and their prices were highly competitive. The process was smooth and hassle-free, making it easy to fine the right policy for my organisation. Thank you, Policybazaar.ae! Ahmed Aryan



Shamoel, 35, NRI

#### CORPORATE OVERVIEW







There was an ease of access, and everything was accessible online with a wide variety to choose from. It was a smooth process with the team from selection to issuance!

# **Beyond numbers – People & Culture**

At our core, we're a people-first organization that empowers our employees to put customers at the heart of everything we do. Our 'Customer-first' philosophy is the north star that guides our business decisions, while 'trust' and 'patience' serve as the foundation for our internal culture. By prioritizing the well-being and growth of our people, we've created a vibrant, employee-driven organization that drives success through empathy, collaboration, and innovation.

#### Entrepreneurial Spirit: Unafraid of the unknown

As we scale, we're committed to preserving the entrepreneurial spirit that defined our startup roots. We believe that start-up is a mindset and not a tenure. We embrace the uncertainty and risk that comes with growth, tackling challenges with courage and resilience. By fostering a culture of intrapreneurship, we empower our team members to think boldly, experiment fearlessly, and drive innovation, even in the face of uncertainty. Our 'fail fast, learn fast' mantra encourages employees to freely test new ideas, explore different approaches, and iterate quickly. We embrace the mindset of serendipity, always on the lookout for innovative possibilities. By embracing the unknown without the fear of failure, we've created an environment that fosters collaboration, sparks new ideas, and leads to groundbreaking solutions and sometimes unexpected successes.

We're proud of our journey from inception to where we stand today with Policybazaar, Paisabazaar, PB for Business, PB Partners and PB UAE. None of this would have been possible without our willingness to venture into the unknown, make mistakes, and learn from them. While it may seem safer to stick to the familiar, we thrive on exploring uncharted territories and navigating untested waters.

"Twelve years ago, when I embarked on this journey with Policybazaar as an Assistant Manager in the Business Development team, I stepped into the unfamiliar world of insurance. Despite my initial lack of confidence and experience, I was immediately struck by the passionate and dedicated team around me. We were all learning together, united by the ambitious vision that "Insurance can be bought, not sold," and that "People will buy insurance digitally." The culture here was what truly captivated me. It was a young, bright, and hard-working team, driven by a radical idea that instilled a deep sense of purpose and excitement in all of us. From the beginning, I took ownership of the challenges we faced, and in return, the organization supported me wholeheartedly. Roles, opportunities, and learning experiences came naturally, thanks to the company's commitment to nurturing talent and providing growth opportunities. Over the years, I took on various roles within the company, each one helping me grow and learn more about the industry and myself. My hard work and dedication paid off as I received seven promotions in twelve years. Today, I am proud to serve as the Chief Business Officer (CBO) of the Life Insurance business at Policybazaar."



Santosh Agarwal, CBO, Life Insurance



Tarun Mathur, CBO, General Insurance

"This experience dates back to 2009 vet it stands out for me even today - our early days of struggling to make a mark in the insurance market. With a shoestring budget and skepticism from many, we tried various marketing strategies to get our first successful lead - radio, large format hoardings, but nothing seemed to work. That was until we stumbled upon in-mall marketing, where we distributed pamphlets and engaged with customers directly standing outside a mall with a pamphlet that read "SAVE ₹7500/- on your Car Insurance". And that failed too. After going back to the drawing board, we came up with a redesigned approach of wearing T-shirts reading: "Insurance Compare Kiya?". Even after speaking to 200 customers a day, we didn't know if any of those customers were willing to visit our website. We re-designed our pamphlets with a tearaway lead form. This allowed us to take the customer details whilst speaking with them and adding their phone numbers to our database. And then it happened - our first offline lead and sale! I remember the elation of the first sale. 12 kids. 2 weeks. 150 leads. 1 sale. The channel - expensive, The feeling - priceless. As we celebrated, one unspoken truth was that it took a team to make the impossible, possible. Be it ideas, motivation, energy or grit, it came from all corners. There were no executives, team leaders, managers or CXOs. There were only soldiers. To some it may feel like we're grandstanding but if you ask me, it felt nothing less than Leonidas and the 300 taking on Xerxes' 300000!"

#### **Bias for Action**

In a world inundated with endless possibilities, the courage to act swiftly sets us apart. We embrace a bias for action, recognizing that indecision and overanalysis can stifle progress. Instead, we champion relentless execution, daring to take risks and pursue our ideas with unwavering determination. Here, agility and action trump the pursuit of perfection, as we understand that constant iteration is the key to innovation and progress.

However, we also believe that it's important to balance action with thoughtful consideration. Quick action should be informed and strategic, ensuring that it aligns with broader goals and values

#### CORPORATE OVERVIEW

"I've had the privilege of being part of an organization that has offered me innumerable opportunities to grow. I got the freedom & autonomy to take on projects that I felt were needed to fill the gaps in the system, even if they did not fall under the purview of my work profile – from developing & deploying the claims platform and entrusting it to the business teams because that was not BAU yet the next step in the right direction; from designing an internal ERP because we quickly needed to build the processes & discipline as a part of house-keeping before going public; from architecting the backend stack for our HR systems since we were scaling up rapidly and relying on spreadsheets was becoming unmanageable; to creating the data lake which today fuels the accelerated growth of our organization where we manage vast types of data sources. This empowerment has made even the most challenging situations feel exhilarating, rather than burdensome: whether it meant burning the midnight oil for weeks at a stretch to secure capital from the top VCs and PEs in the US time zone while managing operational work in the Indian time zone; or cutting short a vacation & rushing back from a remote mountain location in a dramatic tale of twists to meet with a prominent Japanese VC.

Despite the intensity, it always felt thrilling, thanks to the comfort of the culture which feels like being part of an "extended college campus".



Rasleen Kaur, Head, Corporate Strategy & Investor Relations

Flat & Fair: A Collaborative Approach to Leadership We, as a flat and fair organization, put people first, creating an environment where everyone's voice is heard. The democratic structure encourages collaboration, allowing diverse ideas to flow freely, fostering a sense of ownership among employees. We also have an approachable and rewarding culture, encouraging open communication and recognition, empowering employees to thrive and contribute their best.

Empathy: Empathy isn't just a trait we admire-it's a cornerstone of our ethos. We believe in going the extra mile to understand the concerns and perspectives of others, whether they be customers, colleagues, or stakeholders. Here, empathy isn't just a soft skill-it's a guiding principle that informs every interaction and decision we make, internally or with our customers.

#### **Belongingness: Organization before Self**

Our values, encapsulated in the acronym CORE: Courtesy, Ownership, Resilience, and Empathy, help create a culture where "We comes before Me". It transforms individual achievements into shared successes, creating a sense of belonging and purpose. This mindset requires humility & selflessness, and it yields a powerful sense of purpose and belonging, driving us to exceed our goals and achieve shared success.

"Our journey began with a 15-20 people team in a small office in Sector 34. Gurugram, chosen for its affordability. Our founders and senior leaders worked tirelessly, even cleaning the carpet themselves, to ensure continued operations. Despite infrastructural challenges like water logging et al, we persevered for two years before seizing the opportunity to move to a better location in Sector 44. Our growth story truly took off from this new location, where we now occupy 15 buildings with approximately 15k employees. We've expanded to multiple locations across India, with our administration team efficiently managing over 7.5 Lac square feet of space across 100+ locations.

I'm proud to have led the administration team through this remarkable journey, supported by our leadership's vision and trust.

During the COVID-19 pandemic, together with our IT team, we distributed systems to our large workforce overnight enabling remote work. Our admin team even risked their lives to arrange oxygen concentrators for employees and their families. We prioritized employee safety, taking extensive precautions to ensure a secure work environment. Through it all, our team's dedication and resilience have been inspiring, and I feel blessed to be part of this growing organization."



Dharmender Kumar, Head, Admin & **Facilities**, PB Fintech

## **Cultivating a Culture** of Empowerment and **Diversity**

"At Policybazaar, we are dedicated to making a meaningful impact by fostering a culture where every individual feels empowered to drive positive change. We celebrate diverse opinions, ideas, cultures, and backgrounds, embracing uniqueness in all forms. Our core values of Integrity, Fairness, and Transparency guide us in building a rewarding and inclusive workplace where every contribution is valued. We take pride in being an Equal Opportunity Employer."



Shambhavi Solanki, Head, Human Resources, Policybazaar

 Transparent Performance Management We prioritize transparent Performance Management through a structured goal-setting process that begins with clear alignment between managers and their teams. This collaborative approach ensures that individual and team objectives are well-defined and directly contribute to our overarching organizational goals. To further support our employees' success, we foster a culture of continuous feedback, where regular, constructive input is encouraged and valued. Mid-Year Review is another structured opportunity for the manager and team to assess the performance, discuss corrective actions and the way forward. This ongoing dialogue enables team members to make timely course corrections and stay on track, ultimately driving both personal growth and collective achievement.

### **Investing in Talent Development & Growth**



Upskilling and Talent Development are crucial for HODs, enabling new joiners to openly discuss staying ahead in today's evolving business landscape. challenges and experiences, ensuring a seamless We prioritize continuous professional development integration into our organization. through comprehensive programs like LEAP - Level Enhancement and Accreditation Program. This 16-CXO Sessions and our Circle of Excellence program provide unique platforms for direct engagement week career progression program equips our advisors with essential skills in industry knowledge, market with our top executives and offline vertical leaders, trends, communication, and leadership. We prioritize respectively. These sessions foster open dialogue, learning and development by conducting in-depth allowing employees to share insights, seek support, Training Needs Identifications (TNIs) across the and explore ways to enhance their journey within the organization, followed by designing and delivering company. This initiative underscores our commitment targeted learning interventions. Our goal is to cultivate to transparent communication and employee a vibrant learning culture that empowers our team development. members to excel in their roles and drive success. By investing in our people's growth and development, we Our investment in first-level managers through ensure they are well-equipped to tackle challenges Leadership and Managerial Effectiveness Programs and thrive in their careers. We extend learning beyond ensures that every employee feels valued and the traditional classroom by providing comprehensive recognized for their contributions. virtual learning sessions and utilizing our PBLearn platform to offer a rich repository of curated content. Flagship initiatives like Uthaan and E-Cube This enables employees to access valuable resources (Elevate, Empower, Evolve) are designed to support employees in reaching their full potential. Uthaan and training materials at their convenience, fostering a flexible and self-directed learning environment. provides tailored support to enhance performance, while E-Cube focuses on continuous growth and Initiatives like the Early Life Program (ELP) facilitate development through Elevate, Empower, and Evolve direct engagement with Human Resources & their principles.

#### CORPORATE OVERVIEW



Recognizing the dedication of employees during training, we have instituted the Training Champs **Program.** This initiative honors individuals who demonstrate exceptional commitment and achievement during training sessions.

As a technology-driven organization, we've successfully implemented a comprehensive training program, empowering our team with the latest tech skills.

- Apache Kafka: architecture & components
- Angular Objects customization •
- AWS storage, networking, managed services & deployment
- Hands-on training experience on Amazon **Quicksight & Athena**
- OOPS concept & collection framework in JAVA
- SOL and Mongo DB •
- OWASP top 10 security essentials training to • raise awareness about common vulnerabilities & provide guidance on how to mitigate and prevent them
- Dot Net core training to build a cross-over platform • & provide faster web-development framework to build web apps
- Selenium JAVA testing to cover a wide range of scenarios, testing with CI/CD pipelines





We are committed to supporting individual learning goals through our Work Integrated Education policy. This policy covers the cost of relevant courses, allowing employees to pursue educational opportunities that enhance their skills and align with their roles. By investing in their professional development, we ensure that our team members have the resources to advance their expertise and contribute more effectively to our organization.

Our Internal Job Posting (IJP) programs are designed to support career development by allowing employees to transition into roles that align with their career aspirations and interests. This initiative provides valuable opportunities for growth within the company, enabling team members to explore new challenges and advance their careers while contributing to our organization's success.

We believe that teamwork and collaborative decisionmaking are key drivers of outstanding results. Our Hackathon initiative is a prime example of this belief, offering employees the chance to tackle real-world business challenges and ignite innovation and creativity.

#### Holistic Wellness and Care

At our company, Holistic Wellness and Care are central to our employee proposition, underscoring our commitment to the overall well-being of our team members. We offer a comprehensive **Group Mediclaim Policy**, which provides extensive health coverage and peace of mind. To further support our employees, we have introduced several voluntary policies, including a Parental Policy and a Top-Up Policy, tailored to meet diverse personal and family needs.

In addition, we provide a range of facilities and services designed to support employees in every aspect of their lives. Our Medical Leave (ML) and Paid Leave (PL) policies ensure employees have the time they need for health and personal matters. In emergencies, we offer immediate support by facilitating transport and initial expenses at the nearby hospitals for urgent care.

To support mental and emotional well-being, our **Employee Assistance Program (EAP)** provides confidential counselling sessions, helping employees navigate personal and professional challenges with professional guidance. Our partnership with VISIT enhances our support for both health and wellness as well as financial assistance. This collaboration allows us to offer comprehensive resources that address our employees' well-being and financial needs, ensuring a well-rounded support system for our team members.

#### **Comprehensive Benefits**

Our benefits program is designed to offer substantial financial advantages and support, enhancing overall employee satisfaction and well-being. We offer multiple tax-saving options to help our employees optimize their financial planning. Our National Pension System (NPS) provides a structured way to save for retirement, while our Flexi Wallet program offers flexibility in managing personal expenses. Additionally, our Car Lease policy allows employees to enjoy the convenience of a vehicle with financial ease.

## **Recognizing and Rewarding Excellence**

We have a structured R&R framework in place to acknowledge and appreciate our employees' efforts and achievements. Awards like Rising Stars recognise promising newcomers who bring significant impact within a short period from their joining. We also have awards such as C-SAT award, Customer Appreciation Award, Service Ka Badshah, where the metrics to identify performers are well blended taking into account Customer Satisfaction and their feedback. We also recognize exceptional contributions through specific awards like the Technology Innovation

#### CORPORATE OVERVIEW

Awards and Catalyst of The Year, which celebrate innovation and design thinking.

Our flagship programs, such as JAG (Jeeto Apna Ghar), are a stellar way to honor outstanding performance and dedication. Through JAG, top performers are rewarded with cars and houses, serving as a testament to their exceptional achievements. These rewards not only celebrate individual success but also inspire others to strive for excellence and become part of these remarkable success stories.

At our company, we deeply value not only the performance and contributions of our employees but also their dedication and loyalty. As a testament to the commitment of those who have been with us for 10 years, we celebrate their milestone by granting Employee Stock Ownership Plans (ESOPs). This recognition is consistent and equitable across all levels, grades, and departments, reflecting our appreciation for their long-term commitment.

As part of our commitment to enhancing employee experience, we have automated the reward redemption process by partnering with an industry expert. This integration offers our employees the flexibility to select their own gifts from a diverse range of over 500 options. Additionally, it provides access to exclusive corporate deals and tailored offers, ensuring that our rewards are not only personalized but also provide exceptional value.

The socialization of awardees through Wall of Fame or through internal email communication ensures that awardees feel special and recognised. To build a strong employer value proposition, we share growth stories of employees who have progressed within the organization, Made In PB. These stories are featured on all our social media and internal platforms to inspire internal motivation, engagement and to build a strong employer brand for talent who want to join us.

We showcase our vibrant culture and workforce through our Instagram page, PBYaadein, where employees and their families can join and feel a part of the Policybazaar family. This platform highlights our events, initiatives, and the fun aspects of our workplace, reinforcing our inclusive and engaging environment.



"At Paisabazaar, we recognize that the biggest strength of the organisation is the people who have helped built it. We are very proud that a large section of our core management team has stayed with the organization for a significant part of our journey. Well over 200 employees have a vintage of 5 years. We have been strongly investing in our employees' development and ensuring we attract the right talent. Our focus is on fostering a culture of continuous learning and building a healthy & happy workplace environment with clarity, focus, respect, and fearlessness".



Dhiraj Kalra, Chief Operating Officer, Paisabazaar

### **Engaging Celebrations & Team Building**

We celebrate important milestones and events to foster engagement and build a strong sense of community. We mark work anniversaries, birthdays, childbirth, and marriages with special gift hampers, recognizing and honouring these significant personal achievements. Our annual sports tournaments, including football, cricket, and indoor games like chess and carrom, offer opportunities for team bonding, fun, and enjoyment. Additionally, we celebrate various festivals to promote inclusivity and harmony, bringing everyone together in a spirit of shared joy and unity.



### **Empowering Women**

Our approach to women's equity is holistic, encompassing every stage of the career lifecycle. We have implemented a range of initiatives designed to promote growth and inclusion:

#### **Equal Opportunity Employment**

We maintain an unbiased hiring process to ensure that women applicants are treated equally for all roles. We also offer preference to returning mothers and women with career breaks, recognizing the unique skills and perspectives they bring.



- Career Growth: Our transparent and equitable processes provide fair opportunities for advancement. In the last fiscal year, approximately 24.9% of the eligible women in our workforce were promoted, which is similar to the promotions in male workforce i.e. 24.8%. This reflects our commitment to recognizing and advancing women talent within our organization.
- **Pay Parity:** We ensure that there is no difference in the increment grid based on gender. All employees, regardless of gender, receive standard increments, reinforcing our commitment to equality and fairness in compensation.

#### Women-Friendly Policies and Benefits

Our flexible policies are designed to support women in both their professional and personal lives. Key benefits include:

- Flexible Work Arrangements: Adjustable hours and remote work options to accommodate family responsibilities and personal needs.
- Creche Facility: On-site childcare support to ease the transition back to work for new mothers.
- Maternity Leave: We have extended maternity leave to ensure that new mothers have adequate time to recover and bond with their newborns.
- Nursing Rooms: Dedicated nursing rooms are available on premises for the convenience and comfort of breastfeeding mothers.

#### CORPORATE OVERVIEW

- Sick Rooms: We provide on-site sick rooms to support employees who may need a quiet space to rest during the workday.
- Well-being Programs: Initiatives such as our Employee Assistance Program (EAP), focusing on overall health and wellness, and specific support like free sanitary napkins, women's health webinars, and more.

#### Safe and Inclusive Workplace

- At Policybazaar, we are dedicated to fostering a safe and respectful workplace. We have a robust Internal Complaints Committee (IC) for Prevention of Sexual Harassment (POSH), reflecting our commitment to creating a secure environment for all employees.
- Zero Tolerance Policy: We maintain a strict antidiscrimination and zero-tolerance policy towards workplace harassment.
- POSH Training and Sensitization: We conduct recurring POSH training and sensitization sessions for all employees to build safe and trusted spaces.



#### Celebrating the Spirit of Womanhood

We also take pride in celebrating the spirit of womanhood through various initiatives:

- Women's Day Celebrations: Each year, we honor Women's Day by presenting gifts to all women employees, celebrating their contributions and achievements.
- Leadership Sessions: Our leadership team hosts sessions to recognize and discuss the importance of women in our organization, providing inspiration and support.

# **Giving back to the Community**

At PB Fintech, corporate social responsibility isn't just a component of our business—it's woven into the very fabric of our operations. Our commitment to making a transformative impact is reflected in every facet of what we do, from our internal culture to the communities we serve.

We are dedicated to driving positive & sustainable change by championing products which offer protection against the financial repercussions of death, disease, and damage to the burgeoning middle class of our country, and by enabling financial inclusion through our credit marketplace. Our mission extends beyond making the right products available to this end; we strive to empower middleincome families by creating awareness about the need for financial planning and security and by deepening financial literacy. At PB Fintech, we align our CSR initiatives with this commitment through our comprehensive financial literacy workshops.

These programs are designed to equip individuals with the knowledge to make informed financial decisions and achieve long-term stability. We focus on integrating vulnerable populations by promoting equal opportunities and supporting underrepresented groups.

Our commitment to CSR extends to our contractual staff. In collaboration with Haqdarshak, we are bridging information gaps about social entitlements and connecting our staff with beneficial government schemes like PMSBY, PMJJBY, and Ayushman Health cards. Hagdarshak also organized a major awareness camp, where all beneficiaries were provided with Yojana cards and last mile linkages to many beneficial government schemes. This initiative significantly enhanced access to vital social entitlements and government schemes, further supporting our commitment to improving financial security and wellbeing for our community.



Additionally, we have joined forces with the Rotary Blood Center to address critical blood supply needs. Our successful blood donation drives, featuring over 150 donors, have established a permanent, well-documented registry of voluntary blood donors. Through these drives, we educate donors on the importance of voluntary donation and the risks associated with paid blood collection, ultimately benefiting patients in need of various blood types.



We firmly believe that book donations are pivotal in fostering literacy and education. By distributing books to those with limited access, we play a crucial role in enhancing intellectual growth and broadening knowledge within communities. In February and March 2024, we organized a successful Book-a-thon donation drive in collaboration with HDFC Bank and the Chidagani Foundation. This initiative unlocked the transformative power of giving, significantly impacting individuals and communities by providing them with valuable educational resources.

Our CSR initiatives are not just about fulfilling obligations-they are about making a lasting, positive impact on society.

#### CORPORATE OVERVIEW

# **Board of Directors**




Mr. Yashish Dahiya Chairman, Executive Director and CEO

He holds a Post-graduate Diploma in management from Indian Institute of Management, Ahmedabad, a Master's degree in business administration from Institut Européen d'Administration des Affaires (INSEAD), France and holds a Bachelor's degree in Technology from Indian Institute of Technology, Delhi. He was previously associated with ITW Signode India Limited, Bain & Company Inc. (London), eBookers PLC (UK) and CI2I Investments Limited.



Mr. Dhruv Shringi Additional Director (Independent Director)



Appointed w.e.f. August 06, 2024



Mr. Alok Bansal **Executive Vice Chairman &** Wholetime Director

Mr. Alok Bansal ceased to be the CFO of the Company and was redesignated as Executive Vice Chairman and Whole Time Director with effect from May 02, 2022. He holds a Post-graduate Diploma in Management from Indian Institute of Management, Calcutta and a Bachelor's degree in Technology from Shri Shahu Ji Maharaj University, Kanpur. He was previously associated with Voltas Limited, General Electric International Operations Co. Inc. (India), iGate Global Solutions Limited, Mahindra and Mahindra Limited and FE Global Technology Services Private Limited.



Mr. Gopalan Srinivasan Independent Director



Mr. Sarbvir Singh Joint Group CEO & President of Policybazaar

He holds an integrated Master's degree in Mathematics and Computer Applications from Indian Institute of Technology, Delhi and a Postgraduate Diploma in Management from Indian Institute of Management, Ahmedabad. He has previously served as Managing Partner of WaterBridge Capital Management LLP and as Managing Director of Capital18, a part of the Network18 group.



Mr. Kaushik Dutta Independent Director

He is a fellow member of the Institute of Chartered Accountants of India with over 25 years of experience. He is a co-founder of Thought Arbitrage Research Institute, an independent not-for-profit research think-tank working in areas of corporate governance, public policy and sustainability. He was also associated with Price Waterhouse & Co., Chartered Accountants LLP, and Lovelock & Lewes, Chartered Accountants as Partner for over 25 years. He has been retained as an expert on corporate governance by the Indian Institute of Corporate Affairs of the Ministry of Corporate Affairs in matters relating to future of corporate governance in India.

#### CORPORATE OVERVIEW

Mr. Dhruv Shringi is the Whole-time Director and Chief Executive Officer of Yatra Online Limited. He is a Chartered accountant and has completed his course from the Institute of Chartered Accountants of India. Further, he also holds a Master's degree in business administration from INSEAD. He was previously associated with Fords Motor Company, Arthur Anderson & Co., Ebookers.Com Plc as well as with the Internet and Mobile Association of India as its Vice-chairman. He is also currently serving as the Co-chairman of the FICCI (Federation of Indian Chambers of Commerce and Industry) tourism committee. He was also listed amongst the top 40 CEOs in the country by Fortune.

He holds a Bachelor's degree in Commerce from the University of Madras. He is a member of the Institute of Cost Accountants of India and a fellow of the Federation of Insurance Institutes. He has previously served as the Chairman and Managing Director of United India Insurance Company Limited and Chairman and Managing Director of the New India Assurance Company Limited.



She holds a Post-graduate Diploma in Agri-Business Management from Indian Institute of Management, Ahmedabad and a Bachelor's degree in Business Management from Bangalore University. She is currently associated with InfoEdge Ventures as a Partner and was previously associated with Info Edge (India) Limited as Head of Corporate development.

Ms. Kitty Agarwal Non-executive Non-Independent Director



Ms. Lilian Jessie Paul Independent Director

She holds a Post-graduate Diploma in Management from Indian Institute of Management, Calcutta and a Bachelor's degree in Engineering from Bharathidasan University. She is the founder and CEO of Paul Writer Strategic Services and is the author of a book titled 'No Money Marketing', published by Tata McGraw-Hill. She has previously been associated with Tata Elxsi (India) Limited, Ogilvy & Mather Limited, Infosys Limited, iGATE Global Solutions Limited and Wipro Limited.



Mr. Nilesh Bhaskar Sathe Independent Director



Ms. Veena Vikas Mankar Independent Director

He holds a Master's degree in Commerce from Nagpur University and a Bachelor's degree in Commerce and is a certified associate with the Indian Institute of Bankers. He has served as whole-time member, IRDAI and as the CEO and Director of LIC Nomura Mutual Fund Asset Management Company and as zonal manager (Northern Zone) of Life Insurance Corporation of India.

She holds a Post-graduate Diploma in Business Administration from the Indian Institute of Management, Ahmedabad and has completed the Strategic Leadership for Microfinance course at Harvard Business School and a Bachelor's degree in Economics from the University of Delhi. She is the founder of Swadhaar FinServe Private Limited (now a subsidiary of RBL Bank Limited and known as RBL FinServe Limited), a non-executive director on the board of RBL Bank Limited and a founder and director of Swadhaar FinAccess. Ms. Mankar started her career with ICICI Limited and has worked with various financial institutions including West LB Group (Singapore) and FIM Bank (Malta). She has also served as a director on the board of Liberty General Insurance Limited and as the non-executive chairperson of IDFC Bank Limited (now known as IDFC First Bank Limited).

# Corporate Information

#### **Board of Directors**

Yashish Dahiya **Chairman, Executive Directo** and CEO

**Alok Bansal Executive Vice Chairman and** Whole Time Director

Sarbvir Singh **Joint Group CEO & Executive** Director

**Kitty** Agarwal Non Executive Non Independent Director

Kaushik Dutta **Independent Director** 

Veena Vikas Mankar **Independent Director** 

Lilian Jessie Paul Independent Director

Gopalan Srinivasan **Independent Director** 

Nilesh Bhaskar Sathe Independent Director

**Dhruv Shringi Additional Director** (Independent Director) (Appointed w.e.f. August 06, 2024)

Mandeep Mehta **Chief Financial Officer** 

Bhasker Joshi **Company Secretary and Compliance Officer** complianceofficer@pbfintech

Rasleen Kaur Head. Investor Relations investor.relations@pbfintech.in

#### **Statutory Auditors**

or	Walker Chandiok & Co LLP DLF Square, 21st, Jacaranda Marg, DLF Phase 2, Gurugram, Haryana 122002 T +91 124 4628099
nd	Internal Auditors
	KPMG Assurance and consulting services L

LP Building no. 10, 4th floor, tower-C, DLF Cyber City, Phase-II, Gurugram -122002 India

#### Secretarial Auditors

M/s Dhananjay Shukla & Associates **Company Secretaries** House no. 23, Basement, Sector-30, Gurugram-122001, Haryana

Bankers HDFC Bank Limited **Axis Bank Limited ICICI Bank Limited** The Hongkong and Shanghai Banking **Corporation Limited** State Bank of India Citi bank IndusInd Bank Kotak Mahindra bank

#### **Registered Office**

#### **PB** Fintech Limited Plot 119, Sector 44, Gurugram- 122001, Haryana, India.

#### **Registrar & Share Transfer Agent**

h.in	M/s Link Intime India Private Limited
	C-101, 1st Floor, 247 Park, L.B.S.
	Marg, Vikhroli (West),
in	Mumbai 400083



**Statutory Reports** 

# **Management Discussion** and Analysis

## **Business Model**

PB Fintech is the mothership of India's largest online marketplaces for insurance and lending products. namely 'Policybazaar' and 'Paisabaazaar'.

We have been playing a significant part in changing the way insurance is distributed in India through the following brands:

- Policybazaar.com a platform to buy retail insurance products online
- PB Partners a SaaS platform for insurance agents
- PB for Business – a platform to buy corporate insurance products online

Over the last few years, we have also extended our reach to UAE.

Our primary motto is to insure the Indian middleclass households against the financial impact of death, disease and damage, by providing protection products (health & term insurance). While we focus on protection products, we are a one-stop solution for all insurance needs – we offer motor insurance, travel insurance, savings solutions and a host of other insurance products as well. We have a consumerpull-based model which champions consumer needs by being a provider-neutral insurance distribution platform.

We are now setting up our reinsurance brokerage arm to be able to provide products which leverage the differential claims experience of the online business, thereby creating more efficient products.

There are 4 key levers which are common across our businesses despite their varied diversity & complexity.

#### 1. Creating Consumer Awareness

India is a country of growing middle class, with improving literacy & access to financial products. We create awareness about the need & suitability of these products, by simplifying their comparison, providing support & eventually facilitating the purchase decision (which typically involves deep understanding of complex & nuanced offerings) for both insurance & personal credit.

We leverage mass media (TV campaigns, etc.) as well as online marketing to raise awareness about the necessity of buying insurance products & the wide variety of tailor-made offerings, thereby helping consumers find & buy the best suited products using a convenient mechanism.

#### 2. Creating Value for Partners

Our business model is anchored on removing information asymmetry and therefore on one hand, we help our consumers find the most suited product, on the other hand, we help our partners access newer consumer markets & get a deeper understanding of the customer profiles by leveraging technology. We use non-conventional online-suited parameters & variables for sharper risk assessment, thus aiding our partners in creating customized products for all segments of customers. We collaborate with our insurance & lending partners to innovate processes to cater to the consumers who are used to an online experience of instant gratification and thus shorten TATs in critical action areas.

#### 3. Leveraging Technology

We employ advanced technologies for:

- Consumer experience: Our customer journeys & platforms are designed to facilitate seamless solutions for superlative online as well as offline experiences (so that even physical processes like medical checkups, car garage experience, support in the hospital at the time of health insurance claims are smooth with extensive use of technology).
- Partner process efficiency: We have deep digital integrations to drive synced processes, which help reduce costs for our partners (sharper risk assessment & fraud detection lead to lower claims cost for insurance partners; lesser reliance on physical infrastructure & manpower saves costs: features like real-time updates save on coordination bandwidth & improve customer experience).
- Operational & marketing efficiency: We rely on data analysis & technology for quick decision making in gauging effectiveness of marketing campaigns, and for tech-based processes (pitch control, auto-tracking of manpower utilization etc.).

All our technology solutions are home-grown, which makes us agile & nimble.

#### 4. Lifecycle Management

• Sales: We facilitate sales through multiple channels-telephone, video, chat, and in-person engagement-adapting to evolving customer preferences. Our flexible coverage options empower customers to customize products to suit their needs.

- Service: We provide support throughout the lifecycle: during the renewals, upgrades, endorsements and most importantly, claim processing.
- Grievance handling: We consider complaints & exception handling as grave subjects which are given prime importance to ensure an end-toend support process for customer satisfaction.

## **Our Strategy**

At PB Fintech, our aim is to be an end-to-end service provider who champions consumer interest, while leveraging technology to as much extent as possible. Consequently, our product & process innovation is geared towards customer centricity and our decisionmaking is data-analysis reliant. We endeavour to continue offering a seamless and personalized user experience while evolving it with the changing needs of our consumers.

Our diversification is also in the direction of allied businesses as we go deeper in the value chain and offer increasingly meaningful solutions to our consumers.

1. Customer Experience & Loyalty: We offer fair & commission agnostic advisory which is best suited to fulfil the needs of the consumers. This ensures high retention & renewal rates and also builds brand value through word-of-mouth feedback.

We also provide assistance throughout the lifecycle using multiple channels - app, website, tele-calls, video, chat and in-person support.

- 2. Joint innovation with Partners: We collaborate extensively with our partners through our jointresearch programs to innovative products and services which contribute to the evolution of the industry landscape as well. This helps us grow fast and allows us to offer differential & customized products and services to our consumers, thus making PB Advantage a unique proposition for them.
- 3. Technology & Data-driven Approach: We employ advanced technology & data analytics for every day decisions across all levels. It aids in improving operational efficiency as well as bettering customer service. As a digital-first organization, we continually innovate in all arenas - from product creation to service delivery to lifecycle management, to ensure a seamless user experience. This focus on technology helps maintain our competitive edge & leadership in the Fintech landscape.

- 4. Trust: We believe Trust is the deciding factor for long-term success of an organization.
  - **Customers**: Insurance is a category wherein someone purchases a product with the hope that they will never have to use it and also with the Trust that their claim will paid should the need arise - we want to build that trust with our customers and thus we have deployed onground support teams in 117 cities who provide support within 30 minutes of TAT.
  - **Partners:** We want to always be fair to our partners and trust that we will always find opportunities for mutually benefitting initiatives & collaborative outcomes.
  - **Employees:** We recognize that our employees are critical for our success, thus we are committed to hiring, developing, and retaining talented professionals who can help drive the organization's vision forward. We have an intrapreneurial culture that is based on autonomy, openness & fairness. This aids in fast institutionalizing of good practices & outcomes within different entities & parts of the group.

### **Brands**

Our flagship brands Policybazaar and Paisabazaar are continuing to influence the landscape of the Indian Fintech industry.

Policybazaar is a widely popular & trusted brand across the country, which plays a pivotal role in driving awareness about insurance products. We employ popular comedians like Kapil Sharma for our mass media marketing initiatives using humour as a tool to create consumer awareness about serious subjects like:

- The critical need of protection products for middle class families
- Benefits of comparing to find the best suited insurance product solutions

In addition to this, we invest in creating awareness about our end-to-end services that we provide to our consumers, including the claims assistance, which is the most critical part of the insurance value chain. Our commitment to customer support, particularly during the claims process, has played a vital role in fostering trust among our consumers.

Our mass media as well as online campaigns are widely appreciated, and we have received several accolades for the same.

We have different campaigns for special products catering to niche segments like NRIs, housewives, etc helps target audience as and when suited. We employ a region-based approach to target different segments based on the vernacular / popular languages spoken

in those areas - Hindi, English, Tamil, Telugu, Marathi, and Malayalam. We leverage consumer insights and market research to drive data-oriented decision-making and optimize our marketing strategies.

# Technology

We are a digital-first organization, and every aspect of our business depends heavily on advanced use of technology.

- Technology for consumers for customer experience
- Technology for partners for product & process innovation
- Technology for employees for efficiency

Our service-oriented architecture technology stack uses robust infrastructure and advanced technologies including Al and machine learning to create seamless solutions for a superlative customer experience. We rely on technology for deep and involved processes of risk assessment, post-purchase / fulfilment mechanisms, and other lifecycle management tasks like refunds, cancellations, etc. Our deep digital integrations with partners help us drive smooth interactions with our consumers. We lay special emphasis on using technology to improve the claims experience in the insurance value chain which has a significant impact in garnering our consumers' trust. We also rely on technology to drive marketing & operational efficiency, thereby reducing costs for ourselves as well as for our insurance & lending partners.

Cyber security is one of the core aspects of our technological foundation and we make substantial investments to ensure our systems are robust and secure.

# **Opportunities**

#### **Expanding Digital Consumer Base & Improving** Conversion

With the growing middle class, it is imperative that we attract newer consumers & improve serviceability & support to our existing customers. There has been consistent growth in unique visitors to its websites and mobile platforms. As of March 31, 2024, Policybazaar hosted over 77.3 million registered consumers. Among them, 16.6 million unique buyers purchased a total of 42.1 million policies, averaging 2.5 policies per customer. Paisabazaar, on the other hand, has a base of 43.4 million consumers who accessed their free credit score, representing 15% of India's active credit score consumers. Till date, 5.1 million consumers have made 7.3 million transactions on our credit marketplace. We continue to expand our consumer base by investing in awareness campaigns.

#### Collaboration with Partners

PolicyBazaar and Paisabazaar offer their extensive consumer bases to Insurer and Lending Partners, thereby boosting their sales. According to industry reports, the cost of acquiring consumers for these partners is one of the lowest via these platforms. As of March 31, 2024, we had 53 insurance partners and 65+ lending partnerships.

During the fiscal year ended March 31, 2024, we generated an insurance premium of ₹15,875 Cr for insurer partners, a 37% rise from ₹11,589 Cr in the fiscal year ended March 31, 2023. During the same period, we sourced ₹14,808 Cr of disbursals, a 27% rise from ₹11,619 Cr the previous year, and 5.8 Lacs of credit cards, a growth of 25% over the previous year.

We aim to continually deepen our partnerships through technology and process integrations. It is also our endeavour to innovate through jointly operated research labs with our insurance and lending partners.

#### **Business Growth with Existing Customers**

Long-term retention and increased business visibility from existing consumers can be realized at minimal costs across the product offerings. In the quarter ended March 31, 2024, the renewal / trail revenue increased 6.6x as compared to the same period in the fiscal year 2018-2019. Renewal / repeat business has significant margins in both insurance as well as credit segments. This rapid addition to the bottom line over the years is a critical driver of profitability.

# **Allied Opportunities**

Reinsurance broking: Policybazaar is the melting pot of all kinds of insurance data from varied segments of customers and has developed expertise of analysing & using this data accumulated over 15 years. As a reinsurance broker, the following benefits can be unveiled:

- Diversified / additional income stream: Reinsurance broking can provide an additional revenue stream, complementing the existing insurance business.
- Deeper insurance partner relationships: By offering reinsurance solutions, we can deepen relationships with existing partners seeking comprehensive risk management services.
- Access to Global Markets: Reinsurance broking involves working with global reinsurers; thus it can help in expanding our network and market reach.
- **Opportunities for Specialization:** We will be able to focus on niche products, and become recognized experts.

Account aggregation: At PB Fintech, we recognize the transformative potential of account aggregation in the financial services landscape. As an account aggregator, we intend to provide a secure and seamless platform for consolidating financial data from multiple sources, empowering users with a comprehensive view of their financial health.

- Enhanced Financial Management: By aggregating account information, we will enable users to track their income, expenses, investments, and liabilities in one place. This holistic view aids in better financial planning and decision-making.
- Personalized Financial Solutions: With access to consolidated financial data, we will offer personalized financial products and services tailored to individual needs, enhancing customer satisfaction and engagement.

# Revenue

#### Policybazaar

For Policybazaar, we primarily generate revenues from (i) insurance commission that we receive from our insurance partners based on a percentage of the premiums originated by us for the insurance partners, and (ii) additional services that we provide such as telemarketing and other services relating to sales and post-sales services, account management, premium collection and various other services which are permitted under IRDAI rules such as outsourcing services, product listing services, and rewards earned based on volume and quality. The fee rates are set by insurance partners or negotiated between them and us. In addition to generating revenue from new insurance policies sold on our platform, we also earn insurance commission from renewals of such insurance policies, when they are renewed (i) with the same insurance partner on our platform, or (ii) with another insurance partner on our platform, or (iii) with the same insurance partner directly.

#### Other Services

The Other Services segment encompasses Paisabazaar and other entities including PB Fintech.

## Paisabazaar

Revenue for Paisabazaar is mainly generated through

- Commission from Lending Partners, calculated as a percentage of the loan amount or as a fixed fee for credit cards.
- Fees from credit advisory and related services provided to consumers or lending partners.
- Fees for marketing services provided to financial services partners and third parties, dependent on the type of marketing service.

## STATUTORY REPORTS

#### **PB** Fintech

- PB Fintech's revenue is derived from:
- Online marketing and consulting services fees charged to insurance and lending partners, based on the specific service type.
- Technology services offered to insurance and lending partners to enhance their technological capabilities, digitize platforms, and improve customer service.

## **Expenses**

The principal expenses of the company fall into two main categories: (i) customer acquisition and servicing, and (ii) enabling services.

## **Customer Acquisition and Servicing:**

- Employee Benefits Expenses: These include salaries, incentives, performance, and share-based compensation. The focus is primarily on expenses related to the operations team, who are engaged in sales and services to facilitate transactions for consumers.
- Advertising and Promotional Expenses: These costs are tied to attracting consumers to the platforms, encompassing digital marketing, affiliate marketing, brand promotion, and related promotional initiatives.

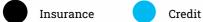
#### **Enabling Services:**

- Network and Internet Expenses: This category consists of internet and server charges, web hosting fees, and communication expenses.
- **Depreciation and Amortization Expenses: These** expenses are associated with the right of use of leased premises and other assets, reflecting an asset-light capital strategy with assets mainly tied to technology infrastructure & IT equipment.
- **Other Expenses:** This includes various costs such as legal and professional fees, security and housekeeping, utility expenses like electricity, water etc, and payments to auditors for services like audit fees, tax audit fees, reimbursement of expenses, transfer pricing fees, IRDA certification fees, IFCFR report fees, and limited review fees.


Collectively, these expenses provide a comprehensive view of the costs involved in operating and growing the business, from employee retention to technology infrastructure, marketing efforts, and various administrative necessities.

# **Current Renewal / Trail Revenue ARR ₹577 Cr**

leads to Operating Leverage due to very high Margins







# **Sustainability**

We view sustainability as one of the essential principles and are focused on resource optimization. The decision-making on issues concerning sustainability are undertaken by the Business Responsibility and Sustainability Committee of the Board of Directors, forming the highest decisionmaking authority for the concerned matter.

We endeavour to reduce the environmental impact of our operations by adopting sustainable products & practices and to reduce the carbon footprint using eco-friendly installations like energy-efficient equipment. Sourcing from local small and medium enterprises as well as hiring local employees for manpower services, both have been priorities for us. We ensure regular conscious investment in Research and Development and capital expenditure in specific technologies for improving the environmental and social impact of product and processes.

Our team being our biggest strength, we are dedicated to maintaining a work environment that is free from any harassment and promote a work culture which is conducive for inclusion and diversity. Our community activities offer us a chance to positively impact the community in which we operate.

We prioritize sustainability issues that are of the highest importance to our various stakeholders. Our sustainability framework has following 4 pillars:

#### 4 Pillars Of Sustainability

#### Governance

- Corporate Governance and Compliance
- Cybersecurity & Data Privacy

## Social Impact

- Provide easy access to protection
- Transparent and competitive pricing
- Increase in the number of Individuals and Families
- covered Claim Process Facilitation

#### **Diversity & Inclusion**

- Talent Management and Benefits
- Safe and respectful workplaces
- Diversity, Equity, and Inclusion
- Attrition

#### Community

- Enhancing accessibility of insurance and credit products to all sections of the society
- Funding Financial Literacy programs through NGO's
- Employment opportunities to the under- privileged
- Employee Volunteers

We believe that in alignment with our vision, we will continue to enhance and deliver value to our various stakeholders, promote environmental sustainability, financial inclusion of the people and society at large.

# **Corporate Governance & Risk Management**

"At PB Fintech, corporate governance is the cornerstone of our operations, ensuring transparency, accountability, and integrity in all our business practices. We are committed to maintaining the highest standards of governance to protect the interests of our shareholders, customers, employees, and other stakeholders."

**Board of Directors:** Our Board of Directors plays a pivotal role in guiding the company's strategic direction, overseeing management, and ensuring that the company adheres to ethical standards and regulatory requirements. The Board is composed of a diverse group of experienced professionals who bring a wealth of knowledge and expertise to our company. Regular meetings are held to discuss and review key issues, ensuring that the company's policies and strategies are aligned with its long-term objectives.

**Committees:** To support the Board in its governance responsibilities, we have established several committees, including the Audit Committee, Risk



Rajiv Gupta, President, Group Strategic Initiatives, **Risk Management & Public Policy** 

Management Committee, and Corporate Social Responsibility (CSR) Committee. These committees focus on specific areas of governance and provide detailed oversight and guidance.

Ethics and Compliance: Our Code of Conduct sets out the ethical principles and standards that all employees and directors are expected to adhere to. We have a robust compliance framework in place to ensure adherence to legal and regulatory requirements, and we conduct regular training programs to promote a culture of integrity and accountability.

"Policybazaar is dedicated to accelerating insurance growth and penetration nationwide, supporting the IRDAI's ambitious goal of 'Insurance for All by 2047'. Our engagement with the insurance ecosystem has yielded notable achievements, including recognition as 1st Runner Up in IRDAI's Bima Manthan Hackathon for our pioneering approach to 'Last mile insurance coverage'. We continue to engage constructively with regulators and industry bodies, driving initiatives that promote universalization and democratization of insurance."



#### Deepti Rustagi, Group Head, Legal & Compliance

#### Shareholder Engagement:

We believe in open and transparent communication with our shareholders. Regular updates are provided through various channels, including annual and quarterly reports, investor presentations, and our corporate website. Shareholders are encouraged to participate in our Annual General Meeting (AGM) and other investor events.

#### **Risk Management**

Effective risk management is critical to our success and sustainability. At PB Fintech, we have developed a comprehensive risk management framework that enables us to identify, assess, and mitigate risks across our business.

 Risk Management Framework: Our risk management framework is designed to address a wide range of risks, including financial, operational, strategic, and compliance risks. The framework is regularly reviewed and updated to ensure it remains relevant and effective in the face of changing market conditions and emerging threats.



 Risk Identification and Assessment: We employ a systematic approach to identify and assess risks at both the enterprise and operational levels. This involves regular risk assessments,

## STATUTORY REPORTS

scenario analysis, and stress testing to evaluate the potential impact of various risk factors on our business.

- **Risk Mitigation:** Once risks are identified and assessed, we implement appropriate risk mitigation strategies. These may include risk avoidance, risk transfer, risk reduction, and risk acceptance, depending on the nature and severity of the risk. We also maintain a robust system of internal controls to prevent and detect potential issues.
- **Business Continuity Planning:** To ensure the continuity of our operations in the event of a disruption, we have developed a comprehensive Business Continuity Plan (BCP). The BCP outlines the procedures and processes to be followed in the event of an emergency, ensuring that critical functions can be maintained or quickly restored.
- **Technology and Cybersecurity:** As a Fintech company, we place a high priority on technology and cybersecurity risk management. We have implemented advanced security measures to protect our systems and data from cyber threats. Regular security assessments, penetration testing, and employee training are conducted to enhance our cybersecurity posture.
- Monitoring and Reporting: Continuous monitoring and reporting are essential components of our risk management process. Key risk indicators (KRIs)



are tracked, and regular reports are provided to senior management and the Board of Directors. This ensures that risks are promptly identified and addressed, and that our risk management practices remain effective.

Culture of Risk Awareness: We foster a culture of risk awareness across the organization. Employees at all levels are encouraged to identify and report potential risks, and risk management is integrated into our decision-making processes. This proactive approach helps us to anticipate and respond to risks more effectively.

In conclusion, our commitment to strong corporate governance and effective risk management underpins our ability to deliver sustainable value to our shareholders and other stakeholders. We will continue to enhance our governance and risk management practices to support our long-term growth and success.

# **Directors' Report**

#### Dear Member(s).

The Board of Directors of your Company takes pleasure in presenting the Sixteenth (16th) Annual Report on the business and operations of the PB Fintech Limited ("the Company") together with the Audited Standalone & Consolidated Financial Statements and the Auditor's Paisabazaar-Credit marketplace focused on credit Report thereon for the financial year ended March 31, availability and convenience for all. We provide credit 2024.

#### COMPANY OVERVIEW AND STATE OF COMPANY AFFAIRS

PB Fintech Limited has built India's largest online platform for Insurance & Lending products. It is an umbrella entity comprising of India's leading marketplaces that offer end-to-end insurance & credit solutions to consumers. Our platforms simplify complex choices, present personalized solutions & enable smart financial decisions. We leverage technology & data to drive product & process innovation for our partners as well as for our own operations. Our business model benefits from network effects resulting from consumerpull, deep understanding of risk & best-in-class service. We operates through following key business segments:

Policybazaar-Insurance marketplace focused on the Indian middle-class families buying protection against the 3Ds (Death, Disease and Disability). We provide end to end insurance solutions to the retail consumers (choice of products, the most convenient way of buying and policy management & claim support). We believe

that the quality of business, which includes honest customer declarations, sharp risk assessment and complete product disclosure, is critical for the long term growth of the industry, and we are a positive force in that endeavour.

options across consumer segments and help them make the right decisions using proprietary algorithms. Paisabazaar is also the largest destination for consumers to access their credit scores and manage the same.

PB Partners- At PB Partners, we have leveraged our experience of technology integrations and servicing with our insurance partners at our mothership Policybazaar, thus replicating strong end-to-end digitally integrated journeys. We have a unique ondemand payout mechanism and a wholesome mobile application for our partners. Now it is enablement platform for more than 200k partners to help them manage insurance sales using technology.

**PB UAE**- We offer a wide range of financial products and services, such as insurance, loans, credit cards, and accounts through Policybazaar.ae across UAE. We are the only provider offering a free access to region's leading credit monitoring service that helps consumers learn & improve their credit scores and unlock better offers".

#### **Highlights of Financial Performance**

A brief overview on Standalone and Consolidated Financial Performance for the Financial Year ('FY') ended March 31, 2024 is as follows:

				(Amou	ınt in lakhs)	
S.	S. Particulars		Standalone		Consolidated	
No.	Particulars	2023-24	2022-23	2023-24	2022-23	
1	Revenue from operations	11,029	13,415	3,43,768	2,55,785	
2	Add: Other income	25,211	19,474	38,057	25,899	
3	Total income (1 +2)	36,240	32,889	3,81,825	2,81,684	
	Expenditure					
	a. Employee benefit expense	23,839	38,198	1,64,412	1,53,960	
	b. Depreciation and amortization expense	305	374	8,872	6,382	
	c. Advertising and promotion expense	6,282	303	89,901	1,35,725	
	d. Network and internet expenses	459	461	11,478	9,686	
	e. Other expense	841	878	96,603	22,574	
4	Total expenditure	31,726	40,214	3,71,266	3,28,327	
5	EBITDA (3-4+3b)	4,819	-6,951	19,431	-40,261	

#### S. Particulars No.

- 6 Finance costs
- 7 Profit/(loss) before tax and exceptional item (3
- 8 Exceptional item
- 9 Share of loss of associates
- Profit/(loss) before tax (7-8-9) 10
- 11 Tax expense
- 12 Profit/(loss) after tax (10-11)

Other comprehensive income

Items that may be reclassified to profit or loss

Exchange differences on translation of foreign operations

Changes in the fair value of debt instruments at [gain/(loss)]

#### Items that will not be reclassified to profit or los

Share of other comprehensive income/(loss) of associate

Remeasurement of post employment benefit obligations [gain/(loss)]

Income tax relating to Items that will not be reclassified to profit and loss

Other comprehensive income/(loss) for the yea of tax

Total comprehensive income/(loss) for the year

A detailed analysis of the financial performance of FY23 and stood at ₹4,819 Lakhs in comparison with ₹ (6,951) Lakhs in FY23. Net Profit after tax (PAT) from the Company during the year under review is detailed ordinary activities is ₹ 3,619 Lakhs in FY24 as against below: loss of ₹ (7,415) Lakhs in FY23.

#### **Standalone Financial Statements**

The annual audited standalone financial statements for the financial year ended March 31, 2024 have been The Consolidated Financial Statements have been prepared in accordance with the Companies (Indian prepared in accordance with the Companies (Indian Accounting Standards) Rules, 2015 (Ind-AS) prescribed Accounting Standards) Rules, 2015 (Ind-AS) prescribed under Section 133 of the Companies Act, 2013 (the Act) under Section 133 of the Act and other recognized and other recognized accounting practices and policies accounting practices and policies to the extent to the extent applicable. applicable.

prepared based on the audited financial statements of the Company, its subsidiaries and associate companies as approved by their respective Board of Directors. On a consolidated basis, your Company achieved net revenue of ₹3,43,768 Lakhs during FY24 as against ₹2,55,785 Lakhs during FY23, up by 34.40% year on vear basis.

On a standalone basis, the revenue from operations for The Consolidated Financial Statements have been FY24 is ₹11,029 lakhs as against ₹13,415 lakhs in the FY23, a decrease of around 17.79% year on year basis. The total income of the Company stood at ₹36,240 Lakhs in FY24, up by 10.19% for FY24 from ₹ 32,889 Lakhs for FY23. The other income of the Company contributed ₹ 25,211 Lakhs to the total income for FY24.

The total expenses for the FY24 stood at ₹ 31,726 Lakhs The total consolidated income of the Company during down by 21.11% for the FY24 from ₹ 40,214 Lakhs for the FY24 stood at ₹3,81,825 Lakhs increased by 35.55% FY23. from ₹2,81,684 Lakhs for FY23. The other income of the Company contributed ₹38,057 Lakhs to the total EBITDA, for FY 2024, was increased by 169.33% over income for FY24.

## STATUTORY REPORTS

(Amount in Joltha)

	(Amount in lakh			unt in lakhs)
	Standalone		Consol	idated
	2023-24	2022-23	2023-24	2022-23
	62	90	2,646	2,136
-4-6)	4,452	-7,415	7,913	-48,779
	27	-	-	-
	-	-	-202	-17
	4,425	-7,415	7,711	-48,796
	806	-0	1,270	-2
	3,619	-7,415	6,441	-48,794
	-	-	-11	500
t FVOCI	-	-	-7	-2
SS				
	-	-	-	-
	-49	19	-317	-227
	-	-	-	1
ar, net	-49	19	-335	272
r	3,570	-7,396	6,106	-48,522

#### **Consolidated Financial Statements**

₹19,431 Lakhs in comparison with ₹ (40,261) Lakhs in shares of the Company are listed, namely, National Lakhs as against a loss of ₹ (48,794) Lakhs in the FY23. Limited ("BSE") on timely basis.

Total Comprehensive Income, in FY24, is reported to SHARE CAPITAL be ₹ 6,106 Lakhs in comparison to total Comprehensive Income of ₹ (48,522) Lakhs in FY23.

#### DIVIDEND

The Directors wish to invest the profits back into the Company for further growth and expansion and therefore did not recommend any Equity dividend for the FY 2023-24. Pursuant to Regulation 43A of SEBI (Listing Obligations and Disclosure Requirements) Regulations, 2015 ("the Listing Regulations"), the Dividend Distribution Policy duly approved by the Board is available on the website of the Company and can be accessed at https://www.pbfintech.in/pdf/Dividend-Distribution-Policy.pdf

#### TRANSFER TO RESERVES

The Company has not proposed to transfer any amount to the reserve during the year under review

#### CHANGE IN THE NATURE OF BUSINESS. IF ANY

There was no change in the nature of business of the Company during the year under review

DETAILS OF SIGNIFICANT AND MATERIAL ORDERS PASSED BY THE REGULATORS OR COURTS OR TRIBUNALS IMPACTING THE GOING CONCERN STATUS AND COMPANY'S OPERATIONS IN FUTURE

There are no significant and material orders passed by the regulators or courts or tribunals impacting the going concern status and Company's operations in future.

#### UTILISATION OF IPO PROCEEDS

During the year under review, the IPO proceeds were utilized as per the objects stated in the prospectus of the Company and pursuant to Regulation 32 of the SEBI Listing Regulations. There were no instances of deviation(s) or variation(s) in the utilization of proceeds as mentioned in the objects stated in the Prospectus dated November 8, 2021, in respect of the Initial Public Offering of the Company. The Company has obtained Monitoring Agency Reports from ICICI Bank Limited ("Monitoring Agency") in terms of Regulation 41 of the Securities & Exchange Board of India (Issue of Capital & Disclosure Requirements) Regulations, 2018, as amended from time to time, for the guarter ended June 30, 2023, September 30, 2023, December 31, 2023 and March 31, 2024 to monitor the utilization of IPO proceeds.

The Company has submitted the statement(s) and

EBITDA, on a consolidated basis, for FY24, stood at Listing Regulations to both the exchanges where the FY23. The net profit after tax for the FY24 is ₹6,441 Stock Exchange of India Limited ("NSE") and BSE

During the year under review, your Company has issued and allotted 10,87,115 equity shares (5,18,505 equity shares on November 13, 2023; 3,67,084 equity shares on December 06, 2023 and 2,01,526 equity shares on January 10, 2024) at an issue price of ₹2/- each to eligible employees who have exercised stock options under PB Fintech Employees Stock Option Plan 2021. Pursuant to the above allotment, the issued & paid up share capital of the Company increased to & stood, as on March 31, 2024, at ₹90.24.06.928 divided into 45,12,03,464 equity shares of ₹ 2/- each.

The fresh shares allotted as aforesaid have been duly listed on the Stock Exchanges.

The authorized share capital of the Company is ₹100,00,00,000/- divided into 49,05,00,000 equity shares of ₹2/- each and 9,50,000 preference shares of ₹20/- each.

Your Company has not issued shares with differential voting rights and sweat equity shares during the FY 2023-24.

#### LISTING OF SHARES

The Company's shares are listed on BSE Ltd. (BSE) & National Stock Exchange of India Ltd. (NSE) with effect from November 15, 2021, post its initial public offering (IPO). Further, trading in Equity Shares was not suspended on Stock Exchanges during FY 2023-24.

The annual listing fees for FY 2023-24 to BSE and NSE has been paid.

#### DEPOSITS

During the year under review, your Company has not invited or accepted any deposits from the public/ members pursuant to the provisions of Sections 73 and 74 of the Companies Act, 2013 read together with the Companies (Acceptance of Deposits) Rules, 2014. Accordingly, disclosure related to deposits as required to be made under the Act are not applicable to the company.

#### DOWNSTREAM INVESTMENT

Your Company is a foreign-owned or controlled company ("FOCC") as on March 31, 2024 in accordance with the provisions of the Foreign Exchange Management Act, 1999 ("FEMA") read with the Foreign Exchange Management (Non Debt Instruments) Rules, 2019 ("NDI Rules"). During the year under review, the company invested in Policybazaar Insurance Brokers report as required under Regulation 32 of the SEBI Private Limited, a wholly-owned subsidiary on November 24, 2023 and at the time of such investment, During the year under review, Insurance Regulatory the Company was not a FOCC and was owned and and Development Authority of India ("IRDAI") vide controlled by resident Indian citizens. Accordingly, the its letter dated February 28, 2024, has approved for said investment does not qualify as indirect foreign upgradation of license of Policybazaar Insurance investment and the compliance related to indirect Brokers Private Limited from Direct Insurance Broker foreign investment as per FEMA and NDI Rules were (Life & General) to Composite Insurance Broker not required to be undertaken by the Company. under IRDAI (Insurance Brokers) Regulations, 2018 ("Regulations"). This will allow the company to deepen SCHEME OF AMALGAMATION the insurance penetration in the country by bringing more technology, process control and data analytics The Company and Makesense Technologies Limited. based innovation into reinsurance capacity.

at their respective Board Meetings, held on April 26, After the closure of financial year under review the 2022, had approved the fresh Scheme of Amalgamation following changes has been made: between PB Fintech Limited ('Transferee Company') and Makesense Technologies Limited ('Transferor Company') and their respective shareholders, under Sections 230 to 232 and other applicable provisions of April 09, 2024. the Act, including rules made thereunder ('Scheme'). Visit Internet Services Private Limited ceased to Upon the said Scheme becoming effective, subject be the step down wholly owned subsidiary of the to the necessary regulatory and statutory approvals, Company w.e.f. May 16, 2024. and pursuant to proportionate share issuance by the Company to the shareholders of the Transferor Visit Health Private Limited ceased to be the step Company, their economic interest in the Company down associate company w.e.f. May 16, 2024. shall remain unchanged.

Further, the Company, on May 18, 2022 had filed scheme of amalgamation along with the other documents to 2024. National Stock Exchange of India Limited and BSE Genesis Insurance Brokers LLC become step down Limited for their In-Principle Approval/ No Objection subsidiary of the Company w.e.f. May 25, 2024. Letter. The National Stock Exchange of India Limited and BSE Limited issued no observation letters to the Further, there has been no material change in the Company on January 06, 2023. As per order dated nature of the business of the subsidiaries during the July 05, 2023 passed by Hon'ble NCLT, meetings of year under review. Equity Shareholders and Unsecured Creditors of the Pursuant to applicable Accounting Standards on Consolidated Financial Statements and Financial Reporting issued by the Institute of Chartered Accountants of India ('ICAI') and as prescribed by Securities and Exchange Board of India (SEBI), Consolidated Financial Statements, which includes the financial information of the subsidiaries, are enclosed and form part of this Annual Report.

Company were held on Saturday, September 02, 2023 and they have approved the Scheme of Amalgamation of Makesense Technologies Limited with the Company and other connected matters. The second motion joint application was filed before Hon'ble Tribunal on September 14, 2023 and the same is under process.

All the relevant documents related to the scheme of amalgamation can be viewed at https://www. pbfintech.in/investor-relations/

#### DETAILS OF SUBSIDIARY / JOINT VENTURES / ASSOCIATE COMPANIES

As on March 31, 2024, the Company has twelve (12) subsidiaries and two (2) associate companies within the meaning of Section 2(87) and 2(6) of the Companies Act. 2013 ("Act") respectively. Out of these, two are material subsidiaries i.e. Policybazaar Insurance Brokers Private Limited and Paisabazaar Marketing and Consulting Private Limited. The required details of material subsidiaries as per Schedule V of SEBI Listing Regulations are disclosed in Corporate Governance Report, which forms a part of the Annual Report.

#### STATUTORY REPORTS

- PB Pay Private Limited was incorporated as a wholly owned subsidiary of the Company w.e.f

- Genesis Group Limited become step down wholly owned subsidiary of the company w.e.f. May 25,

The Form AOC-1, a separate statement containing the salient features of financial statements of its subsidiaries and Associates is attached along with the financial statements of the Company.

Further, the Annual Accounts of the Subsidiary Companies and the related detailed information will be made available to the Members seeking such information at any point of time and the Annual Accounts of the subsidiary companies will also be kept for inspection by any Member at the Corporate Office of the Company. Further, the annual accounts for the FY 2023-24 of all the subsidiary companies are available on the website of the Company at https://www.pbfintech.in/investor-relations/.

Your Company's policy on material subsidiaries is also available on the website at https://www.pbfintech.in/ pdf/Policy-for-Determining-Material-Subsidiaries.pdf

Note: The word "subsidiaries" and "associate year under review as stipulated in Regulation 34(2)(e) companies" used in this Annual Report includes both of the SEBI Listing Regulations is presented in a direct and step-down subsidiaries and both direct and separate section forming part of this Annual Report. indirect associate companies.

MATERIAL CHANGES AND COMMITMENT IF ANY AFFECTING THE FINANCIAL POSITION OF THE COMPANY OCCURRED BETWEEN THE END OF THE FINANCIAL YEAR TO WHICH THIS FINANCIAL STATEMENTS RELATE AND THE DATE OF THE REPORT

There have been no material changes and commitments affecting the financial position of the Company which the Company and the date of the report.

#### MANAGEMENT DISCUSSION & ANALYSIS

The Management Discussion & Analysis Report for the

#### a. Composition:

#### The composition of the Board as on March 31, 2024:

Name of Directors	Position & Category	DIN
Mr. Yashish Dahiya	Chairperson, Executive Director & Chief Executive Officer	00706336
Mr. Alok Bansal	Executive Vice Chairman & Whole Time Director	01653526
Mr. Sarbvir Singh*	Executive Director & Joint Group Chief Executive Officer	00509959
Mr. Kaushik Dutta	Non-Executive, Independent Director	03328890
Mr. Gopalan Srinivasan	Non-Executive, Independent Director	01876234
Mrs. Veena Vikas Mankar	Non-Executive, Independent Director	00004168
Mr. Nilesh Bhaskar Sathe	Non-Executive, Independent Director	02372576
Ms. Lilian Jessie Paul	Non-Executive, Independent Director	02864506
Ms. Kitty Agarwal Non-Executive, Non-Independent Director		07624308

\*The designation of Mr. Sarbvir Singh is changed from Non-Executive Director to Executive Director & Joint Group CEO w.e.f. August 26, 2023.

#### Key Managerial Personnel as on March 31, 2024:

The Key Managerial Personnel ('KMP') of the Company as per Section 2(51) and 203 of the Companies Act are as follows:

	Mr. Yashish Dahiya	Chairperson, Executive Director & Chief Executive Officer	
Mr. Alok Bansal		Executive Vice Chairman & Whole Time Director	
Mr. Sarbvir Singh*		Executive Director & Joint Group Chief Executive Officer	
	Mr. Mandeep Mehta	Group Chief Financial Officer	
Mr. Bhasker Joshi		Company Secretary & Compliance Officer	

\*The designation of Mr. Sarbvir Singh is changed from Non-Executive Director to Executive Director & Joint Group CEO w.e.f. August 26, 2023.

#### b. Induction, Re-appointment and Resignation

During the year under review, the designation of Mr. Sarbvir Singh (DIN: 00509959) is changed from Non-Executive Director to Executive Director & Joint Group CEO w.e.f. August 26, 2023.

During the year under review, Mr. Sarbvir Singh (DIN: 00509959), Director and Ms. Kitty Agarwal, Non Executive Non Independent Director (DIN: 07624308), liable to retire by rotation were re-appointed by the shareholders in the 15th AGM held on September 23, 2023.

#### DIRECTORS AND KEY MANAGERIAL PERSONNEL

As on March 31, 2024, the Board of Directors of your Company comprised of nine Directors, viz., three Executive Directors, one Non-Executive Non-Independent Director, and five Independent Directors, including three women Directors on the Board. The composition of the Board of Directors is in accordance with the provisions of Section 149 of the Act and Regulation 17 of the SEBI Listing Regulations. None have occurred between the end of the financial year of of the Director is debarred from holding or continue to hold the office of director. The composition of the Board of Directors and details of Key Managerial Personnel's, their appointments / re- appointments during the financial year under review is given below:

#### c. Directors liable to retire by rotation

In accordance with the provisions of Section 152 of the Act and Articles of Association of the Company, Mr. Alok Bansal (DIN: 01653526) is liable to retire by rotation at the ensuing AGM and being eligible, offers himself for re-appointment. The Board recommends the reappointment of Mr. Alok Bansal (DIN: 01653526) as Whole Time Director for shareholder's approval at the 16th AGM.

A brief profile, expertise of Director and other details as required under the Act, Regulation 36 of the Listing Regulations and Secretarial Standards - 2 notified by Ministry of Corporate Affairs related to the Director proposed to be reappointed is annexed to the Notice convening the 16th AGM.

#### DECLARATION BY INDEPENDENT DIRECTORS

Pursuant to the provisions under Section 134(3)(d) of the Act, with respect to statement on declaration given by Independent Directors under Section 149(6) of the Act, all the Independent Directors of the Company have given a declaration and have confirmed that they meet the criteria of independence as provided in the said Section 149(6) and relevant Regulation of SEBI Listing Regulations and they have complied with the Code for Independent Directors prescribed in Schedule IV to the Act. Terms and conditions for appointment of Independent Directors are put up on the website of the Company and can be accessed at https://www.pbfintech.in/pdf/Terms-Letter-of-Appointment-of-Independent-Director.pdf

#### MEETING OF BOARD OF DIRECTORS

The Board met six (06) times during the year under review on May 22, 2023, August 07, 2023, August 26, 2023, November 04, 2023, January 30, 2024 and March 20, 2024. The details of attendance of meeting of the Board of Directors held during the year and other relevant information are included in the Corporate Governance Report, which forms part of this Annual Report.

The intervening gap between any two Board meetings were within the period prescribed by the Companies Act, 2013 & SEBI (Listing Obligations and Disclosures Requirements) Regulations, 2015.

#### **BOARD COMMITTEES**

The Company has several Board Committees which have been established as part of the best corporate governance practices and are in compliance with the requirements of the relevant provisions of applicable laws and statutes.

As on March 31, 2024, the Board has six (6) Committees, namely, Audit Committee, Stakeholders' Relationship Committee, Corporate Social Responsibility Committee, Risk Management Committee, Nomination & Remuneration Committee, Business Responsibility and Sustainability Reporting Committee.

The details of the composition, powers, functions, and meetings of the Committee held during the year are given in the Report on Corporate Governance section forming part of this Annual Report.

Further, during the financial year under review, no director/KMP resigned from the Company.

After the closure of financial year under review, Mr. Dhruv Shringi (DIN:00334986) was appointed as an Additional Director in the capacity of Non-Executive Independent Director w.e.f August 06, 2024 based on the recommendation of Nomination and Remuneration Committee and subject to the approval of Shareholders of the Company in the 16th Annual General Meeting.

#### FAMILIARISATION PROGRAMME FOR INDEPENDENT DIRECTORS

In compliance with the requirements of the SEBI Listing Regulations, the Company has put in place a familiarization programme for the Independent Directors to familiarize them with their roles, rights and responsibility as Directors, the working of the Company, nature of the industry in which the Company operates, business model etc. The Programme aims to provide insights into the Company to enable the Independent Directors to understand its business indepth and contribute significantly to the Company. They are given full opportunity to interact with senior management personnel and are provided with all the documents required and/or sought by them to have a good understanding of the Company, its business model and various operations and the industry of which it is a part.

The details of the familiarization programme have been provided under the Corporate Governance Report, which forms part of this Annual Report and also available on the website of the company at the weblink: https://www.pbfintech.in/pdf/pbfintech-ltd-details-offamilirization-programme-new.pdf

#### BOARD EVALUATION

The Company believes that an effective governance framework requires periodic evaluation of the functioning of the Board as a whole, its committees and individual director's performance evaluation. Keeping this belief in mind, the Company on the recommendation of the NRC has established the Performance Evaluation criteria for (a) Board as a whole (b) Committees of the Board (c) Individual Directors (d) Chairman of the Board as required under the Act and provisions of SEBI Listing Regulations. Accordingly, the Board has carried out the annual performance evaluation of its own performance, Chairperson of the Board, the Directors individually as well as the evaluation of the working of its Committees through structured questionnaires covering various aspects of the functioning of Board and its Committees.

Some of the performance indicators based on which the evaluation takes place are - attendance in the meetings, quality of preparation/participation, ability to provide leadership and work as team player. In addition, few criteria for independent Directors include commitment to protecting/enhancing interests of all shareholders and contribution in implementation of best governance practices.

Information on the manner in which a formal annual evaluation for the financial year 2023-24 has been made by the Board of its own performance and that of its Committees, Chairperson and Individual directors is given in the Corporate Governance Report, which forms a part of the Annual Report.

The Board of Directors had expressed their satisfaction to the overall evaluation process.

## SEPARATE MEETING OF INDEPENDENT DIRECTORS

Pursuant to Schedule IV to the Act and the SEBI Listing Regulations, one meeting of Independent Directors was held during the year i.e. on March 20, 2024 without the attendance of Executive Directors and members of Management.

#### AUDITORS AND AUDITORS' REPORT

#### STATUTORY AUDITORS

Pursuant to the provisions of Section 139 of the Companies Act, 2013 read with Companies (Audit and Auditors) Rules, 2014, as amended from time to time, M/s Walker Chandiok & Co LLP having Firm Registration No: 001076N/N500013, were appointed as Statutory Auditors of the Company in the fifteenth Annual General Meeting held of the Company on September 23, 2023 to hold office for a period of five years from the conclusion of the fifteenth Annual General Meeting until the conclusion of the twentieth Annual General Meeting of the Company to be held in the year 2028.

The Notes on the Financial Statements referred to in the Auditors' Report are self-explanatory and do not call for any further comments. The Auditor's Reports on the Standalone and the Consolidated Financial Statements for the financial year ended March 31, 2024 does not contain any qualification, reservation or adverse remark requiring any explanations / comments by the Board of Directors.

#### SECRETARIAL AUDITOR

Pursuant to the provisions of Section 204 read with section 134(3) of the Companies Act, 2013 and rules made thereunder, the Board has appointed Mr. Dhananjay Shukla, Proprietor of M/s Dhananjay Shukla & Associates (CP No. 8271) Company Secretaries, to undertake Secretarial Audit of the company for the FY 2023-24. The Secretarial Audit Report for the year 2023-24 as issued by him in the prescribed form MR-3 is annexed to this Report as Annexure IA. Further, pursuant to amendments under SEBI Listing Regulations and SEBI circular dated 8 February 2019, a report on secretarial compliance as required under Regulation 24A has been submitted to the stock exchanges as obtained from M/s Dhananjay Shukla & Associates for FY 2023-24. The Audit Report does not contain any qualification, reservation or adverse comments requiring reply/ explanation by the Board of Directors.

The Secretarial Auditor in his report mentioned that during the FY 2023-24, the SEBI has imposed a monetary penalty of Rs. 1,00,000 (Rupees One Lakh Only) on Paisabazaar Marketing and Consulting Private Limited ("Paisabazaar"), a wholly owned subsidiary of the Company, for the violation of the provisions of the Regulations 7(2) of The Securities and Exchange Board of India (Investment Advisors) Regulations, 2013, for not having the requisite certification by Mr. Naveen Kukreja, WTD & CEO of the Paisabazaar as mandated under the Securities and Exchange Board of India (Investment Advisors) Regulations, 2013.

The material unlisted subsidiary of the Company namely, Policybazaar Insurance Brokers Private Limited and Paisabazaar Marketing and Consulting Private Limited have also undergone Secretarial Audit for the FY 2023-24 and the Secretarial Audit Reports as issued by Mr. Dhananjay Shukla, Proprietor of M/s Dhananjay Shukla & Associates in the prescribed form MR-3 are annexed to this Report as an Annexure IB and Annexure IC respectively.

#### INTERNAL AUDITORS

The Company has appointed KPMG Assurance and Consulting Services LLP (KPMG) as an Independent Internal Auditors under Section 138(1) of the Act for the FY 2023-24. Internal Audit is governed by the Internal Audit Charter approved by the Audit Committee and outcome of Internal Audits are submitted and presented in the Audit Committee meeting half yearly.

#### FRAUDS REPORTED BY AUDITOR

The Auditor's has not reported any fraud Under Section 143(12) of the Companies Act, 2013 and Rules made there under.

# INTERNAL FINANCIAL CONTROL SYSTEMS AND THEIR ADEQUACY

Your Company has put in place adequate internal financial controls with reference to the financial statements. During the year, such controls were tested and no reportable material weakness in the design or operation was observed.

The Company has also put in place adequate systems of Internal Control to ensure compliance with policies and procedures which is commensurate with size, scale and complexity of its operations. The Internal Audit of the Company is regularly carried out to review the internal control systems and processes. The internal Audit Reports along with implementation and recommendations contained therein are periodically reviewed by Audit Committee of the Board.

#### MAINTAINANCE OF COST RECORDS

The provisions of maintenance of Cost Records as specified by the Central Government under sub-section (1) of Section 148 of the Act are not applicable on the Company.

#### BUSINESS RESPONSIBILITY AND SUSTAINABILITY REPORT

The SEBI Listing Regulations mandates the top one thousand listed entities based on market capitalization to submit a 'Business Responsibility and Sustainability Report' in their Annual Report describing their performance against the nine principles of the 'National Guidelines on Responsible Business Conduct' and disclosures on Environmental, Social and Governance ('ESG') parameters in the format specified by the SEBI. The BRSR Report is a forming part of Annual Report as an Annexure II.

#### DIRECTORS AND OFFICERS INSURANCE ('D AND O INSURANCE')

Pursuant to SEBI Listing Regulations, the Company has taken Directors & Officers insurance ('D&O') from Tata AIG General Insurance Company Ltd.

#### INVESTOR RELATIONS

As per the Circular No. CIR/OIAE/2/2011 dated June 03, 2011 issued by the Securities and Exchange Board of India, Company is timely redressing the Investor Complaints through the SEBI Complaint Redress System (SCORES). As a part of compliance, the Company

has constituted Stakeholders Relationship Committee (SRC) to redress investors' related issues. The SRC comprised of four Members namely Ms. Kitty Agarwal, Chairperson, Mr. Alok Bansal, Member, Ms. Lilian Jessie Paul, Member and Mr. Nilesh Bhaskar Sathe, Member. The details of this Committee is provided in the Corporate Governance Report forming part of the Annual Report.

#### CORPORATE GOVERNANCE REPORT

Your Company has taken adequate steps to adhere to all the stipulations laid down in the SEBI Listing Regulations. The Corporate Governance Report as stipulated under Regulation 34(3) and other applicable Regulations read with Part C of Schedule V of SEBI Listing Regulations, forms part of this Report. The Report on Corporate Governance also contains certain disclosures required under the Companies Act, 2013.

#### CERTIFICATE ON CORPORATE GOVERNANCE

The requisite Certificate from Mr. Dhananjay Shukla, proprietor of M/s Dhananjay Shukla & Associates (C.P. No.: 8271), Company Secretaries in respect of compliance with the conditions of Corporate Governance as stipulated under Regulation 34(3) read with Clause E of Schedule V of the SEBI Listing Regulations, is attached and forms part of the Annual Report.

#### WEBLINK OF ANNUAL RETURN

Pursuant to Section 92(3) read with Rule 12 of the Companies (Management and Administration) Rules, 2014 and Section 134(3)(a) of the Companies Act, 2013, the copy of Annual Return in form MGT-7 for FY 2023-24 will be available at the official website of the Company https://www.pbfintech.in/investor-relations/.

# PARTICULARS OF CONTRACTS OR ARRANGEMENT WITH RELATED PARTIES

The Policy on Related Party Transaction and its materiality is available on the Company's website at https://www.pbfintech.in/pdf/policy-on-related-party-transactions-and-its-materiality-PB-Fintech.pdf?v=2 The details pertaining to composition of Nomination and Remuneration Committee are included in the Corporate Governance Report, which forms part of this Annual Report.

All related party transactions entered during the financial year under review were approved by the audit committee and the board, from time to time and the same are disclosed in the notes forming part of the financial statements provided in this Annual Report. The attention of the Members is drawn to Note No 28 of the standalone financial statements which set out related party disclosures. During the year under review, the Company had not entered into any contract/ arrangement/transaction with the related parties which could be considered material.

All transactions with related parties are in accordance with the policy on related party transactions formulated by the Company. Accordingly, Form No. AOC-2, prescribed under the provisions of Section 134(3) (h) of the Act and rule 8 of the Companies (Accounts) Rules, 2014, for disclosure of details of related party transactions, which are not at "arm's length basis" and also which are "material and at arm's length basis", is not applicable since all the transaction are at arm length basis in ordinary course of business and not material.

# PARTICULARS OF LOANS, GUARANTEES OR INVESTMENT

Particulars of loans, guarantees or investments covered under Section 186 of the Companies Act, 2013 and Schedule V of the SEBI Listing Regulations as at the end of the Financial Year 2023-24 are provided in the notes forming part of the financial statements provided in this Annual Report. All the loans, guarantees and investments made are in compliance with the provisions of Section 186 Companies Act, 2013 and rules thereunder.

#### CODE FOR PREVENTION OF INSIDER TRADING

Your Company has adopted the code of conduct to regulate, monitor & report trading by designated person and their immediate relatives as per the requirements under Securities and Exchange Board of India (Prohibition of Insider Trading) Regulations, 2015. The Code of practice and procedure for fair disclosure of unpublished price sensitive information is in compliance with the provisions of Regulations, 2015 and also available on website of the Company at https:// www.pbfintech.in/pdf/PB-Fintech-Code-of-practicesfor-fair-disclosure-UPSI.pdf

#### NOMINATION AND REMUNERATION POLICY

The policy on nomination and remuneration of Directors, Key Managerial Personnel and Senior Management Personnel have been formulated by Nomination and Remuneration Committee and approved by the Board of Directors of the Company. The policy is guided by the principles and objectives as enumerated under the provisions of the Companies Act, 2013 and the SEBI Listing Regulations. The policy on Nomination and Remuneration is available at the website at https://www.pbfintech.in/pdf/PB-Fintech-Nomination-Remuneration-Policy.pdf.

#### RISK MANAGEMENT POLICY

The Company has adopted a Risk Management Policy in accordance with the provisions of Regulation 21 of SEBI Listing Regulations, which identifies and evaluates business risks and opportunities. The Company recognizes that these risks need to be managed and mitigated to protect the interest of the shareholders and stakeholders, to achieve business objectives and enable sustainable growth. The Company has also constituted a Risk Management Committee in accordance with SEBI Listing Regulations, 2015 and the details of which, including terms of reference, have been mentioned in Corporate Governance Report forming part this Annual Report. The risk management framework is aimed at effectively mitigating Company's various business and operational risks, through strategic actions. Risk management is embedded in critical business activities, functions and processes. It also provides control measures for risk and future action plans. The copy of the risk management policy is available at https://www.pbfintech.in/pdf/PB-Fintech-Risk-Management-Policy.pdf

#### WHISTLE BLOWER POLICY/VIGIL MECHANISM

The vigil mechanism as envisaged in the Companies Act, 2013 and the rules prescribed thereunder and the SEBI Listing Regulations is implemented through the company's whistle blower policy to enable all its employees of the company and its subsidiary companies to report genuine concerns, to provide for adequate safeguards against victimization of persons who use such mechanism and make provision for access to the Chairman of the Audit Committee. The Whistle Blower Policy is uploaded on Company's website and can be accessed at https://www.pbfintech.in/pdf/whistleblower-policy-pbfintech.pdf.

During the year under review, your company did not receive any complaints under the said policy.

#### DIVIDEND DISTRIBUTION POLICY

Your Company's policy on Dividend Distribution is available at the website of the Company at https://www.pbfintech.in/pdf/Dividend-Distribution-Policy.pdf.

#### CORPORATE SOCIAL RESPONSIBILITY

The Company has constituted Corporate Social Responsibility Committee in accordance with the provisions of Companies Act, 2013. As on 31.03.2024, The CSR Committee consist of three directors including two independent directors. The Composition including other details is given in the Corporate Governance Report, which forms part of this Annual Report.

In accordance with the provisions of Section 135 of the Companies Act, 2013 read with the Companies (Corporate Social Responsibility Policy) Amendment Rules, 2014, as amended and read with CSR Policy of the Company, the Company is required to spend two percent of the average net profit of the Company for three immediately preceding financial years calculated as per Section 198 of the Companies Act, 2013 on the activities and programs fulfilling its Corporate Social Responsibilities. As the Company's average net profit of the last three consecutive years (i.e. 2020-21, 2021-22 and 2022-23) is negative, it is not required to spend any amount on CSR activities during the FY 2023-24. The CSR Policy of the Company can be viewed at https:// www.pbfintech.in/pdf/PB-Fintech-Corporate-Social-Responsibility-Policy.pdf

The annual report on CSR including a brief outline of the CSR Policy is enclosed as Annexure III to this Report.

#### COMPLIANCE WITH SECRETARIAL STANDARDS ISSUED BY ICSI

During the year under review, your Company has duly complied with all applicable provisions of Secretarial Standard-1 and Secretarial Standard-2 issued by the Institute of Company Secretaries of India ("ICSI") and notified by Ministry of Corporate Affairs.

#### PARTICULARS OF EMPLOYEES

Pursuant to the provisions of Section 197 of the Companies Act, 2013 read with Rule 5 of the Companies (Appointment and Remuneration of Managerial Personnel) Rules 2014, details of the Employees are set out in Annexure IV.

#### DISCLOSURE AS PER SEXUAL HARASSMENT OF WOMEN AT WORKPLACE (PREVENTION, PROHIBITION AND REDRESSAL) ACT, 2013

Pursuant to the provisions stipulated under Sexual Harassment of Women at Workplace (Prevention, Prohibition and Redressal) Act, 2013, the Company has framed a Policy on Prevention of Sexual Harassment of Women at Workplace. Your Company is fully committed to uphold and maintain the dignity of women working in the Company and has zero tolerance towards any action, which may fall under the ambit of sexual harassment at workplace.

The Company has complied with provisions relating to the constitution of Internal Committee under the Sexual Harassment of Women at Workplace (Prevention, Prohibition and Redressal) Act, 2013 ("POSH"). During the year under review, the number of cases filed and their disposal under Section 22 of the POSH are as follows:

Particulars	Numbers
Number of complaints pending as on the beginning of the financial year	NIL
Number of complaints filed during the financial year	NIL
Number of complaints pending as on the end of the financial year	NIL

#### EMPLOYEE STOCK OPTION PLAN

The Company grants share-based benefits to eligible employees with a view to attract and retain talent, align individual performance with the Company's objectives, and promote increased participation by them in the growth of the Company. The Company has two Employee Stock Option Schemes, namely PB Fintech Employees Stock Option Plan, 2020 ("ESOP 2020") and PB Fintech Employees Stock Option Plan, 2021 ("ESOP 2021").

The shares to which Company's ESOP 2020 relates are held by the Trustees on behalf of Etechaces Employees Stock Option Plan Trust. The individual employees do not have any claim against the shares held by the said ESOP Trust unless they are transferred to their respective de-mat accounts upon exercise of options vested in them. ESOP schemes can be viewed at the website of the company at https://www.pbfintech.in/ investor-relations/.

Under ESOP 2021, the aggregate pool of options available for grant is 2,05,61,725 Options, out of which 1,72,35,146 options have been granted to the Founders and eligible employees. The net pool of options available for grant as at March 31, 2024 is 33,26,579 options.

Further, the details as required to be disclosed under Regulation 14 of the SEBI Share Based Employee Benefit Regulations, 2021 is available on the website of the Company at https://www.pbfintech.in/investor-relations/ and details for ESOP Scheme of the company also forms part of the notes to accounts of the financial statements.

A certificate from Mr. Dhananjay Shukla, Proprietor of M/s Dhananjay Shukla & Associates (CP No. 8271) Company Secretaries with regards to the implementation of the Company's Employee Stock Option Schemes in line with SEBI (Share Based Employee Benefits and

Sweat Equity) Regulations, 2021 will be made available for inspection in electronic mode during the Annual General Meeting.

As required under SEBI (Share Based Employee Benefits and Sweat Equity) Regulations, 2021, the applicable disclosures are available on the website of the company.

PROCEEDING UNDER INSOLVENCY AND BANKRUPTCY CODE, 2016

No application or any proceeding has been filed against the Company under the Insolvency and Bankruptcy Code, 2016 (31 of 2016) ("IBC Code") during the financial year 2023-24.

THE DETAILS OF THE DIFFERENCE BETWEEN AMOUNT OF THE VALUATION DONE AT THE TIME OF ONE TIME SETTLEMENT AND THE VALUATION DONE WHILE TAKING LOAN FROM THE BANKS OR FINANCIAL INSTITUTIONS ALONG WITH THE REASONS THEREOF

The Company has not availed any financial facility from banks or financial institutions during the year under review. Therefore, a one-time settlement does not apply to the Company.

REVISION OF FINANCIAL STATEMENTS AND BOARD REPORT

During the financial year under review, there were no revision in the financial statements and Board Report of the Company.

TRANSFER TO INVESTOR EDUCATION AND PROTECTION FUND

During the financial year under review, the Company was not required to transfer any funds and equity shares to the investor education and protection fund as per the provisions of Section 125 of the Act.

CONSERVATION OF ENERGY. RESEARCH AND DEVELOPMENT/ TECHNOLOGY ABSORPTION/ FOREIGN EXCHANGE EARNING AND OUTGO

The particulars as required under the provisions of Section 134(3)(m) of the Companies Act, 2013 read with Rule 8 of the Companies (Accounts) Rules, 2014 in respect of conservation of energy, technology absorption, foreign exchange earnings and outgo are as under:

#### (A) Conservation of energy:

#### i. Steps taken / impact on conservation of energy;

Considering the nature of the business in which the Company is engaged, operation of the Company is not energy-intensive, however the Company, being a responsible corporate citizen, makes conscious efforts to reduce its energy consumption. To affirm its commitment to Company's ESG Vision and to proactively reduce its carbon footprint, some of the significant measures undertaken by the Company on a continuous basis including during the year, are listed below:

a. Rationalization of usage of electricity and electrical equipment - air-conditioning system, office illumination beverage dispensers, desktops

- b. Installation of LED lights across all floors which almost emit no heat & UV emissions:
- c. Regular monitoring of temperature inside the buildings and controlling the air conditioning system.
- d. Usage of energy efficient illumination fixtures.
- e. VRV/VRF air-conditioned systems are installed that are second generation energy efficient products
- f. All electrical appliances that we are sourcing for the office are 5\* (star) rated for higher energy efficiency.
- ii. Steps taken by the Company for utilizing alternate sources of energy;

The business operations of the Company are not energy-intensive, hence apart from steps mentioned above to conserve energy, the management would also explore feasible alternate sources of energy.

- iii. Capital investment on energy conservation equipment
- In view of the nature of activities carried on by the Company, there is no capital investment made on energy conservation equipment.

#### (B) Technology absorption:

The Company itself operates in the dynamic information technology space. The company has a sizeable team of information technology experts who evaluate technology developments continuously and keep the organization updated.

This allows the Company to serve its users in innovative ways and provide satisfaction and convenience to the users and customers.

#### (C) Foreign Exchange earnings and outgo:

The Foreign Exchange outgo during the year under review in terms of actual outflows was INR 83.11.800/- and there was no foreign earning during the year under review.

#### DIRECTORS' RESPONSIBILITY STATEMENT

Pursuant to the requirement under Section 134(3)(c) and 134(5) of the Companies Act, 2013, with respect to Directors' Responsibility Statement, it is hereby confirmed that:

- a) in the preparation of the Annual Accounts, the applicable accounting standards have been followed along with proper explanation relating to material departures:
- b) the Directors had selected such accounting policies and applied them consistently and made judgments and estimates that are reasonable and prudent so as to give a true and fair view of the state of affairs of the Company as at March 31, 2024 and of the profit of the Company for that year;

- c) the Directors have taken proper and sufficient ACKNOWLEDGEMENT care for the maintenance of adequate accounting records in accordance with the provisions of this Act for safeguarding the assets of the Company and for preventing and detecting fraud and other irregularities;
- d) the Directors have prepared the annual accounts on a going concern basis;
- e) the Directors have laid down internal financial controls to be followed by the Company and that such financial controls are adequate and were operating effectively;
- f) the Directors have devised proper systems to ensure compliance with the provisions of all applicable laws and that such systems were adequate and operating effectively.

Your Directors have pleasure in recording their appreciation for all the quidance and co-operation received from all its customers, members, investors, vendors, partners, bankers, government authorities and other stakeholders for their consistent support to your Company in its operations. Your Directors take this opportunity to place on record their sincere appreciation of the dedication, contribution and commitment of all stakeholders and investors in Company's growth.

For and on behalf of the Board of Directors **PB Fintech Limited** 

#### Sd/-Yashish Dahiya Chairman, Executive Director & CEO DIN: 00706336 Address: Plot No.119, Sector 44, Gurugram-122001, Haryana

Date: August 14, 2024 Place: Gurugram

# **Annexure IA**

Form No. MR-3

## Secretarial Audit Report

## For the financial year ended 31st March 2024 [Pursuant to Section 204(1) of the Companies Act, 2013 and Rule No. 9 of the Companies (Appointment and Remuneration of Managerial Personnel) Rules, 2014]

To,

#### The Members. **PB** Fintech Limited (CIN: L51909HR2008PLC037998) Regd. Office: Plot No.119, Sector-44, Gurgaon, Haryana-122001

We have conducted the Secretarial Audit of the compliance of applicable statutory provisions and the adherence to good corporate practices by PB Fintech Limited (hereinafter called "the Company"). The Secretarial Audit was conducted in a manner that provided us a reasonable basis for evaluating the corporate conducts/ statutory compliances and expressing our opinion thereon.

Based on our verification of the Company's books, papers, minute books, forms and returns filed and other records maintained by the Company and also the information provided by the Company, its officers, agents and authorized representatives during the conduct of Secretarial Audit, we hereby report that in our opinion, the Company has, during the audit period covering the financial year ended 31st March 2024 complied with the statutory provisions listed hereunder and also that the Company has proper Board processes and compliance mechanism in place to the extent, in the manner and subject to the reporting made hereinafter.

We have examined, the books, papers, minute books, forms and returns filed and other records maintained by the Company for the financial year ended 31st March 2024 according to the provisions of:

- i. The Companies Act, 2013 (the Act) and the Rules made thereunder;
- ii. The Securities Contracts (Regulation) Act, 1956 ('SCRA') and the Rules made thereunder;
- iii. The Depositories Act, 1996 and the Regulations and Bye-laws framed thereunder;
- iv. The Foreign Exchange Management Act, 1999 and the Rules and Regulations made thereunder to the extent of Foreign Direct Investment, Overseas Direct Investment and External Commercial Borrowing;
- 1. The Company has formulated code of conduct to v. The following Regulations and Guidelines regulate, monitor, and report trading by Insiders prescribed under the Securities and Exchange read with Schedule B and Regulations 9 of the SEBI Board of India Act, 1992 ('SEBI Act'):-(Prohibition of Insider Trading) Regulations ,2015. a. The Securities and Exchange Board of India For violations of Company's code of conduct by two (Substantial Acquisition of Shares and designated persons, the Audit committee of the Company has issued warning letter to both of them, Takeovers) Regulations, 2011; being the violation their first instance, as per the b. The Securities and Exchange Board of India minutes of the audit committee, as shown to us.

  - (Prohibition of Insider Trading) Regulations, 2015
  - 2. The National Stock Exchange (NSE) had issued a query letter to the company on 10th of March c. The Securities and Exchange Board of India 2023 with respect to announcement made by the (Issue of Capital and Disclosure Requirements) company on 18th of November 2022 regarding the Regulations, 2018; acquisition of YKNP Marketing Management, UAE. d. The Securities and Exchange Board of India The company had duly submitted its reply to the

(Share Based Employee Benefits and Sweat Equity) Regulations, 2021;

- e. The Securities and Exchange Board of India (Issue and Listing of Non-Convertible Securities) Regulations, 2021 (No event took place under this Regulation during Audit period);
- f. The Securities and Exchange Board of India (Registrars to an Issue and Share Transfer Agents) Regulations, 1993 regarding the Companies Act and dealing with client;
- g. The Securities and Exchange Board of India (Delisting of Equity Shares) Regulations, 2009 (No event took place under this Regulation during Audit period); and
- h. The Securities and Exchange Board of India (Buy Back of Securities) Regulations, 2018 (No event took place under this Regulation during Audit period).
- i. The securities and Exchange Board of India (Depositories and Participants) Regulations,
- vi. As identified and confirmed by the management of the Company, there were no specific laws applicable to the Company during the period under audit.

We have also examined compliance with the applicable clauses of the following:

- I. Secretarial Standards issued by The Institute of Company Secretaries of India on Board Meetings (SS-1) and General Meetings (SS-2);
- II. The Securities and Exchange Board of India (Listing Obligations and Disclosure Requirements) Regulations, 2015 ("LODR") read with the Listing agreements as entered by the Company with the Stock Exchanges.

During the period under audit, the Company has generally complied with the provisions of the Acts, Rules, Regulations, Guidelines, Standards, etc. as mentioned above.

#### We further report that -

NSE on March 23, 2023. Further SEBI vide its email communication dated 24th August 2023 had sought certain information with respect to suspected insider trading by certain entities in the scrip of PB fintech Limited for the period of June 8, 2022 to November 18, 2022. The company has submitted its response vide its letter dated September 8, 2023. Again SEBI vide its email dated December 01, 2023 sought further information in the said matter. The company has given its reply dated December 5, 2023. Also the personal hearing was granted to the Company Secretary and Deputy CFO of the Company by the Investigating Authority of the SEBI. As communicated to us by the company and its officers, there is no further communication from the SEBI.

- 3. The NSE vide its letter dated 19th May 2023, sought some information from the company with respect to submission of the Financial Results for the period ended December 31, 2022. The company has submitted its response dated 8th June 2023.
- 4. The company has received email communication dated 8th September 2023 from NSE/BSE regarding seeking some clarification on news item appearing in Media/Publication with reference to recent news item on the Moneycontrol that "PB Fintech jumps 3% on plans to offer insurance Products." The company has submitted its response on the same day i.e. 8th September 2023 and has refuted the abovesaid rumour.

#### We further report that:-

The Board of Directors of the Company is duly constituted with proper balance of Executive Directors, Non-Executive Directors, Independent Directors and Women Director during the Audit Period. The change in the Board of Directors that took place during the period under review were carried out in compliance with the provisions of the Act.

Adequate notice is given to all Directors to schedule the Board Meetings. Agenda and detailed notes on agenda were sent in advance of the meetings and a system exists for seeking and obtaining further information and clarifications on the agenda items before the meeting for meaningful participation at the meeting. The company has installed and maintained a software for managing the sending of Notice, Agenda papers, draft and signed Minutes of the Board and its committees.

All decisions at Board Meetings and Committee Meetings are carried out unanimously as per the minutes, as duly recorded and signed by the Chairman of the meeting of the Board of Directors or Committees of the Board; therefore there were no dissenting views required to be recorded as part of the minutes.

We further report that based on review of compliance mechanism established by the Company and also on the basis of examination of the compliance software/ tool installed and maintained by the company, in our opinion, the adequate systems, processes and control mechanism exist in the Company to monitor and to ensure compliances with applicable and with all applicable laws, rules, regulations and guidelines Date: 07 May 2024 forming part of this report.

We further report that, during the audit period, the Company has undertaken the following major activities in pursuance of the above referred laws, rules, regulations and guidelines etc.

1. The company has again filed the scheme of

amalgamation between the company and Makesense Technologies Limited, wherein the stock exchanges (NSE and BSE) have accorded their in-principle approval and thereafter ,the joint application has been filed with jurisdictional NCLT, Punjab and Haryana at Chandigarh on 23rd April 2023. The matter is pending before the Hon'ble NCLT at Chandigarh.

- 2. The company has made following investments in:
  - i. Equity shares of Policybazaar Insurance Brokers Pvt. Ltd., a wholly owned shares of the company, of Rs. 349.99 Crores pursuant to Section 179(3) and Section 186 of the Companies Act, 2013.
  - ii. Equity shares of PB Fintech FZ-LLC, a wholly owned shares of the company in Dubai UAE, of Rs.39.97 Crores pursuant to Section 179(3) and Section 186 of the Companies Act, 2013.

We further report that during the audit period, the SEBI has imposed a monetary penalty of Rs. 1,00,000 (Rupees One Lakh Only) on Paisabazaar Marketing and Consulting Private Limited ("Paisabazaar"), a wholly owned subsidiary of the Company, for the violation of the provisions of the Regulations 7(2) of The Securities and Exchange Board of India (Investment Advisors) Regulations, 2013, for not having the requisite certification by Mr. Naveen Kukreja, CEO of the Paisabazaar as mandated under The Securities and Exchange Board of India (Investment Advisors) Regulations, 2013.

Further, Paisabazaar has deposited the abovesaid penalty of Rs. 1 lakh and Mr. Naveen Kukreja has obtained the requisite qualification on September 13, 2023.

Furthermore, it may also be noted that the SEBI vide its order dated January 31, 2024, has censured Paisabazaar under Regulations 28 of The Securities and Exchange Board of India (Investment Advisors) Regulations, 2013 and has warned the company to be careful and diligent in the conduct of all its business, including that of having required certifications at all times.

We further report that during the above audit period, there has been no instance of:-

- I) Public/Preferential issue of shares/debentures/ sweat equity etc.
- II) Redemption/buy-back of securities.
- III) Major decisions taken by members in pursuance of the Section 180 of the companies act, 2013.
- IV) Foreign Technical Collaborations.

#### For Dhananjay Shukla & Associates **Company Secretaries**

Sd/-

**Dhananjay Shukla** Proprietor

FCS-5886, CP No. 8271 Peer Review No.2057/2022 UDIN: F005886F000300356

Place: Gurugram

This report is to be read with our letter of even date which is annexed as 'Annexure -A' and forms integral part of this report.

**Enclosure: Annexure-A** 

#### 'Annexure-A'

To, The Members. **PB** Fintech Limited (CIN: L51909HR2008PLC037998) Regd. Office: Plot No.119, Sector-44, Gurgaon, Haryana-122001

Our report of even date is to be read along with this

- 1. Maintenance of secretarial record is the responsibility of the management of the Company. 5. The compliance of the provisions of Corporate and Our responsibility is to express an opinion on these other applicable laws, rules, regulations, standards is secretarial records based on our audit. the responsibility of management. Our examination was limited to the verification of procedures on test 2. We have followed the audit practices and processes basis.
- as were appropriate to obtain reasonable assurance about the correctness of the contents of the 6. The Secretarial Audit Report is neither an Secretarial Records and other relevant records assurance as to the future viability of the Company as maintained by the Company. Further, the nor of the efficiency or effectiveness with which verification was done on test basis to ensure that the management has conducted the affairs of the correct facts are reflected in secretarial records and Company. other relevant records. We believe that the processes For Dhananjay Shukla & Associates and practices we followed and the audit evidences Company Secretaries we have obtained are sufficient and appropriate to provide a reasonable basis for our opinion.
- 3. We have not verified the correctness and Dhananjay Shukla appropriateness of financial records and Books of Proprietor Accounts of the Company. We have not examined FCS-5886, CP No. 8271 the compliance by the Company with applicable Peer Review No.2057/2022 financial laws like Direct tax and Indirect Tax Laws, UDIN: F005886F000300356 since the same has been subject to review by the other designated professionals. Date: 07 May 2024
- 4. Where ever required, we have obtained the

## STATUTORY REPORTS

Management :	repre	sentation ab	out tl	he complian	ce
of laws, rules events etc.	and	regulations	and	happening	of

# Sd/-

- Place: Gurugram

# **Annexure IB**

#### Form No. MR-3

# **Secretarial Audit Report**

#### For the financial year ended 31st March 2024

[Pursuant to Section 204(1) of the Companies Act, 2013 and Rule No. 9 of the Companies (Appointment and Remuneration of Managerial Personnel) Rules, 2014]

To,

#### The Members. **Policybazaar Insurance Brokers Private Limited** (CIN:U74999HR2014PTC0053454) Regd. Office: Plot No.119, Sector-44, Gurgaon, Haryana-122001

We have conducted the Secretarial Audit of the compliance of applicable statutory provisions and the adherence to good corporate practices by Policybazaar Insurance Brokers Private Limited (hereinafter called "the Company") which is the material wholly owned material subsidiary of PB Fintech Limited (A listed entity). The Secretarial Audit was conducted in a manner that provided us a reasonable basis for evaluating the corporate conducts/ statutory compliances and expressing our opinion thereon.

Based on our verification of the Company's books, papers, minute books, forms and returns filed and other records maintained by the Company and also the information provided by the Company, its officers, agents and authorized representatives during the conduct of Secretarial Audit, we hereby report that in our opinion, the Company has, during the audit period covering the financial year ended 31st March 2024 complied with the statutory provisions listed hereunder and also that the Company has proper Board processes and compliance mechanism in place to the extent, in the manner and subject to the reporting made hereinafter.

We have examined, the books, papers, minute books, forms and returns filed and other records maintained by the Company for the financial year ended 31st March 2024 according to the provisions of:

- i. The Companies Act, 2013 (the Act) and the Rules made thereunder;
- ii. The Securities Contracts (Regulation) Act, 1956 ('SCRA') and the Rules made thereunder; (Not applicable as the company is an Unlisted deemed public company)
- iii. The Depositories Act, 1996 and the Regulations and Bye-laws framed thereunder;
- iv. The Foreign Exchange Management Act, 1999 and the Rules and Regulations made thereunder to the extent of Foreign Direct Investment, Overseas Direct Investment and External Commercial Borrowing; (Not applicable during the Audit period)
- v. The following Regulations and Guidelines prescribed under the Securities and Exchange Board of India Act, 1992 ('SEBI Act'):
  - a. The Securities and Exchange Board of India (Substantial Acquisition of Shares and Takeovers) Regulations, 2011; (Not applicable as the company is an Unlisted deemed public company)

- b. The Securities and Exchange Board of India (Prohibition of Insider Trading) Regulations. 2015; (Not applicable as the company is an Unlisted deemed public company)
- c. The Securities and Exchange Board of India (Issue of Capital and Disclosure Requirements) Regulations, 2018; (Not applicable as the company is an Unlisted deemed public company)
- d. The Securities and Exchange Board of India (Share Based Employee Benefits and Sweat Equity) Regulations, 2021; (Not applicable as the company is an Unlisted deemed public company)
- e. The Securities and Exchange Board of India (Issue and Listing of Non-Convertible Securities) Regulations, 2021 (Not applicable to the company as the company is an unlisted public company);
- f. The Securities and Exchange Board of India (Registrars to an Issue and Share Transfer Agents) Regulations, 1993 regarding the Companies Act and dealing with client; (Not applicable as the company is an Unlisted deemed public company)
- g. The Securities and Exchange Board of India (Delisting of Equity Shares) Regulations, 2009 (Not applicable as the company is an Unlisted deemed public company); and
- h. The Securities and Exchange Board of India (Buy Back of Securities) Regulations, 2018 (Not applicable as the company is an Unlisted deemed public company)
- i. The Securities and Exchange Board of India (Depositories and Participants) Regulations, 2018.
- vi. The Company is engaged into the business of Insurance Brokers. As identified and confirmed by the management of the Company, following are the specific laws applicable to the Company during the period under audit. Accordingly, we have examined compliance with the applicable clauses of the following specific laws:-
- a) The Insurance Regulatory and Development Authority of India (Insurance Broker) Regulations, 2018.

We have also examined compliance with the applicable clauses of the following:

- Secretarial Standards issued by The Institute of Company Secretaries of India on Board Meetings (SS-1) and General Meetings (SS-2);
- II. The Securities and Exchange Board of India (Listing Obligations and Disclosure Requirements) Regulations, 2015 ("LODR") read with the Listing

opinion, the adequate systems, processes and control agreements as entered by the Company with the Stock Exchanges. (Not applicable as the company is mechanism exist in the Company to monitor and to an Unlisted deemed public company) ensure compliances with all applicable laws, rules, regulations and guidelines forming part of this report.

During the period under audit, the Company has complied with the provisions of the Acts, Rules, Regulations, Guidelines, Standards, etc. as mentioned above

We further report that: During the year under review, the company had filed an application with the IRDAI for upgradation of the license from the Direct Insurance Broker (Life and General) to a composite Insurance Broker under the Insurance Regulatory and Development Authority of India (Insurance Broker) Regulations, 2018. The IRDAI has granted in principal approval on 16th February 2024.

We further report that: The Board of Directors of the Company is duly constituted with proper balance of Executive Directors, Non-Executive Directors, Independent Directors and Women Director during the Audit Period. There was no changes in the Board of Directors during the period under review.

Adequate notice is given to all Directors to schedule the Board Meetings. Agenda and detailed notes on agenda were sent in advance of the meetings and a system exists for seeking and obtaining further information and clarifications on the agenda items before the meeting for meaningful participation at the meeting. The company has installed and maintained a software for managing the sending of Notice, Agenda papers, draft and signed Minutes of the Board and its committees.

All decisions at Board Meetings and Committee Meetings are carried out unanimously as per the minutes, as duly recorded and signed by the Chairman of the meeting of the Board of Directors or Committees of the Board; therefore there were no dissenting views required to be recorded as part of the minutes.

We further report that based on review of compliance mechanism established by the Company and also on the basis of examination of the compliance software/ tool installed and maintained by the company, in our

#### STATUTORY REPORTS

We further report that, during the audit period, the Company has not undertaken any activity having a major bearing on the Company's Affairs in pursuance of the above referred laws, rules, regulations and quidelines etc.

During the year under review the company has issued 58,02,002 Equity Shares of Rs.10 each at premium of Rs. 593.24 to its holding company on right issue basis in accordance with Section 62(1)(a) of the Companies Act.2013.

We further report that during the above audit period, there has been no instance of:-

- I) Public/Preferential issue of shares/debentures/ sweat equity etc.
- II) Redemption/buy-back of securities.
- III) Major decisions taken by members in pursuance of the Section 180 of the companies act. 2013.
- IV) Merger/amalgamation/reconstruction, etc.
- V) Foreign Technical Collaborations.

#### For Dhananjay Shukla & Associates **Company Secretaries**

#### Sd/-

#### **Dhananjay Shukla** Proprietor

FCS-5886, CP No. 8271 Peer Review No.2057/2022 UDIN: F005886F000300422

Date: 07 May 2024 Place: Gurugram

This report is to be read with our letter of even date which is annexed as 'Annexure -A' and forms integral part of this report.

**Enclosure: Annexure-A** 

#### 'Annexure-A'

To, The Members. Policybazaar Insurance Brokers Private Limited (CIN:U74999HR2014PTC0053454) Regd. Office: Plot No. 119, Sector-44, Gurgaon, Haryana-122001

Our report of even date is to be read along with this 4. Where ever required, we have obtained the letter:

- 1. Maintenance of secretarial record is the responsibility of the management of the Company. Our responsibility is to express an opinion on these 5. secretarial records based on our audit.
- 2. We have followed the audit practices and processes as were appropriate to obtain reasonable assurance about the correctness of the contents of the Secretarial Records and other relevant records as maintained by the Company. Further, the verification was done on test basis to ensure that correct facts are reflected in secretarial records and other relevant records. We believe that the processes and practices we followed and the audit evidences we have obtained are sufficient and appropriate to provide a reasonable basis for our opinion.
- 3. We have not verified the correctness and appropriateness of financial records and Books of Accounts of the Company. We have not examined the compliance by the Company with applicable financial laws like Direct tax and Indirect Tax Laws, since the same has been subject to review by the other designated professionals.

- Management representation about the compliance of laws, rules and regulations and happening of events etc.
- The compliance of the provisions of Corporate and other applicable laws, rules, regulations, standards is the responsibility of management. Our examination was limited to the verification of procedures on test hasis
- 6. The Secretarial Audit Report is neither an assurance as to the future viability of the Company nor of the efficiency or effectiveness with which the management has conducted the affairs of the Company.

For Dhananjay Shukla & Associates **Company Secretaries** 

Sd/-

Dhananjay Shukla FCS-5886, CP No. 8271 Peer Review No.2057/2022 UDIN: F005886F00300422

Date: 07 May 2024 Place: Gurugram

# **Annexure IC**

Form No. MR-3

## **Secretarial Audit Report**

For the financial year ended 31st March 2024 [Pursuant to Section 204(1) of the Companies Act, 2013 and Rule No. 9 of the Companies (Appointment and Remuneration of Managerial Personnel) Rules, 2014]

To.

The Members, Paisabazaar Marketing and Consulting Private Limited (CIN:U74900HR2011PTC044581) Regd. Office: Plot No.135P, Sector-44, Gurgaon, Haryana-122001

We have conducted the Secretarial Audit of the compliance of applicable statutory provisions and the adherence to good corporate practices by Paisabazaar Marketing and Consulting Private Limited (hereinafter called "the Company") which is the material wholly owned material subsidiary of PB Fintech Limited (A listed entity w.e.f 15th November 2021). The Secretarial Audit was conducted in a manner that provided us a reasonable basis for evaluating the corporate conducts/ statutory compliances and expressing our opinion thereon.

Based on our verification of the Company's books, papers, minute books, forms and returns filed and other records maintained by the Company and also the information provided by the Company, its officers, agents and authorized representatives during the conduct of Secretarial Audit, we hereby report that in our opinion, the Company has, during the audit period covering the financial year ended 31st March 2024 complied with the statutory provisions listed hereunder and also that the Company has proper Board processes and compliance mechanism in place to the extent, in the manner and subject to the reporting made hereinafter.

We have examined, the books, papers, minute books, forms and returns filed and other records maintained by the Company for the financial year ended 31st March 2024 according to the provisions of:

- i. The Companies Act, 2013 (the Act) and the Rules made thereunder;
- public company)
- vi. The Company is engaged into the business of providing online aggregation services for the ii. The Securities Contracts (Regulation) Act, 1956 financial products. As identified and confirmed by ('SCRA') and the Rules made thereunder; (Not the management of the Company, following is the applicable as the company is an Unlisted deemed specific law applicable to the Company during the period under audit. Accordingly, we have examined compliance with the applicable clauses of the iii. The Depositories Act, 1996 and the Regulations and Bye-laws framed thereunder; following specific laws:-
- iv. The Foreign Exchange Management Act, 1999 and the Rules and Regulations made thereunder to the extent of Foreign Direct Investment, Overseas Direct Investment and External Commercial Borrowing ; (Not applicable during the Audit period)
- v. The following Regulations and Guidelines prescribed under the Securities and Exchange Board of India Act, 1992 ('SEBI Act'):
  - a. The Securities and Exchange Board of India (Substantial Acquisition of Shares and Takeovers) Regulations, 2011; (Not applicable as the company is an Unlisted deemed public company)
  - b. The Securities and Exchange Board of India

(Prohibition of Insider Trading) Regulations, 2015; (Not applicable as the company is an Unlisted deemed public company)

- c. The Securities and Exchange Board of India (Issue of Capital and Disclosure Requirements) Regulations, 2018; (Not applicable as the company is an Unlisted deemed public company)
- d. The Securities and Exchange Board of India (Share Based Employee Benefits and Sweat Equity) Regulations, 2021; (Not applicable as the company is an Unlisted deemed public company)
- e. The Securities and Exchange Board of India (Issue and Listing of Non-Convertible Securities) Regulations, 2021 (Not applicable to the company as the company is an unlisted public company);
- f. The Securities and Exchange Board of India (Registrars to an Issue and Share Transfer Agents) Regulations, 1993 regarding the Companies Act and dealing with client; (Not applicable as the company is an Unlisted deemed public company)
- g. The Securities and Exchange Board of India (Delisting of Equity Shares) Regulations, 2009 (Not applicable as the company is an Unlisted deemed public company); and
- h. The Securities and Exchange Board of India (Buy Back of Securities) Regulations, 2018 (Not applicable as the company is an Unlisted deemed public company)
- i. The Securities and Exchange Board of India (Depositories and Participants) Regulations, 2018

1. The Securities and Exchange Board of India (Investment Advisors) Regulations, 2013 to read with applicable provisions of the Securities and Exchange Board of India Act, 1992 ('SEBI Act')

We have also examined compliance with the applicable clauses of the following:

- I. Secretarial Standards issued by The Institute of Company Secretaries of India on Board Meetings (SS-1) and General Meetings (SS-2);
- II. The Securities and Exchange Board of India (Listing Obligations and Disclosure Requirements) Regulations, 2015 ("LODR") read with the Listing

agreements as entered by the Company with the Stock Exchanges. (Not applicable as the company is an Unlisted deemed public company)

During the period under audit, the Company has complied with the provisions of the Acts, Rules, Regulations, Guidelines, Standards, etc. as mentioned above except reported hereunder:-

**1.** During the year under review , for the violation of the provisions of the Regulations 7(2) of The Securities and Exchange Board of India (Investment Advisors) Regulations, 2013, the SEBI has imposed a monetary penalty of Rs. 1,00,000 (Rupees One Lakh Only) under the Section 15 EB of the SEBI Act, 1992 for not having the requisite certification by Mr. Naveen Kukreja .CEO of the company as mandated under The Securities and Exchange Board of India (Investment Advisors) Regulations, 2013.

Further, the company has deposited the abovesaid penalty of Rs. 1 lakh and Mr. Naveen Kukreja has obtained the requisite qualification on September 13 2023

Furthermore, it may also be noted that the SEBI vide its order dated January 31, 2024, has issued a censured the company under Regulations 28 of The Securities and Exchange Board of India (Investment Advisors) Regulations, 2013 and has warned the company to be careful and diligent in the conduct of all its business, including that of having required certifications at all times.

We further report that: The Board of Directors of the Company is duly constituted with proper balance of Executive Directors, Non-Executive Directors, Independent Directors and Women Director during the Audit Period. There was no changes in the Board of Company Secretaries Directors during the period under review.

Adequate notice is given to all Directors to schedule the Board Meetings. Agenda and detailed notes on agenda were sent in advance of the meetings and a system Peer Review No.2057/2022 exists for

seeking and obtaining further information and Date: 07 May 2024 clarifications on the agenda items before the meeting for meaningful participation at the meeting. The company has installed and maintained a software for managing the sending of Notice, Agenda papers, draft and signed Minutes of the Board and its committees.

All decisions at Board Meetings and Committee Enclosure: Annexure-A

Meetings are carried out unanimously as per the minutes, as duly recorded and signed by the Chairman of the meeting of the Board of Directors or Committees of the Board: therefore there were no dissenting views required to be recorded as part of the minutes.

We further report that based on review of compliance mechanism established by the Company and also on the basis of examination of the compliance software/ tool installed and maintained by the company, in our opinion, the adequate systems, processes and control mechanism exist in the Company to monitor and to ensure compliances with applicable laws, rules, regulations and guidelines forming part of this report.

We further report that, during the audit period, the Company has not undertaken any activity having a major bearing on the Company's Affairs in pursuance of the above referred laws, rules, regulations and quidelines etc.

We further report that during the above audit period, there has been no instance of:-

- I) Public/Right/Preferential issue of shares/ debentures/sweat equity etc.
- II) Redemption/buy-back of securities.
- III) Major decisions taken by members in pursuance of the Section 180 of the companies act, 2013.

IV) Merger/amalgamation/reconstruction, etc.

V) Foreign Technical Collaborations

For Dhananjay Shukla & Associates

#### Sd/-

Dhananjay Shukla FCS-5886, CP No. 8271 UDIN: F005886F000300400

Place: Gurugram

This report is to be read with our letter of even date which is annexed as 'Annexure -A' and forms integral part of this report.

#### 'Annexure-A'

To, The Members. Paisabazaar Marketing and Consulting Private Limited (CIN:U74900HR2011PTC044581) Regd. Office: Plot No.135P, Sector-44, Gurgaon, Haryana-122001

letter:

- 1. Maintenance of secretarial record is the responsibility of the management of the Company. Our responsibility is to express an opinion on these secretarial records based on our audit.
- 2. We have followed the audit practices and processes as were appropriate to obtain reasonable assurance hasis about the correctness of the contents of the Secretarial Records and other relevant records 6. The Secretarial Audit Report is neither an as maintained by the Company. Further, the assurance as to the future viability of the Company verification was done on test basis to ensure that nor of the efficiency or effectiveness with which correct facts are reflected in secretarial records and the management has conducted the affairs of the other relevant records. We believe that the processes Company. and practices we followed and the audit evidences For Dhananjay Shukla & Associates we have obtained are sufficient and appropriate to **Company Secretaries** provide a reasonable basis for our opinion.
- Sd/-3. We have not verified the correctness and Dhananjay Shukla appropriateness of financial records and Books of Proprietor Accounts of the Company. We have not examined FCS-5886, CP No. 8271 the compliance by the Company with applicable Peer Review No.2057/2022 financial laws like Direct tax and Indirect Tax Laws, UDIN: F005886F000300400 since the same has been subject to review by the other designated professionals.

## STATUTORY REPORTS

- Our report of even date is to be read along with this 4. Where ever required, we have obtained the Management representation about the compliance of laws, rules and regulations and happening of events etc.
  - The compliance of the provisions of Corporate and 5. other applicable laws, rules, regulations, standards is the responsibility of management. Our examination was limited to the verification of procedures on test

Date: 07 May 2024 Place: Gurugram

# **Annexure II**

#### BUSINESS RESPONSIBILITY AND SUSTAINABILITY REPORT

#### Dear Stakeholders,

We are pleased to present the Business Responsibility and Sustainability Reporting (BRSR) report for PB Fintech Limited, a company that has been at the forefront of innovation in the fintech space. Our company was efficient systems in our offices. We are also working incorporated in 2008 and has since grown to become a leading player in the Indian fintech sector.

We are committed to ensuring that our company operates responsibly and sustainably. Our commitment to sustainability is reflected in our Business Responsibility and Sustainability Reporting Policy, which was approved by our Board of Directors in February 2023. This policy is aligned with the National Guidelines on Responsible Business Conduct (NGRBC) 2018 and the United Nations Sustainable Development Goals (SDGs).

Our company's flagship brand, Policybazaar is a leading insurance web aggregator that helps customers compare and purchase insurance policies from various providers. Our platform has made it easier for customers to find the best insurance deals, and we have been instrumental in increasing insurance penetration I would like to take this opportunity to thank our in India.

Paisabazaar, another key brand under our umbrella, is a leading online lending marketplace that has revolutionized the way Indians access credit. Our platform connects borrowers with lenders, providing them with a wide range of financial products and services. We are proud to have served millions of customers and have disbursed over ₹1 trillion in loans since our inception.

At PB Fintech, we recognize the importance of sustainability and are committed to reducing our environmental impact. We have implemented various initiatives to reduce our carbon footprint, including the use of renewable energy sources and energytowards reducing waste and increasing recycling in our operations.

Our commitment to sustainability extends beyond our own operations. We are working with our suppliers and partners to ensure that they adhere to our sustainability standards and practices. We believe that responsible business practices are essential for long-term success and are committed to making a positive impact on the communities we serve.

In this BRSR report, we have provided detailed information on our sustainability initiatives, including our environmental, social, and governance (ESG) performance. We have also disclosed our material issues, which are critical to our business and stakeholders.

stakeholders for their continued support and trust in our company. We are committed to transparency and accountability and will continue to work towards making a positive impact on the environment, society, and our stakeholders.

#### Sincerely,

Yashish Dahiya - Chairman & CEO

Alok Bansal - Executive Vice Chairman & Whole Time Director

We have built India's largest online platform for **Insurance** & Lending products



#### SECTION A: GENERAL DISCLOSURES

#### I. Details of the listed entity

- 1. Corporate Identity Number (CIN) of the Listed E
- 2. Name of the Listed Entity
- 3. Year of Incorporation
- 4. Registered Office Address
- 5. Corporate Address
- 6. E-mail id
- 7. Telephone
- 8. Website
- 9. Financial year for which reporting is being dor
- 10. Name of the Stock Exchange(s) where shares a
- 11. Paid up Capital (INR)
- 12. Name and contact details (telephone, email add of the person who may be contacted in case of queries on the BRSR report
- 13. Reporting boundary Are the disclosures under report made on a standalone basis (i.e., only for entity) or on a consolidated basis (i.e. for the en all the entities which form a part of its consolid financial statements, taken together)
- 14. Name of assurance provider
- 15. Type of assurance obtained

#### II. Products / Services - As on 31st March, 2024

16. Details of business activities (accounting for 90% of the Turnover):

#### S. No

٩o.	Description of Main Activity	Description of Business Activity	% of Turnover of the entity
	Information and Communication	Other information & communication service activities	100

17. Products/Services sold by the entity (accounting for 90% of the entity's Turnover):

#### S. No. Product/Service

- 1. Insurance Web aggregator / Insurance Broker
- 2. Other information and communication service

#### **III.** Operations

1.

18. Number of locations where plants and/or operations/offices of the entity are situated:

Location	Number of plants	Number of offices	Total
National	-	107	107
International	-	2	2

19. Markets served by the entity:

a. Number of locations

Locations	
National (No. of States)	
International (No. of Countries)	

- **b**. What is the contribution of exports as a percentage of the total turnover of the entity? Nil
- c. A brief on types of customers Our customers include persons from all income

## STATUTORY REPORTS

Entity	L51909HR2008PLC037998
	PB FINTECH LIMITED
	2008
	Plot 119, Sector 44, Gurugram- 122001, Haryana
	Plot 119, Sector 44, Gurugram- 122001, Haryana
	investor.relations@pbfintech.in, complianceofficer@pbfintech.in
	0124-4562907
	www.pbfintech.in
ne	FY2024 (1st April 2023 to 31st March 2024)
are listed	BSE Ltd. (BSE), and National Stock Exchange of India Ltd. (NSE)
	90,24,06,928/-
dress) any	Mr. Bhasker Joshi, Company Secretary bhasker@policybazaar.com
er this r the ntity and dated	Disclosures made in this report are on a consolidated basis and pertain to all subsidiary companies of PB Fintech Limited.
	Not Applicable
	Not Applicable

	NIC Code	% of total contributed Turnover
services	66220	80%
e activities	63119	20%

National Market

2 (Dubai & Abu Dhabi)

profiles who use our flagship digital platform such as Policybazaar and Paisabazaar that leverage the power of technology, data, and innovation and enable them to compare, choose and apply for insurance & lending products as well as personal credit products respectively.

THE BUZZ

#### Q&A

# "Health, life insurance growth drivers for us"

Yashish Dahiya, Chairman & CEO of PB Fintech, talks about focussing on growth, sustaining profit, and the challenges the insurance industry is facing

#### BY TEENA JAIN KAUSHAL

**PB FINTECH—THE** parent company of Policybazaar and Paisabazaar-turned profitable for the first time 22 | in Q3FY24. It reported a consolidated net profit of ₹38 crore, compared to

a loss of ₹87 crore in the year-ago period and a loss of around ₹20 crore in the previous quarter. Yashish Dahiya, Chairman & CEO of PB Fintech, talks to Business Today about Policybazaar's idea of growth, importance of back-end integration, and more. Edited excerpts:

#### ....

#### How has FY24 been so far in terms of growth and profitability?

We're exceeding expectations in terms of growth, maybe by about 10%. Profit is just a by-product for us, but it's pretty much on expected lines and is on track. Our focus is 80% on growth, knowing that profit follows. I think if you have growth, profit will eventually come. And

done well. So, we feel good about it [profit]. ....

I think the growth part has

#### In Q3FY24, Policybazaar made a profit for the first time. Will this be sustainable? The answer is yes. But

please understand that

your fixed costs cannot grow. See, all internet businesses at a very fundamental level have something called operating leverage. It means that when you do incremental business, the investments are huge, which is why they incur losses in the initial years.

will keep changing because

from new initiatives. This year we are making losses of over₹170 crore on new initiatives and both those [operating leverage and losses] and the fixed costs are now being covered well by the core business. So once you get to that stage, any incremental growth starts to flow to

## **"OUR FOCUS IS 80% ON GROWTH. KNOWING THAT PROFIT FOLLOWS. I THINK** THE GROWTH PART HAS DONE WELL. SO, WE FEEL GOOD ABOUT IT [PROFIT]"

profit is, again, a byproduct. Our business has reached a stage where it just has to make profits and if you go back to whatever we've been saying in previous interviews, it was always [going to be profitable in] Q3FY24. So it was exactly on expected lines. The margin is a combination of seasonality and

growth because as you keep growing, the margin

the bottom line, because your fixed costs do not grow as much. I think if you look at the last twothree years, even though our fixed costs have grown at a slower rate, they have not declined.

#### .... What are your growth drivers?

When you talk about our own product mix, maybe

Business Today 28 April 2024

**IV. Employees** 

20. Details as at the end of Financial Year: a. Employees and workers (including differently abled):

	Particulars		М	ale	Female		
S. No.		Total (A)	No. (B)	% (B / A)	No. (C)	% (C / A)	
			EMPL	OYEES	NO. (C)	% (C / A)	
1.	Permanent (D)	18441	14140	77%	4301	23%	
2.	Other than Permanent (E)	1658	952	57%	706	43%	
3.	Total employees (D + E)	20099	15092	75%	5007	25%	

## \*Note: The Company does not have any workers as defined in the guidance note on BRSR.

#### b. Differently abled Employees and workers:

			М	ale	Female		
S. No.	Particulars	Total (A)	No. (B)	% (B / A)	No. (C)	% (C / A)	
			EMPL	OYEES	EMPLOYEES		
1.	Permanent (D)	21	18	86%	3	14%	
2.	Other than Permanent (E)	3	2	67%	1	33%	
3.	Total employees (D + E)	24	20	83%	4	17%	

21. Participation/Inclusion/Representation of women

	Total	No. and percen	tage of Females
	(A)	No. (B)	% (B / A)
Board of Directors	9	3	33.3%
Key Management Personnel	4	0	0%





## And if you're making a significant amount of money, they're hoping they have a break-even performance, because at some point your operating margin has to cover your fixed costs.

We have been operating at roughly about 40 to 45% operating margin in the core business, and that has now reached a stage where it is taking care of all fixed costs, including the losses

## STATUTORY REPORTS

#### 22. Turnover rate for permanent employees and workers

		FY 2023-24			FY 2022-23	;	FY 2021-22			
	Male	Female	Total	Male	Female	Total	Male	Female	Total	
Permanent Employees	86%	105%	91%	101%	108%	104%	83%	98%	87%	

\*Increase in turnover is driven by infant attrition (0-1) in contact centre operations which is owing to the two factors- higher quality standards in new hire training assessment and certification as well as surge in contact centre openings in the market. Removing infant attrition, there is degrowth in attrition from 70% in 22-23 to 58.54% in 23-24 (till March). Annualised attrition in corporate functions and non-operations for FY24 is 25.95%.

#### V. Holding, Subsidiary and Associate Companies (including joint ventures)

23. (a) Names of holding / subsidiary / associate companies / joint ventures

S. No.	Name of the holding / subsidiary / associate companies / joint ventures (A)	Indicate whether holding / Subsidiary/ Associate / Joint Venture	% of shares held by listed entity	Does the entity indicated at column A, participate in the Business Responsibility initiatives of the listed entity? (Yes/No)
1	Policybazaar Insurance Brokers Private Limited	Wholly Owned Subsidiary	100.00%	Yes
2	Paisabazaar Marketing and Consulting Private Limited	Wholly Owned Subsidiary	100.00%	Yes
3	Docprime Technologies Private Limited	Wholly Owned Subsidiary	100.00%	Yes
4	ICALL Support Services Private Limited	Wholly Owned Subsidiary	100.00%	Yes
5	Accurex Marketing and Consulting Private Limited	Wholly Owned Subsidiary	100.00%	Yes
6	PB Markting and Consulting Private Limited	Wholly Owned Subsidiary	100.00%	Yes
7	Pb Fintech FZ- LLC	Wholly Owned Subsidiary	100.00%	Yes
8	PB Financial Account Aggregators Private Limited	Wholly Owned Subsidiary	100.00%	Yes
9	Myloancare Ventures Private Limited	Subsidiary	70.10%	Yes
10	Visit Internet Services Private Limited	Step down Wholly Owned Subsidiary	100.00%	Yes
11	YKNP Marketing Management -LLC	Step down Associate Company	26.72%	No
12	ZPHIN Computer Systems and Software Designing-LLC	Step down Wholly Owned Subsidiary	100.00%	Yes
13	MLC Finotech Private Limited	Step down Subsidiary	70.10%	Yes
14	Visit Health Private Limited	Step down Associate Company	41.50%	No



#### VI. CSR Details

- 24. (i) Whether CSR is applicable as per section 135 of Companies Act, 2013: (Yes/No) - YES\*
- (ii) Turnover (in Rs.) Rs. 110.29 Crores (FY 2023-24)

#### VII. Transparency and Disclosures Compliances

# Responsible Business Conduct:

	Grievance		FY 2023-24		FY 2022-23				
Stakeholder group from whom complaint is received	Redressal Mechanism in Place (Yes/No) (If yes, then provide web-link for grievance redress policy)	Number of filed during the year	Number of pending resolution at close of the year	Remarks	Number of filed during the year	Number of pending resolution at close of the year	Remarks		
Communities	Y*	-	-	-	-	-	-		
Investors (Other than Shareholders)	Y**	-	-	-	-	-	-		
Shareholders	Y**	2	0	-	-	-	-		
Employees and workers	Y***	17	0	-	18	2	2 complaints pending on closure of the FY 2022-23 are closed.		
Customers	Y****	11134	130	Out of 130 complaints, 25 complaints are currently open and under process.	7918	12	12 complaints pending on closure of the FY 2022-23 are closed.		
Value Chain Partners	Y****	-	-	-	-	-	-		

\*There are several mechanisms in place to receive and address grievances from the community such as access to e-mail ID of Legal and Compliance officer, Website, Customer helpline/Toll-free number, and the offline outlets of the organization. The grievances from community are addressed by Legal and Compliance officer along-with Stakeholders' Relationship Management Committee of the Board on a case-to-case basis.

\*\*Board has constituted several Committees of Directors with adequate delegation of powers to focus effectively on issues and ensure expedient resolution of diverse matters. The Stakeholders' Relationship Committee deals with all the grievances and of the Investors and Shareholders. In addition to this investor can contact the Company Secretary & Compliance Officer or Investor Relations Head through their email id and contact number, which are updated on the website of the company. Investors also have the recourse to each out to the Registrar and Transfer Agent (RTA) of the company and can also register their or concerns with SEBI Redressal Mechanism i.e., SCORES Portal.

\*\*\*The details of grievance redressal mechanism for employees and workers are provided in Principle 3, point No. 6.

number/Toll-free number, website, App and every outlet as provided in Principle 9, point No. 1. Policies & grievance redressal mechanism are accessible on https://www.pbfintech.in/investor-relations/

26. Overview of the entity's material responsible business conduct issues

Please indicate material responsible business conduct and sustainability issues pertaining to environmental and social matters that present a risk or an opportunity to your business, rationale for identifying the same, approach to adapt or mitigate the risk along-with its financial implications, as per the following format

(iii)Net worth (in Rs.)- Rs. 7,729.37 Crores (As on 31st March'24)

\*As the Company's average net profit of the last three consecutive years (i.e 2020-21, 2021-22 & 2022-23) is negative, it is not required to spend any amount on CSR activities during the FY 2023-24.

25. Complaints / Grievances on any of the principles (Principles 1 to 9) under the National Guidelines on

- \*\*\*\* The various mechanisms in place to receive and respond to consumer and feedback are Customer helpline
- \*\*\*\*\* / Grievances from Value Chain Partners are addressed by relevant Departments on a case-to-case basis. No have been received from communities and value chain partners during the FY 2022-23 and FY 2023-24.

S. No.	Material issue identified	Indicate whether risk or opportunity (R/O)	Rationale for identifying The risk / opportunity	In case of risk, approach to adapt or mitigate	Financial implications of the risk or opportunity (Indicate positive or negative implications)
1	Information Security and Data Privacy	R	PB Fintech Limited provides information services to customers with technology enabled platforms that offer convenient access to insurance, credit, and other financial products to make informed purchase decisions. To effectively deliver value to stakeholders, the information security and data privacy becomes very important.	Solutions like WAF, next-gen firewall, endpoint security, cloud workload security, URL proxy, cloud security groups, logging & monitoring, cyber threat intelligence are in place to ensure adequate protection against security breaches. Processes like user access rights review, database access review, principle of granting least privilege and backup management among others are defined, documented, and implemented to further strengthen the security.	-ve
2	Talent Management	R	Our team being our biggest strength the importance of Talent Management is very crucial for the success of the organization objectives.	We continue to invest and reinvest in organizational talent in the form of paid courses, in-house training, soft- skill sessions, at the time of joining and during the job tenure. Our HR policies are procedures are aligned to attract and retain the best talents. The post-Covid era has been about raising the bar when it comes to employee engagement. For example, at Policybazaar, the Jeeto Apna Ghar contest, which gives high performing employees a chance to win their own home, has been a key motivator for employees and has helped slash the attrition rate.	+ve
3	Financial Literacy Awareness	Ο	Financial literacy awareness is much desired so that people can take right action for their financial safety and security. This becomes more so important in our country where still a large section of the community depends upon informal channels for their insurance and financial needs.	As part of our Community work we launched "Financial Literacy" program to 100 Final Year undergraduate students at each of the locations Gurgaon, Chennai, Kolkata and Mumbai. The total duration of the program was 20 Hrs. in offline mode and with a placement of 50% of which 50 eligible students had been placed within the organization. Till date we have trained more than 6000 school and college students on financial literacy.	+ve

#### SECTION B: MANAGEMENT AND PROCESS DISCLOSURES

This section is aimed at helping businesses demonstrate the structures, policies and processes put in place towards adopting the NGRBC Principles and Core Elements.

We have implemented Business Responsibility and Sustainability Policy, which is aligned with the 9 principles of National Guidelines on Responsible Business Conduct (NGRBC). We also have implemented following specific policies regarding each of the 9 principles of NGRBC.

Principle P1:	Principle P2:	Principle P3:
Transparency & Accountability	Product Responsibility	Employee Development
<ul> <li>Code of Conduct</li> <li>Gifting and Anti-Bribery Policy</li> <li>Code of Conduct for Prevention of Insider Trading Policy</li> <li>Whistle Blower Policy</li> <li>Code of conduct for board of directors and senior management personnel</li> <li>Code for fair disclosure of unpublished price sensitive information</li> <li>Policy on board diversity</li> <li>Policy of related party transactions</li> </ul>	<ul> <li>Business Responsibility and Sustainability Report</li> </ul>	<ul> <li>Code of Conduct</li> <li>Anti-Sexual Harassment Policy</li> <li>Equal Opportunity Policy</li> <li>Gifting and Anti-Bribery Policy</li> <li>Work From Home Policy</li> <li>Workplace Privacy for Employees</li> <li>Rewards &amp; Recognition Policy</li> </ul>
Principle P4:	Principle P5:	Principle P6:
Stakeholder Engagement	Human Rights	Environment Principle
<ul> <li>Corporate Social Responsibility Policy</li> <li>Charter of the Stakeholders' Relationship Committee</li> </ul>	<ul><li>Anti-Sexual Harassment Policy</li><li>Equal Opportunity Policy</li></ul>	• EHS Policy
Principle P7:	Principle P8:	Principle P9:
Policy Advocacy	Inclusive Growth	Customer Value
<ul> <li>Business Responsibility and Sustainability Report</li> </ul>	<ul> <li>Corporate Social Responsibility Policy</li> </ul>	<ul> <li>Data Privacy Policy</li> <li>SOP for Escalation Management</li> </ul>

#### **Disclosure Questions**

#### Policy and management processes

- a. Whether your entity's policy/policies cover each price core elements of the NGRBCs. (Yes/No)
- b.Has the policy been approved by the Board? (Yes/No
- c. Web Link\* of the Policies, if available
- 2. Whether the entity has translated the policy into prod No)
- 3. Do the enlisted policies extend to your value chain pa No)
- 4. Name of the national and international codes/certification standards (e.g., Forest Stewardship Council, Fairtrac Alliance, Trustee) standards (e.g., SA 8000, OHSAS, ISO by your entity and mapped to each principle.
- 5. Specific commitments, goals and targets set by th defined timelines, if any.
- 6. Performance of the entity against the specific commi and targets along-with reasons in case the same are

## STATUTORY REPORTS

nciple P5: nan Rights			Prino Envi		P6: ent Pi	rincij	ole					
nti-Sexual Hara blicy	• EH	• EHS Policy										
jual Opportunit	y Poli	су										
ciple P8: usive Growth				Principle P9: Customer Value								
orporate Social esponsibility Po	licy				vacy l Escala		/ Mana	agem	ent			
	Р 1	P 2	Р 3	Р 4	Р 5	P 6	P 7	P 8	P 9			
rinciple and its	Y	Y	Y	Y	Y	Y	Y	Y	Y			
No)	Yes											
	https	://wv	vw.pb	finteo	ch.in/	inves	tor-re	latio	ns/			
ocedures. (Yes /	Y	Y	Y	Y	Y	Y	Y	Y	Y			
partners? (Yes/	Ν	N	N	N	Ν	N	N	N	N			
ade, Rainforest	Guide 2019	Policies has been made as per the National Guidelines on Responsible Business Conduct, 2019 released by the Ministry of Corporate Affairs.										
he entity with	are b	ased	gies, l on en mer s	viron	ment							
nitments, goals e not met.	Not A	Applio	cable									

Governance, leadership, and oversight

- 7. Statement by director responsible for the business The message from our CEO and Whole-time Director responsibility report, highlighting ESG related challenges, has been included at the beginning of this report. targets and achievements (listed entity has flexibility regarding the placement of this disclosure)
- 8. Details of the highest authority responsible for Implementation and oversight of the Business implementation and oversight of the Business Responsibility Responsibility Policies and the decision making on policy (ies). sustainability related issues is the responsibility of the Business Responsibility and Sustainability Committee (BRSR Committee) of the Board of Directors, which comprises of following members as on March 31, 2024: 1. Mr. Yashish Dahiya- Chairman, Executive Director & Chief Executive Officer (Chairperson) 2. Mr. Alok Bansal - Executive Vice-Chairman and Whole Time Director 3. Mr. Sarbvir Singh - Executive Director & Joint Group CEO (Member) 4.Mr. Mandeep Mehta- Group Chief Financial Officer (Member) 5.Mr. Naveen Kukreja- CEO & WTD of Paisabazaar (Member)

9.Does the entity have a specified Committee of the Board/ BRSR Committee of the Board is the highest authority Director responsible for decision making on sustainability for implementation and oversight of the Business Responsibility policies related issues? (Yes / No). If yes, provide details.

10. Details of Review of NGRBCs by the Company:

Subject for Review	Indicate whether review was undertaken by Director / Committee of the Board/ Any other Committee									Frequency (Annually/ Half yearly/ Quarterly/ Any other – please specify)							
P       P								-		P 6	P 7	P 8	P 9				
Performance against above policies and follow up action	The review has been done by Business Responsibility and Sustainability Committee. The frequency of the review is annua by the Business Responsibility and Sustainability Committee and subcommittee reviews on half yearly basis.									,							
Compliance with statutory requirements of relevance to the principles, and, rectification of any non-compliances	con to th	Compliance with the laws of the land is the first step in responsible business conduct. The compliance review with all the statutory requirements of relevance to the principles of National Guidelines on Responsible Business Conduct has been done by the respective committees of the Board.							nce								

11. Has the entity carried out independent assessment/ evaluation of the working of its policies by an external agency? (Yes/No). If yes, provide name of the agency.

No, the assessment / evaluation of the working of its policies is being done internally as part of the business operating policies and procedures.

12. If answer to question (1) above is "No" i.e., not all Principles are covered by a policy, reasons to be stated:

Р 1	P 2	P 3	P 4	P 5	P 6	P 7	P 8	P 9
Not Applicable								
	P 1							

#### govern themselves with integrity, and in a manner SECTION C: PRINCIPLE WISE PERFORMANCE that is Ethical, Transparent and Accountable DISCLOSURE

We are committed to upholding exemplary governance This section is aimed at helping entities demonstrate standards, fostering a value system centered on their performance in integrating the Principles and professionalism, honesty, integrity, and high moral Core Elements with key processes and decisions. and ethical conduct for the benefit of all stakeholders. The information sought is categorized as "Essential" We have established appropriate frameworks, policies, and "Leadership." While the essential indicators and protocols to uphold this principle, guiding our are expected to be disclosed by every entity that is directors, key management personnel (KMPs), and mandated to file this report, the leadership indicators employees to prevent violations and take prompt action may be voluntarily disclosed by entities which aspire against any infractions. Furthermore, our company to progress to a higher level in their quest to be socially, has implemented a Whistleblower Policy, enabling environmentally, and ethically responsible. employees and external parties to report any concerns or grievances related to breaches of our Code of Conduct

#### PRINCIPLE 1 - Businesses should conduct and

#### **Essential Indicators**

Segment	Total number of training and awareness programmes held	Topics / principles covered under the training and its impact	% age of persons in respective category covered by the awareness programmes			
Board of Directors	2	All Principles	100%			
Key Managerial Personnel	2	All Principles	100%			
Employees other than BoD and KMPs	9	Principles relevant to their respective functional area	100%			

the entity's website):

				Мо	netary	
		Name of the regulatory/ enforcement agencies/ judicial institutions	Amount (In INR)	Brief of the Case	Has an appeal been preferred? (Yes/No)	
	Sr. No.	NGRBC Principle	Name of the regulatory/ enforcement agencies/ judicial institutions	Amount (In INR)	Brief of the Case	Has an appeal been preferred? (Yes/No)
Penalty/ Fine Settlement Compounding fee	1	Principle 1	Securities Exchange Board of India	INR 1,00,000/-	During the year under review, for the violation of the provisions of the Regulations 7(2) of the Securities and Exchange Board of India (Investment Advisors) Regulations, 2013, the SEBI has imposed a monetary penalty of Rs. 1,00,000 (Rupees One Lakh Only) on Paisabazaar Marketing and Consulting Pvt Ltd ("the company"), wholly owned subisidiary of PB Fintech Ltd, under the Section 15EB of the SEBI Act, 1992 for not having the requisite certification by Mr. Naveen Kukreja, WTD & CEO of the company as mandated under The Securities and Exchange Board of India (Investment Advisors) Regulations, 2013. Further, the company has deposited the abovesaid penalty of Rs. 1 lakh and Mr. Naveen Kukreja has obtained the requisite qualification on September 13, 2023. Furthermore, it may also be noted that the SEBI vide its order dated January 31, 2024, has issued a censured the company under Regulations 28 of The Securities and Exchange Board of India (Investment Advisors) Regulations, 2013 and has warned the company to be careful and diligent in the conduct of all its business, including that of having required certifications at all times.	No

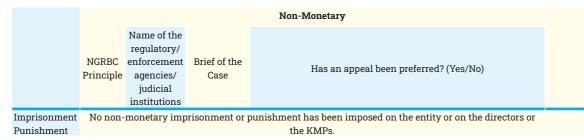
## STATUTORY REPORTS

or unethical conduct.

#### 1. Percentage coverage by training and awareness programmes on any of the principles during the financial year:

2. Details of fines / penalties /punishment/ award/ compounding fees/ settlement amount paid in proceedings (by the entity or by directors / KMPs) with regulators/ law enforcement agencies/ judicial institutions, in the financial year, in the following format. (Note: the entity shall make disclosures based on materiality as specified in Regulation 30 of SEBI (Listing Obligations and Disclosure Obligations) Regulations, 2015 and as disclosed on

#### PB FINTECH LIMITED Annual Report 2023-2024



3. Of the instances disclosed in Question 2 above, details of the Appeal / Revision preferred in cases where monetary or non-monetary action has been appealed.

Case Details	Name of the regulatory/enforcement agencies/judicial institutions
--------------	---

Not applicable as no fines/penalties etc. has been levied or paid by the organization

4. Does the entity have an anti-corruption or antibribery policy? If yes, provide details in brief and if available, provide a web-link to the policy.

The Code of Conduct covers the anti-corruption and anti-bribery policies of the organization. The company has also adopted a policy on Gifting and Anti-Bribery during the FY 2023-24. https://www.pbfintech.in/pdf/pb-fintech-groupgifting-and-anti-bribery-policy-v1.0.pdf

5. Number of Directors/KMPs/employees/workers against whom disciplinary action was taken by any law enforcement agency for the charges of bribery/ corruption:

No disciplinary action was taken by any law enforcement agency for the charges of bribery/ corruption against any of the Directors/KMPs/ employees for the FY 2023-24 and 2022-23.

6. Details of with regard to conflict of interest:

No complaint was received with regard to conflict of interest of the Directors, KMPs or any other employee.

Provide details of any corrective action taken or underway on issues related to fines / penalties / action taken by regulators/ law enforcement agencies/judicial institutions, on cases of corruption and conflicts of interest.

This is not applicable as no fines / penalties / action has been taken by regulators/ law enforcement agencies/judicial institutions, on cases of corruption and conflicts of interest.

8. Number of days of accounts payables (Accounts payable \*365) / Cost of goods/services procured) in the following format:

	FY 2023 – 24	FY 2022-23
Number of days of accounts payables	55.81	66.67

#### 9. Open-ness of business

Provide details of concentration of purchases and sales with trading houses, dealers, and related parties alongwith loans and advances & investments, with related parties, in the following format:

Parameter	Metric	FY 2023-24	FY 2022-23
Concentration of	a.Purchases from trading houses as % of total purchases	-	-
purchases*	b. Number of trading houses where purchases are made from	-	-
	c. Purchases from top 10 trading houses as % of total purchases from trading houses	-	-
	a.Sales to dealers / distributors as % of total sales	-	-
Parameter	b.Number of dealers/distributors to whom sales are made	-	-
Concentrations of sales	c. Sales to top 10 dealers / distributors as % of total sales to dealers / distributors	-	-
	a.Purchases (Purchases with related parties / Total Purchases)	6.37%	8.27%
	b.Sales (Sales to related parties / Total Sales)	3.86%	5.45%
Share of RPTs	c. Loans & advances (Loans & advances given to related parties / Total loans & advances)	11.08%	0.00%
	d.Investments (Investments in related parties / Total Investments made)	45.51%	43.56%

\*Not applicable as the nature of the business doesn't entail any purchase of raw-material or input materials.

#### Leadership Indicator

1. Awareness programs conducted for value chain partners on any of the Principles during the financial year:

PB Fintech has been planning to formulate formal training programmes for our value chain partners to educate them on the 9 Principles of NGRBC.

We have devised strategies to enhance resource 2. Does the entity have processes in place to avoid/ efficiency in our operations by incorporating manage conflict of interests involving members of environmentally sustainable installations, such as the Boards? (YES/NO) if yes, provide the details of energy-efficient equipment. We prioritize sourcing the same. goods and services necessary for our business operations from local small and medium enterprises Yes, the company has a Code of Conduct for affiliated with the Company. Additionally, we prioritize directors and senior management which requires hiring local employees for various manpower services all concerned to act in the interest of the company whenever feasible.

and ensure that any other business or personal

#### **Essential Indicators**

R

C

entity, respectively.

	Current Financial Year 2023-24	Previous Financial Year 2022-23	Details of improvements in environmental and social impacts			
R & D	Not applicable, considering the nature of the operations					
Capex	Not applicable, considering the nature of the operations					

is applicable to the entity's activities (Yes / No). If 2. a. Does the entity have procedures in place for yes, whether the waste collection plan is in line sustainable sourcing? (Yes/No) with the Extended Producer Responsibility (EPR) No. The company is not producing any products plan submitted to Pollution Control Boards? If not, and hence the sustainable procurement is not provide steps taken to address the same.

directly relevant, however we are in process to establish a sustainable sourcing policy.

b. If yes, what percentage of inputs were sourced sustainably?

Once the sustainable sourcing policy is in place, the percentage of sustainable sourced inputs will be tracked.

- 3. Describe the processes in place to safely reclaim your products for reusing, recycling and disposing at following format. the end of life, for (a) Plastics (including packaging) No, not applicable as industry is not producing any (b) E-waste (c) Hazardous waste and (d) other waste. physical product This is not applicable since the company is not producing any physical product.
- 2. If there are any significant social or environmental concerns and/or risks arising from production or 4. Whether Extended Producer Responsibility (EPR)



association does not involve any conflict of interest with the operations of the Company. In case of any actual or potential conflict of interest, the Director concerned is required to immediately report the same to the Board of Directors.

#### PRINCIPLE 2 - Businesses should provide goods and services in a manner that is sustainable and safe

1. Percentage of R&D and capital expenditure (capex) investments in specific technologies to improve the environmental and social impacts of product and processes to total R&D and capex investments made by the

- Extended Producer Responsibility (EPR) is not applicable since the company is not producing any physical product.
- Leadership Indicator
- Has the entity conducted Life Cycle Perspective / Assessments (LCA) for any of its products (for manufacturing industry) or for its services (for service industry)? If yes, provide details in the

#### **Directors' Report**

disposal of your products / services, as identified in the Life Cycle Perspective / Assessments (LCA) or through any other means, briefly describe the same along-with action taken to mitigate the same.

No, not applicable since company is not producing any physical product

3. Percentage of recycled or reused input material to total material (by value) used in production (for manufacturing industry) or providing services (for service industry).

Not applicable since company is not producing any physical product

4. Of the products and packaging reclaimed at end of life of products, amount (in metric tonnes) reused, recycled, and safely disposed, as per the following format:

Not applicable.

5. Reclaimed products and their packaging materials

#### Essential Indicators

1. a. Details of measures for the well-being of employees:

			% of employees covered by								
Category	Total (A)	Health insurance		Accio		Maternity benefits		Paternity Benefits		Day Care facilities	
		Number (B)	% (B / A)	Number (C)	% (C / A)	Number (D)	% (D / A)	Number (E)	% (E / A)	Number (F)	% (F / A)
			Permanent employees								
Male	14140	14140	100%	14140	100%	NA	-	14140	100%	12022	85%
Female	4301	4301	100%	4301	100%	4301	100%	NA	-	4078	95%
Total	18441	18441	100%	18441	100%	4301	100%	14140	100%	16100	87%
				Other tha	an Perma	anent emp	loyees				
Male	952	952	100%	935	98%	NA	-	0	0%	0	0%
Female	706	706	100%	706	100%	706	100%	NA	-	0	0%
Total	1658	1658	100%	1641	99%	706	100%	0	0%	0	0%

b. Details of measures for the well-being of workers:

Not Applicable

c. Spending on measured towards well -being of employees and workers (including permanent and other than permanent) in the following format:

	FY 2023-24	FY 2022-23
Cost Incurred on well-being measures as a % of total revenue of the company	0.43%	0.35%

2. Details of retirement benefits, for Current FY and Previous Financial Year.

		FY 2023-24		FY 2022-23			
Benefits	No. of employees covered as a % of total employees	No. of workers covered as a % of total workers	Deducted and deposited with the authority (Y/N/N.A.)	No. of employees covered as a % of total Employees	No. of workers covered as a % of total workers	Deducted and deposited with the authority (Y/N/N.A.)	
PF	100	NA	Y	100%	NA	Y	
Gratuity	100	NA	NA	100%	NA	NA	
ESI	37	NA	Y	40.04%	NA	Y	
Other - Pls. specify	-	-	-	-	-	-	

(as percentage of products sold) for each product category. Not applicable.

#### PRINCIPLE 3 - Businesses should respect and promote the well-being of all employees, including those in their value chains

Our company prioritizes the welfare of our workforce, viewing them as our greatest asset. Through various initiatives such as paid courses, in-house training programs, and ongoing development opportunities, we invest in nurturing organizational talent from entry into the company throughout their tenure. Additionally, we provide comprehensive corporate health insurance, modern maternity plans, and stress management workshops to support employee well-being and promote workplace productivity. These efforts aim to ensure access to medical care, ease financial burdens, and raise awareness about mental health, ultimately fostering a healthier and more productive workforce.

#### 3. Accessibility of workplaces

Are the premises / offices of the entity accessibl to differently abled employees and workers, as pe the requirements of the Rights of Persons with Disabilities Act, 2016? If not, whether any steps are being taken by the entity in this regard.

We do not have a ramp facility in Building No. 109 116 and 135P as it's not feasible due to high stair entrance. In case any requirement is observed to cater the same our security and housekeeping staff are available to assist our differently abled

#### 5. Return to work and Retention rates of permanent employees and workers that took parental leave.

	Permanent	Employees
Gender	Return to work rate	Retention rate
Male	100%	91%
Female	96%	70%
Total	98%	81%

workers? If yes, give details of the mechanism in brief.

Permanent Norkers	We have an Employee Grievance Redressa committee, a first level escalation and, a s out to the committees to formally file a gri
	either via email or via the Company's digi on the Company's intranet. are dealt with in unbiased and impartial enquiries based up
Permanent Employees	with a chargesheet at the beginning of an opportunity to be heard, to defend the Committee endeavours to complete the
Other than Permanent Employees	days and communicate its findings and its The report of the committee is treated as an be awarded appropriate punishment. The p of service/contract. A record of the enquiry document of reprimand is additionally place

## 7. Membership of employees and worker in association(s) or Unions recognized by the listed entity: There are no employee association(s) or unions recognized by the company.

#### 8. Details of training given to employees and workers:

	Total (A)	FY 2023-24				FY 2022-23				
Category		On Health and safety measures*		On Skill upgradation*		Total (D)		lth and neasures		Skill dation
		No. (B)	% (B / A)	No. (C)	% (C / A)		No. (E)	% (E / D)	No. (F)	% (F / D)
Employees										
Male	14140	13700	97%	12500	88%	10921	10506	96.2%	9064	83.0%
Female	4301	4295	100%	3900	91%	3397	3268	96.2%	2786	82.0%
Total	18441	17995	98%	16400	89%	14318	13774	96.2%	11,850	82.8%

\*Health and safety: Data includes joiners upto Feb'23 as the last workshop was held in early March'23. March'23 joiners were trained post closure of FY22-23. Skill upgradation include in-house induction, online and offline product and process refreshers, external and paid courses and certification programs.

## STATUTORY REPORTS

le er		employees. Rest all our buildings have ramp facilities either fixed or movable. Other locations are also covered with this facility.
ih re	4.	Does the entity have an equal opportunity policy as per the Rights of Persons with Disabilities Act, 2016? If so, provide a web-link to the policy.
9, rs d, ig ed		Yes, the entity does have an equal opportunity policy as per the Rights of Persons with Disabilities Act, 2016. The policy is accessible on https://www.pbfintech.in/pdf/equal-employment- opportunity-policy.pdf.

6. Is there a mechanism available to receive and redress grievances for the following categories of employees and

#### Yes/No (If yes, then give details of the mechanism in brief)

al policy in place, under which three EGRC committees - core second level escalation are constituted. Employees can reach rievance or to appeal the decision of a lower level committee, ital employee help-desk called PB Support which is available in a confidential manner. The committees are entrusted to run pon the principles of natural justice. The respondent is served enquiry. Both the complainant and the respondent are given nselves, to present evidence and to bring forth witnesses. The nquiry within a reasonable period but not beyond 15 working recommendations for action to the HR Head/Committee Head. in enquiry report on the basis of which an erring employee can ounishment can range from a verbal warning upto termination y proceedings is maintained by the company and the report / aced in the personnel file of the employee(s).

#### 9. Details of performance and Career development reviews of employees:

Category Employees*	Total (A)	FY 2023-24 No. (B)	% (B / A)	Total (C)	FY 2022-23 No. (D)	% (D / C)
Male	14140	14140	100%	10921	8969	82%
Female	4301	4301	100%	3397	2684	79%
Total	18441	18441	100%	14318	11653	81%

The company follows an annual appraisal cycle for which employees joining uptill 31st December are eligible for increments in the next year. Joiners from 1st January onwards are eligible for increment in the next financial year and receive pro-rated increment for the number of months served in excess of 12 months.

#### 10. Health and safety management system:

a. Whether an occupational health and safety management system has been implemented by the entity? (Yes/ No). If yes, the coverage of such a system?

Yes, the health and safety management system covers all employees at all facilities of the organization. Some of the infrastructure measures that have been undertaken to ensure health and safety of employees are as follows:

- Timely Maintenance and upkeep of electrical / plumbing equipment
- CCTV Surveillance and Monitoring
- Access Control for critical areas
- Physical Security of premises
- Fire and safety deployment and maintenance at premises
- · Carry out sanitization and pest control across all facilities
- Catering to Medical Emergency and ensuring medical kits are available for timely help
- Maintaining Washroom Checklist for consistent hygiene
- Ensuring safe / filtered drinking water
- Office infrastructure is clean and hygienic
- Chair / workstations are ergonomic and well-maintained
- b. What are the processes used to identify work-

related hazards and assess risks on a routine and non-routine basis by the entity?

The Company communicates, involves, and actively engages in training all employees on health and safety issues.

The Company monitors the internal health and safety performance, including work-related accidents, incidents, and significant ill-health occurrences such as epidemic threats and investigates those that do occur and helps reduce their number and severity.

The Company works closely with appropriate external agencies and within its industry to ensure the continued adoption of appropriate best-practice in health and safety management.

c. Whether you have processes for workers to report the work-related hazards and to remove themselves from such risks. (Y/N)

Considering the nature of the operations this is not directly applicable.

d. Do the employees/ worker of the entity have access to non-occupational medical and healthcare services? (Yes/ No)

Yes, the company has a policy of health and accident insurance for the employees. Also, the Company has tie-ups with hospitals and online consultations for the physical and mental wellbeing of employees.

#### 11. Details of safety related incidents, in the following format:

Safety Incident/Number	FY 2023-24	FY 2022-23
Lost Time Injury Frequency Rate (LTIFR) (per one million-person hours worked)	-	0.78
Total recordable work-related injuries	-	24
No. of fatalities	-	
High consequence work-related injury or ill-health (excluding fatalities)	-	-

12. Describe the measures taken by the entity to ensure a safe and healthy workplace.

The Company has an Equal Employment Opportunity policy and a POSH policy in place. The Company is committed to maintain a work environment that is free from any harassment and has a work culture which is conducive for diversity. This Equal Opportunities Policy is subject to The Right of

Persons with Disabilities Act, 2016, The Transgender Persons (Protection of Rights) Act, 2019 and the HIV & AIDS (Prevention and Control) Act,2017 and any rules, guidelines or government policies incidental thereto as amended from time to time, along with other applicable laws & regulations whose intent is primarily anti- discrimination. The objective of this policy is to provide equal opportunities in terms of employment, and protection from various forms of

discrimination throughout the employee lifecycle which includes recruitment to superannuation. The Company is committed to eliminate all kinds of discrimination on the grounds of HIV or AIDS, age. colour, disability, marital status, nationality, race, religion, gender or sexual orientation. The Company strives that all decisions on employment, career progression, training or any other benefits are solely based on qualification and merit.

Similarly, the Company's POSH policy is In line with the Sexual Harassment of Women at Workplace (Prevention, Prohibition and Redressal) Act, 2013 ("Act") and the rules framed thereunder ("Rules"). The Company has formulated this anti-sexual harassment policy ("Policy") to prohibit, prevent or deter the commission of acts of Sexual Harassment against women Personnel at Workplace and to provide the procedure for the redressal of pertaining to Sexual Harassment of women Personnel at the Workplace.

The company also provides an Employee Assistance Program (EAP) to ensure there is a program in place for addressing mental wellness needs and holistic wellbeing of employees. For this, we have partnered with an external agency named 1to1 help to support our employees with professional counselling. It is a confidential service where employees reach out to the agency directly & avail counselling services though frequent sessions. The association also offers a range of reliable self-help resources like Online Library alongwith e-workshops on important issues like Mental Wellness, Stress Management etc.

#### 13. Number of Complaints on the following made by employees and workers:

	FY 2023-24	FY 2022-23				
	Filed during the year	Pending resolution at the end of year	Remarks	Filed during the year	Pending resolution at the end of year	Remarks
Working Conditions	Nil	Nil	NA	Nil	Nil	NA
Health & Safety	Nil	Nil	NA	Nil	Nil	NA
Sexual Harassment	17	Nil	NA	18	2	2 complaints pending on closure of the FY 2022-23 are closed.
Discrimination at workplace	Nil	Nil	NA	Nil	Nil	NA
Child Labour	Nil	Nil	NA	Nil	Nil	NA
Forced Labour / Involuntary Labour	Nil	Nil	NA	Nil	Nil	NA
Wages	Nil	Nil	NA	Nil	Nil	NA
Any other type of complaint	Nil	Nil	NA	Nil	Nil	NA

#### 14. Assessments for the year:

	% of your plants and offices that were assessed (by entity or statutory authorities or third parties)
Health and safety practices	98%
Working Conditions	95%

The assessments have been carried on internally by the entity as part of the business operations.

## STATUTORY REPORTS

All above mentioned offerings are borne by the organisation and do not incur any cost to our people. Under these policies, the following appointments are made to ensure any grievances arising out of EEO / SH are dealt with in a fair manner:

- Appointment of a Liaison officer to oversee recruitment of disabled as per The Right of Persons with Disabilities Act, 2016.
- Appointment of an officer for grievance redressal and complaint resolution in case of Transgender& people infected with and affected by HIV and AIDS respectively.
- Appointment of an Internal Committee for grievance redressal and complaint resolution in case of sexual harassment of women at the workplace
- The company also provides an Employee Assistance Program (EAP) to ensure there is a program in place for addressing mental health needs and holistic wellbeing of employees.

In addition to the above, from a cultural and psychological safety standpoint, the following policies have been adopted to safeguard our employees:

- Work from home Policy
- Loan Policy
- Employee Welfare Guideline
- Workplace Privacy For Employees
- Reward & Recognition Policy

15. Provide details of any corrective action taken or underway to address safety-related incidents (if any) and on significant risks / concerns arising from assessments of health & safety practices and working conditions.

The Administration and Facilities Management Team is responsible for conducting investigation of reported incidents, assisting in the development and implementation of the best practices to minimize risks, and eliminate / reduce occurrence of safety incidents.

#### Leadership Indicators

1. Does the entity extend any life insurance or any compensatory package in the event of death of (A) Employees (Y/N) (B) Workers (Y/N).

No, Though we don't offer the life insurance but to take care of immediate needs & requirement of the deceased family, the company provides ex-gratia as a welfare. Furthermore, all employees are covered by EPFO and receive EDLI benefits if a mishap occurs.

2. Provide the measures undertaken by the entity to ensure that statutory dues have been deducted and deposited by the value chain partners.

We start empanelment of vendor under CLRA through Agreement, in which statutory measures are captured & vetted by Legal Team. Post agreement, attendance of deployed staff has been verified by PB official, and confirmation given to vendor to raise the invoice. Vendors is submitting invoices along with essentials documents & statutory challans of previous months as well as declaration of remittance/payments of statutory dues. After validation, invoices are being submitting to the finance team for payments post approval of BU head as per terms & conditions of the agreements.

3. Provide the number of employees / workers having suffered high consequence work- related injury / ill-health / fatalities (as reported in Q11 of Essential Indicators above), who have been are rehabilitated and placed in suitable employment or whose family members have been placed in suitable employment:

	Total no. of affecte	d employees/ workers	No. of employees / workers that are rehabilitated and placed in suitable employment or whose family members have been placed in suitable employment		
	FY 2023-24	FY 2022-23	FY 2023-24	FY 2022-23	
Employees	Nil	Nil	Nil	Nil	
Workers	Nil	Nil	Nil	Nil	

4. Does the entity provide transition assistance 6. Provide details of any corrective actions taken or programs to facilitate continued employability and the management of career endings resulting from retirement or termination of employment? (Yes/ No)

As a company we have not reached to the stage where the employees have reached to the retirement age. As a company we don't run out placement services but to ensure the well-being of the employees we do conduct multiple training/counselling session related to Health & Mental being etc.

5. Details on assessment of value chain partners:

	%age of value chain partners (by value of business done with such partners) that were assessed
Health and safety practices	-
Working condition	-



underway to address significant risks / concerns arising from assessments of health and safety practices and working conditions of value chain partners.

Not Applicable

#### PRINCIPLE 4 - Businesses should respect the interests of and be responsive to all its stakeholders

As a responsible organization, our primary goal is to ensure well-being for all stakeholders over the long term. To address investor concerns, we've established a Stakeholders Relationship Committee (SRC). Our technological infrastructure and data analytics capabilities are pivotal in resolving critical issues for all stakeholders, including customers, insurer partners, and lending partners. By providing valuable data insights to our insurer and lending partners, we aim to improve their service delivery while continuously investing in our platforms to enhance customer experience with convenience, speed, and choice.



Additionally, we've formed a Risk Management Committee to oversee and minimize risks, safeguarding the interests of stakeholders to support our business objectives and foster sustainable growth. Our robust risk management framework is designed to effectively mitigate various business and operational risks.

#### **Essential Indicators**

- 1. Describe the processes for identifying key stakeholder groups of the entity.
- group

Stakeholder Group	Whether identified as Vulnerable & Marginalized Group (Yes/No)	Channels of communication (Email, SMS, Newspaper, Pamphlets, Advertisement, Community Meetings, Notice Board, Website), Other	Frequency of engagement (Annually/ Half yearly/ Quarterly / others – please specify)	Purpose and scope of engagement including key topics and concerns raised during such engagement
Customers	Ν	Customer Feedback/Customer Satisfaction Index (CSAT) Website, Social Media Platforms	Ongoing	Customer Satisfaction
Employees	Ν	Notice Boards, Website, Employee Survey feedback, Annual Performance Review, Meetings, Trainings	Ongoing	Working condition, Employee performance and Career Progression, Employee Satisfaction
Shareholders	N	AGM, Investor meets, Filing to Stock Exchanges, Investor Grievance redressal mechanism, Newspaper publications, website of the company	Ongoing	Business Strategies and Performance
Regulatory Authorities	Ν	Regulatory Filings	Ongoing	Legal Compliances
Media	Ν	Press Releases, Social Media Platforms, Media interactions	Ongoing	Information dissemination, communicating company's perspective
Community	Ν	Corporate Social responsibility initiatives	Ongoing	Social welfare

#### Leadership Indicator

1. Provide the processes for consultation between stakeholders and the Board on economic, Yes, the company has always maintained a regular and proactive engagement with the Company's important stakeholders, allowing it environmental, and social topics or if consultation is delegated, how is feedback from such consultations provided to the Board. to work efficiently on its ESG strategies and be transparent about the results. In response to current We believe in a consultative approach that requirements and interactions with stakeholders, involves all stakeholders to ensure value creation. the Company performs periodic evaluations to We regularly report stakeholder concerns, both update and revise policies.

explicit and perceived, to the executive committee for consideration. We also share the Company's policies and actions as input for the stakeholders. These concerns are viewed as both risks and opportunities for the Company, and we identify strategies to mitigate the risks and capitalize on the opportunities.

2. Whether stakeholder consultation is used to support the identification and management of environmental, and social topics (Yes / No). If so, provide details of instances as to how the inputs

## STATUTORY REPORTS

Stakeholders are individuals or groups that have interests that are affected or could be affected by an organization's activities. The internal and external groups of key stakeholders have been identified on the basis of their immediate impact on the operations and working of the company and where the business can have the greatest impact. PB Fintech Limited recognizes existing and potential customers, employees, shareholders, investors, regulatory authorities, media, and community as its stakeholders.

#### 2. List stakeholder groups identified as key for your entity and the frequency of engagement with each stakeholder

received from stakeholders on these topics were incorporated into policies and activities of the entity.

- 3. Provide details of instances of engagement with, and actions taken to, address the concerns of vulnerable/ marginalized stakeholder groups.
- The Company actively engages and responds to the underprivileged, vulnerable, and marginalized segments of society. The Company, as part of its voluntary community initiatives, takes care of the needs of the poor and disadvantaged, either directly or through NGOs operating in the neighbourhood of activities.

#### PRINCIPLE 5 - Businesses should respect and vulnerable or marginalized. We consistently promote promote human rights

#### **Essential Indicators**

We are dedicated to safeguarding the human rights of all individuals affected by our business operations, particularly our employees and those who may be

adherence to our Human Rights Policy among our business partners and third-party associates. Additionally, we have implemented a Policy on Preventing Sexual Harassment in the Workplace and an Equal Employment Opportunity Policy, supported by accessible grievance redressal mechanisms to address any human rights-related concerns effectively.

1. Employees who have been provided training on human rights issues and policy(ies) of the entity, in the following format:

		FY 2023-24		FY 2022-23			
Category	Total (A)	No. of employees / workers covered (B)	% (B / A)	Total (C)	No. of / employees' workers covered (D)	% (D / C)	
Permanent	18441	18441	100%	14318	14318	100%	
Other than permanent	1658	1658	100%	1149	1149	100%	
Total Employees	20099	20099	100%	15467	15467	100%	

2. Details of minimum wages paid to employees, in the following format:

		FY 2023-24			FY 2022-23					
Category	Total	Equal to More than Minimum Wage Minimum Wage			Total (D)	-	al to ım Wage		e than ım Wage	
	(A)	No. (B)	% (B / A	A) No (C)			No. (E)	% (E / D)	No. (F)	% (F / D)
Permanent										
Male	14,140	20	0.14%	14120	99.86%	10,921	64	1%	10857	99%
Female	4,301	1	0.02%	4300	99.98%	3,397	28	1%	3369	99%
Other than Permanent										
Male	952	121	13%	831	87%	668	261	39%	407	61%
Female	706	13	2%	693	98%	481	36	7%	445	93%



Policybazaar extends LEAP programme to its Service Advisors

3. Details of remuneration/salary/wages, in the following format: a. Median remuneration / wages

		Male	Female			
	Median remuneration/ Number salary/ wages of respective category		Number	Median remuneration/ salary/ wages of respective category		
Board of Directors (BoD) *	6	34,50,000	3	31,00,000		
Key Managerial Personnel**	2	1,14,74,250	-	-		
Employees other than BoD and KMP	14140	3,60,000	4301	3,13,728		
Workers	-	-	-	-		
*Median Remuneration of directors does not include value of ESOPs.						

\*\*KMPs other than board of directors

b. Gross wages paid to females as % of total wages paid by the entity in the following format:

#### Gross wages paid to female as %age of total wages

caused or contributed to by the business? (Yes/No)

Yes, the HR Head is the focal point responsible for addressing human rights impacts or issues caused or contributed to by the business.

5. Describe the internal mechanisms in place to redress grievances related to human rights issues.

The details of grievance redressal mechanism related to human rights issues are provided in Principle 3, point No. 6.

6. Number of Complaints on the following made by employees and workers:

		FY 2023-24		FY 2022-23			
	Filed during the year	Pending resolution at the end of year	Remarks	Filed during the year	Pending resolution at the end of year	Remarks	
Sexual Harassment	17	Nil	NA	18	2	2 complaints pending on closure of the FY 2022-23 are closed.	
Discrimination at workplace	Nil	Nil	NA	Nil	Nil	NA	
Child Labour	Nil	Nil	NA	Nil	Nil	NA	
Forced Labour/ Involuntary Labour	Nil	Nil	NA	Nil	Nil	NA	
Wages	Nil	Nil	NA	Nil	Nil	NA	
Other human rights related issues	Nil	Nil	NA	Nil	Nil	NA	

Act, 2013, in the following format:

Total Complaints reported under Sexual Harassment of (Prevention, Prohibition and Redressal) Act, 2013 (POSI

Complaints on POSH as a % of female employees / wor

Complaints on POSH upheld

	FY 2023-24	FY 2022-23		
5	19.73%	19.62		

4. Do you have a focal point (Individual/ Committee) responsible for addressing human rights impacts or issues

#### 7. Complaints filed under the Sexual Harassment of Women at Workplace (Prevention, Prohibition and Redressal)

	FY 2023-24	FY 2022-23
on of Women at Workplace H)	17	18
rkers	0.34	0.46
	6	7

8. Mechanisms to prevent adverse consequences to the complainant in discrimination and harassment cases.

PB Fintech Limited is committed to providing a safe and positive work environment. Employees also have access to several forums where they can highlight matters or concerns faced at the workplace. This is achieved through a well-established and robust grievance resolution mechanism, which are based on the principles of natural justice, confidentiality, sensitivity, non-retaliation, and fairness while addressing concerns. Also, the Whistle Blower Policy provides for the complete protection to the whistleblowers against any unfair practice like

retaliation, threat, or intimidation of termination/ suspension of service, disciplinary action, transfer, demotion, refusal of promotion, or the like including any direct or indirect use of authority to obstruct the whistleblower's right to continue to perform his/her duties/functions including making further complaint.

https://www.pbfintech.in/pdf/whistle-blowerpolicy-pbfintech.pdf

Do human rights requirements form part of your 9 business agreements and contracts? (Yes/No)

No, however the Legal function is studying this and working towards including human rights requirements in business agreements and contracts.

Is the premise/office of the entity accessible to

differently abled visitors, as per the requirements of

We do not have a ramp facility in Building No. 109,

116 and 135P as it's not feasible due to high stairs

entrance. In case any requirement is observed,

to cater the same our security and housekeeping

staff are available to assist our differently abled

employees. Rest all our buildings have ramp

facilities either fixed or movable. Other locations are

also covered with this facility.

the Rights of Persons with Disabilities Act, 2016?

#### 10. Assessments for the year:

	% of your plants and offices that were assessed (by entity or statutory authorities or third parties)
Child labour	100%
Forced/involuntary labour	100%
Sexual harassment	100%
Discrimination at workplace	100%
Wages	100%
Others – please specify	

All the assessments have been done by the entity during the course of business operations and according to applicable regulations and policies of the organization.

Not Applicable

11. Provide details of any corrective actions taken or underway to address significant risks / concerns 3 arising from the assessments at Question 9 above. Not Applicable

#### Leadership Indicator

- 1. Details of a business process being modified / introduced as a result of addressing human rights grievances/complaints. Not Applicable
- 2. Details of the scope and coverage of any Human rights due-diligence conducted.

#### 4. Details on assessment of value chain partners:

	% of value chain partners (by value of business done with such partners) that were assessed
Sexual harassment	-
Discrimination at workplace	· ·
Child labour	
Forced/involuntary labour	
Wages	
Others – please specify	

5. Provide details of any corrective actions taken or underway to address significant risks / concerns arising from the assessments at Question 4 above. Not Applicable

#### PRINCIPLE 6 - Businesses should respect and make efforts to protect and restore the environment

As a responsible corporate entity, our company is committed to minimising its environmental footprint. We adhere to all relevant environmental regulations governing our premises and operations, and we encourage stakeholders to do the same. Despite being a technology-focused firm with minimal environmental impact, we actively seek

ways to optimize resource usage in our operations. This includes integrating environmentally friendly equipment such as energy-efficient technologies. Additionally, we have implemented procedures for the responsible disposal of electronic waste (E-waste). Our company aims to embrace sustainable products and practices, working diligently to minimize the carbon footprint associated with our operations and facilities.

#### **Essential Indicators**

1. Details of total energy consumption (in Joules or multiples) and energy intensity, in the following format:

#### Parameter

From renewable resources Total electricity consumption (A) Total fuel consumption (B)

Energy consumption through other sources (C)

Total energy consumed from renewable resources (A+

From non - renewable resources

Total electricity consumption (D)

Total fuel consumption (E)

Energy consumption through other sources (F)

Total energy consumed from non-renewable sources (

Total energy consumed (A+B+C+D+E+F)

Energy intensity per rupee of turnover (Total energy consumption/ Revenue from operation)

Energy intensity per rupee of turnover adjusted for Pur Power Parity (PPP) (Total energy consumed / Revenue operations adjusted for PPP)

Energy intensity in terms of physical output

Energy intensity (optional) - the relevant metric may h by the entity

Note: Indicate if any independent assessment / evaluation/assurance has been carried out by an external agency? (Y/N) If yes, name of the external agency. N, No independent assessment / evaluation/assurance has been carried out by an external agency.

if any.

The operations of the company are not covered under the Performance, Achieve and Trade (PAT) Scheme of the Government of India

3. Provide details of the following disclosures related to water, in the following format:

## Parameter Water withdrawal by source (in kilolitres) (i) Surface water (ii) Groundwater (iii) Third party water\* (iv) Seawater / desalinated water (v) Others Total volume of water withdrawal (in kilolitres) (i + ii + Total volume of water consumption (in kilolitres) Water intensity per rupee of turnover (Total water con-Revenue from operations)

Water intensity per rupee of turnover adjusted for Purc Power Parity (PPP)(Total water consumption / Revenue from operations adjusted for PPP)

## STATUTORY REPORTS

	FY 2023-24	FY 2022-23
	173 GJ	212 GJ
	-	-
	-	-
·B+C)	173 GJ	212 GJ
	28634 GJ	26410 GJ
	3458 GJ	3999 GJ
	-	-
(D+E+F)	32092 GJ	30409 GJ
	32265 GJ	30621 GJ
	9.39 GJ/Crores of Turnover	11.97 GJ/Crores of Turnover
rchasing from	2.58 GJ/Crores of Turnover	3.34 GJ/Crores of Turnover
	-	-
be selected	-	-

2. Does the entity have any sites / facilities identified as designated consumers (DCs) under the Performance, Achieve and Trade (PAT) Scheme of the Government of India? (Y/N) If yes, disclose whether targets set under the PAT scheme have been achieved. In case targets have not been achieved, provide the remedial action taken,

	FY 2023-24	FY 2022-23
	-	-
	-	-
	15000	12000
	-	-
	-	-
+ iii + iv + v)	15000	12000
	15000	12000
nsumption /	4.36 KL/Crores of Turnover	4.69 KL/Crores of Turnover
chasing 1e	1.2 KL/Crores of Turnover	1.3 KL/Crores of Turnover

Parameter	FY 2023-24	FY 2022-23
Water intensity in terms of physicalOutput	-	-
Water intensity (optional) – the relevant metric may be selected by the entity	-	-

#### \*Municipal Water

Note: Indicate if any independent assessment/ evaluation/assurance has been carried out by an external agency? (Y/N) If yes, name of the external agency.

N, No independent assessment / evaluation/assurance has been carried out by an external agency

#### 4. Provide the following details related to water discharged:

Water is discharged into municipal drainage system and is not being tracked.

Note: Indicate if any independent assessment/ evaluation/assurance has been carried out by an external agency? (Y/N) If yes, name of the external agency.

No independent assessment/ evaluation/assurance has been carried out by any external agency.

5. Has the entity implemented a mechanism for Zero Liquid Discharge? If yes, provide details of its coverage and implementation.

Not Applicable

6. Please provide details of air emissions (other than GHG emissions) by the entity, in the following format:

Parameter	Please specify unit	FY 2023-24	FY 2022-23*
NOx	Gm/Kwh	0.55	-
SOx	-	-	-
Particulate matter (PM)	Gm/Kwh	0.08	-
Persistent organic pollutants (POP)	-	-	-
Volatile organic compound (VOC)	-	-	-
Hazardous air pollutants (HAP)	-	-	-
Others- please specify	-	-	-

\*Tracking for this data has started from FY23-24

Note: Indicate if any independent assessment / evaluation / assurance has been carried out by an external agency? (Y/N) if yes, name of the external agency.

No independent assessment/ evaluation/assurance has been carried out by any external agency

#### 7. Provide details of greenhouse gas emissions (Scope 1 and Scope 2 emissions) & its intensity, in the following format:

Parameter	Unit	FY 2023-24	FY 2022-23
Total Scope 1 emissions (Break-up of the GHG into CO2, CH4, N2O, HFCs, PFCs, SF6, NF3, if available)	Metric tonnes of CO2 Equivalent*	1477	296
Total Scope 2 emissions (Break-up of the GHG into CO2, CH4, N2O, HFCs, PFCs, SF6, NF3, if available)	Metric tonnes of CO2 equivalent	5695	5942
Total Scope 1 and Scope 2 emissions intensity per rupee of turnover (Total Scope 1 and Scope 2 GHG emissions / Revenue from operations)	Metric tonnes of CO2 Equivalent / Crores of Turnover	2.09 TCO <sub>2</sub> e / Crores of Turnover	2.44 TCO <sub>2</sub> e / Crores of Turnover
Total Scope 1 and Scope 2 emission intensity per rupee of turnover adjusted for Purchasing Power Parity (PPP) (Total Scope 1 and Scope 2 GHG emissions / Revenue from operations adjusted for PPP)	Metric tonnes of CO2 Equivalent / Crores of Turnover	0.57 TCO2e / Crores of Turnover	0.64 TCO2e / Crores of Turnover
Total Scope 1 and Scope 2 emission intensity in terms of physical output	-	-	-
Total Scope 1 and Scope 2 emission intensity (optional) – the relevant metric may be selected by the entity	-	-	-

\*The increase in Scopel GHG emissions are on account of inclusion of Refrigerate gases data in FY23-24

Note: Indicate if any independent assessment/ evaluation/assurance has been carried out by an external agency? (Y/N) If yes, name of the external agency.

No independent assessment/ evaluation/assurance has been carried out by any external agency

8. Does the entity have any project related to reducing Green House Gas emission? If Yes, then provide details.

To affirm its commitment to Company's ESG Vision and to proactively reduce its carbon footprint, some of the significant measures undertaken by the Company on a continuous basis including during the year, are listed below:

- a. Rationalisation of usage of electricity and electrical equipment - air-conditioning system, office illumination beverage dispensers, desktops
- 9. Provide details related to waste management by the entity, in the following format:

Parameter Total Waste generated (in metric tonnes)	FY2023-24	FY2022-23
Plastic waste (A)	0.7	_
	5.07	-
E-waste (B) Bio-medical waste (C)	5.07	-
	-	-
Construction and demolition waste (D)	-	-
Battery waste (E)	11.10	-
Radioactive waste (F)	-	-
Other Hazardous waste. Please specify, if any. (G)- Used Oil	-	-
Other Non-hazardous waste generated (H). Please specify, if any Paper	1.50	-
Total (A+B+C+D+E+F+G+H)	18.37	-
Waste intensity per rupee (Crores) of turnover (Total waste generated / Revenue from operations)	0.0053	-
Waste intensity per rupee (Crores) of turnover adjusted for Purchasing Power Parity (PPP) (Total waste generated / Revenue from operations adjusted for PPP)	0.0014	-
Waste intensity in terms of physical output	-	-
Waste intensity (optional) – the relevant metric may be selected by the entity	-	-
For each category of waste generated, total waste recovered through recycling, re-using or operations (in metric tonnes)	other recover	У
Category of waste		
(i) Recycled	18.37	-
(ii) Re-used	-	-
(iii) Other recovery operations	-	-
Total	18.37	-
For each category of waste generated, total waste disposed by nature of disposal method (in metric tonnes)		
Category of waste		
(i) Incineration	-	-
(ii) Landfilling	-	-
(iii) Other disposal operations	-	-
Total	-	-
*Tracking for this data has started from FY23-24.		
Note: Indicate if any independent assessment/ evaluation/assurance has been car agency? (Y/N) If yes, name of the external agency.	ried out by	an exter
N, No independent assessment / evaluation/assurance has been carried out by an exte	ernal agency	7.
Briefly describe the waste management practices adopted in your establishments adopted by your company to reduce usage of hazardous and toxic chemicals in your and the practices adopted to manage such wastes.	s. Describe products ar	the strat id proces

Green practices are engrained in the Company's culture, with employees willingly recycling and reusing paper in workstations to reduce waste. All the waste are sent for recycling through authorizes collectors. We are reusing all physical assets including information systems hardware and at the end of life the E-waste is given to authorized recyclers / collectors. Batteries and used oil generated are disposed of through authorized vendors.

## STATUTORY REPORTS

- b. Installation of LED lights across all floors which almost emit no heat & UV emissions;
  - c. Regular monitoring of temperature inside the buildings and controlling the air conditioning system.
  - d. Usage of energy efficient illumination fixtures.
  - e. VRV/VRF air-conditioned systems are installed that are second generation energy efficient products
- f. All electrical appliances that we are sourcing for the office are 5\* (star) rated for higher energy efficiency.

ecologically sensitive areas (such as national parks, wildlife sanctuaries, biosphere reserves, wetlands, biodiversity hotspots, forests, coastal regulation zones etc.) where environmental approvals / clearances are required, please specify details in the following format:

No facilities are in/around ecologically sensitive areas.

12. Details of environmental impact assessments of projects undertaken by the entity based on 4. If the entity has undertaken any specific initiatives applicable laws, in the current financial year:

The operations of the company are not covered by the 2006 notification on Environmental Impact Assessment

13. Is the entity compliant with the applicable environmental law/ regulations/ guidelines in India; such as the Water (Prevention and Control of Pollution) Act, Air (Prevention and Control of Pollution) Act, Environment protection act and rules thereunder (Y/N). If not, provide details of all such non-compliances, in the following format:

Yes, PB Fintech Limited is compliant with all the applicable environmental laws and regulations based on its nature of business.

#### Leadership Indicator

1. Water withdrawal, consumption and discharge in areas of water stress (in kilolitres):

For each facility / plant located in areas of water stress, provide the following information:

(i) Name of the area

(ii) Nature of operations

Water withdrawal, consumption and discharge in the following format:

This is not being tracked currently

11. If the entity has operations/offices in/around 2. Please provide details of total Scope 3 emissions & its intensity, in the following format:

Scope 3 GHG emissions are not tracked currently.

- 3. With respect to the ecologically sensitive areas reported at Question 11 of Essential indicators above, provide details of significant direct & indirect impact of the entity on biodiversity in such areas along-with prevention and remediation activities. Not Applicable
- or used innovative technology or solutions to improve resource efficiency, or reduce impact due to emissions / effluent discharge / waste generated, please provide details of the same as well as outcome of such initiatives, as per the following format: Not Applicable
- 5. Does the entity have a business continuity and disaster management plan? Give details in 100 words/ web link.

We have a comprehensive business continuity and disaster management plan in place. This plan covers services like rescue, firefighting, and first aid and it prioritizes safeguarding corporate data, operational integrity, infrastructure security, and personnel safety. The strategy also aims to contain incidents, minimize casualties, and facilitate rapid relief and recovery operations.

- 6. Disclose any significant adverse impact to the environment, arising from the value chain of the entity. What mitigation or adaptation measures have been taken by the entity in this regard. Not Applicable
- 7. Percentage of value chain partners (by value of business done with such partners) that were assessed for environmental impacts. Nil

PRINCIPLE 7 - Businesses, when engaging in influencing public and regulatory policy, should do so in a manner that is responsible and transparent.

#### Essential Indicators

1. a. Number of affiliations with trade and industry chambers/ associations. 7 (Seven)

b. List the top 10 trade and industry chambers/associations (determined based on the total members of such body) the entity is a member of/affiliated to.

S. No.	Name of the trade and industry chambers/ associations	Reach of trade and industry chambers/ associations (State/National)
1	The Associated Chambers of Commerce and Industry of India (ASSOCHAM)	National
2	The National Association of Software and Service Companies (NASSCOM)	National
3	Internet and Mobile Association of India (IAMAI)	National
4	Digital Lenders Association of India (DLAI)	National
5	Federation of Indian Chambers of Commerce & Industry (FICCI)	National
6	Confederation of Indian Industry (CII)	National
7	The Merchant Payments Alliance of India (MPAI)	National

entity, based on adverse orders from regulatory authorities Not Applicable

#### Leadership Indicator

1. Details of public policy positions advocated by the entity:

S. No	Public Policy advocated	resorted for	Whether information available in public domain? (Yes / No)	Frequency of Review by Board (Annually / Half Yearly Quarterly /Other please specify	Web link, if available
-------	----------------------------	--------------	--	--	---------------------------

The Company does not engage in advocacy for or against any policies. However, our active participation in trade and industry associations enables us to stay informed about industry developments, contribute to policy discussions within the business community.

# growth and equitable development

Our Corporate Social Responsibility (CSR) Policy and Equal Opportunity policy underscore our dedication to fostering inclusive growth and fair development.

#### **Essential Indicators**

1. Details of Social Impact Assessments (SIA) of projects undertaken by the entity based on applicable laws, in the current financial year.

No requirement of Social Impact Assessments (SIA) of projects was applicable to the company during the FY 2022-23 or FY 2023-24.

\*Tracking for this data has started from FY23-24. 2. Provide information on project(s) for which ongoing Place to be categorized as per RBI Classification Rehabilitation and Resettlement (R&R) is being System - rural / semi-urban / urban / metropolitan) undertaken by your entity, in the following format:

There was no project involving R&R during the FY 2022-23 or FY 2023-24.

1. Provide details of actions taken to mitigate any negative social impacts identified in the Social 3. Describe the mechanisms to receive and redress Impact Assessments (Reference: Question 1 of grievances of the community. Essential Indicators above

There are several mechanisms in place to receive grievances from the community such as access to e-mail ID of Legal and Compliance officer, Website, Customer help-line/Toll-free number, Policybazaar and Paisabazaar App. and every outlet. The grievances from community are addressed by Legal and Compliance officer along-with Stakeholders' **Relationship Committee of the Board** 

4. Percentage of input material (inputs to total inputs by value sourced from suppliers).

Although we do not procure goods for further processing due to the nature of our business, we give preference for procurement of goods and services which are required to run its business, to the local small and medium enterprises which are listed with the Company. We also prefer local employees/ staffs for different manpower services, up to the extent possible.

Y 2023-24	FY 2022-23
41%	40%
100%	100%
	41%

## STATUTORY REPORTS

# 2. Provide details of corrective action taken or underway on any issues related to anticompetitive conduct by the

PRINCIPLE 8 - Businesses should promote inclusive 5. Job creation in smaller towns - Disclose wages paid to persons employed (including employees or workers employed on a permanent or nonpermanent / on contract basis) in the following locations, as % of total wage cost

Location	FY 2023-24	FY 2022- 23*
Rural	-	-
Semi – Urban	1%	-
Urban	3%	-
Metropolitan	96%	-

#### Leadership Indicator

- Details of negative social Corrective actions taken impact identified
- Not Applicable
- Provide the following information on CSR projects 2. undertaken by your entity in designated aspirational districts as identified by government bodies:

S. No.	State	Aspirational District	Amount spent (In INR)

- Not Apllicable
- 3. (a) Do you have a preferential procurement policy where you give preference to purchase from suppliers comprising marginalized /vulnerable groups? (Yes/No) No, we does not have a preferential procurement policy.
  - (b) From which marginalized /vulnerable groups do you procure? Not Applicable

- does it constitute? Not Applicable
- 4. Details of the benefits derived and shared from the intellectual properties owned or acquired by your entity (in the current financial year), based on traditional knowledge

Not Applicable

- 5. Details of corrective actions taken or underway, based on any adverse order in intellectual property related disputes wherein usage of traditional knowledge is involved. Not Applicable
- 6. Details of beneficiaries of CSR Projects:
- Not Applicable as the average profit of the last three Financial year was not positive, the company is not required to do any CSR spend.

#### PRINCIPLE 9 - Businesses should engage with and e) provide value to their consumers in a responsible manner

We are dedicated to prioritizing consumer needs by streamlining and digitalizing previously complex offline processes. Our efforts include simplifying renewals and providing real-time updates on services and claims requests for an enhanced consumer experience. Utilizing advanced technology such as chatbots and video calls, we effectively engage with consumers while also utilizing these tools for verification and fraud prevention purposes. For instance, we employ chatbots on WhatsApp to disseminate policy updates • Toll Free No. and schedule appointments with our advisors.

Streamlined processes such as KYC, fraud detection, and motor claims have been made more efficient through quick video and document uploads. We are also working towards introducing voice-assisted renewals to our range of renewal offerings. Our focus on technology solutions emphasizes automation and self-service options for consumers, supported by sales and service assistance through telecalls and chats via our website and app. Additionally, we have expanded our support network with accessible offline stores, where consumers can visit and schedule in-person appointments for guidance from our advisors.

#### Essential Indicators

1. Describe the mechanisms in place to receive and respond to consumer complaints and feedback.

At Policy Bazaar, a customer can primarily get in touch with the following modes:

- 1. Complaint through My A/c.
- 2. Complaint through social media
- 3. Emails where IRDA is copied
- 4. Emails where CXO's are copied
- 5. Toll Free Number
- 6. Customer raise a complaint through care@ policybazaar.com
- 7. Customer can raise a complaint through chat on PB website

(c) What percentage of total procurement (by value) The organization has put in place a structured internal escalation mechanism to ensure systematic handling of all complaints along with addressing the complaints within a defined turnaround time and those surpassing the TAT are systematically escalated to the higher authority. Policy Bazaar has a system and a procedure for receiving, registering and disposing of grievances. The company ensures that the following minimum timeframes are adopted:

- a) Endeavour is made to send a written first-time response to a complainant within 2 hours of the receipt of the grievance.
- b) The first-time response contains the name of the officer who will deal with the grievance
- c) It contains the details of the insured grievance and the follow-up TAT procedure and the time to be taken for the resolution of the complaint
- d) Where the complaint will get resolved within stipulated days, the resolution is communicated along with the acknowledgement.
- Here the grievance is not resolved within the stipulated working days, it is mandatory to share the interim time with the customer on the follow-up done.
- f) If the customer does not respond to calls and emails 3 times the complaint is closed, and an interim closure email is also sent. The complaint is again opened when the customer responds.

Regarding Paisabazaar, any customer having a grievance with respect to the product and services offered by the company may reach out to the Company through any of the following channels:

- Email at: care@paisabazaar.com
- Write a letter at the address: Paisabazaar Marketing and Consulting Private Limited, Plot number 135P, Sector 44, Gurgaon-122001, Harvana.

The customers are requested to necessarily provide the following details which includes:

- Details of Products for which Grievance is made
- Date of Application submitted
- **Details of Grievance**
- Valid Contact Information including Phone No. & . E-mail ID registered with the Company at the time of registration for availing the services of Paisabazaar.

Once the customer Grievance is received, we will endeavour to send an acknowledgement / a response within 48 working hours of receiving the Grievance. After examining the matter, we will send our final response or explain why we need more time to respond and shall endeavour to do so within 30 days of receipt of Grievance.

The Nodal Grievance Redressal Officer details are as follows:

- E-mail- servicehead@paisabazaar.com
- Call at 0124-6473726

about:

Environmental and social parameters relevant to the product This is not applicable as the company is not providing Safe and responsible usage and physical products/services. Recycling and/or safe disposal

3. Number of consumer complaints in respect of the following:

The Company is committed to providing solutions that exceed customer expectations and enhance the level of business profitability. We consistently strive forth to ensure higher customer satisfaction.

	FY 2023-24			FY 2022-23			
	Number of complaints filed during the year	Number of complaints pending resolution at close of the year	Remarks	Number of complaints filed during the year	Number of complaints pending resolution at close of the year	Remarks	
Data Privacy	-	-	-	-	-	-	
Advertising	-	-	-	-	-	-	
Cyber Security	-	-	-	-	-	-	
Delivery of essential services	-	-	-	-	-	-	
Restrictive Trade Practices	-	-	-	-	-	-	
Unfair Trade Practices	-	-	-	-	-	-	
Others	11134	130	Out of 130 complaints, only 25 complaints are currently open and under process.	7918	12	12 complaints pending on closure of the FY 2022-23 are closed.	

- 4. Details of instances of product recalls on account of safety issues: Not Applicable
- 5. Does the entity have a framework/ policy on cyber security and risks related to data privacy? (Yes/No) If available, provide a web-link of the policy.

Yes. Information and Cybersecurity Policy of Policybazaar Insurance Brokers Private Limited. Security solutions like DLP, SOC, WAF (anti-throttling, geo-location protection, application security, bot protection, client reputation), anti-malware, XDR, email security suite are implemented to prevent security/privacy breaches. Periodic information security awareness trainings are conducted to ensure employees are aware of information security responsibilities. Additionally, Policybazaar and Paisabazaar are ISO 27001 and PCI DSS certified.

https://www.policybazaar.com/legal-and-adminpolicies/

https://www.paisabazaar.com/privacy-policy

6. Provide details of any corrective actions taken or underway on issues relating to advertising, and delivery of essential services; cyber security

#### 2. Turnover of products and/services as a percentage of turnover from all products/service that carry information

#### As a percentage to total turnover

and data privacy of customers; re-occurrence of instances of product recalls; penalty / action taken by regulatory authorities on safety of products / services.

PB Fintech Limited has a comprehensive cybersecurity framework which includes policies, processes, procedures and standards aimed at achieving and sustaining the enterprise-level information security objectives. The company has implemented solutions like WAF, next-gen firewall, endpoint security, cloud workload security, URL proxy, cloud security groups, logging & monitoring and cyber threat intelligence are in place to ensure adequate protection against security breaches. Processes like user access rights review, database access review, principle of granting least privilege and backup management among others are defined, documented and implemented to further strengthen the cyber security and data privacy.

- 7. Provide the following information relating to data breaches:
- a. Number of instances of data breaches Nil

- identifiable information of customers Nil
- c. Impact, if any, of the data breaches Nil

#### Leadership indicators

- 1. Channels / platforms where information on products and services of the entity can be accessed (provide web link, if available).
  - Information on products and services of the entity can be accessed through the websites and the apps of the company.
  - https://www.pbfintech.in
  - https://www.policybazaar.com

https://www.paisabazaar.com

b. Percentage of data breaches involving personally 2. Steps taken to inform and educate consumers about safe and responsible usage of products and/or services.

Not Applicable

3. Mechanisms in place to inform consumers of any risk of disruption/discontinuation of essential services.

Not Applicable

4 Does the entity display product information on the product over and above what is mandated as per local laws? (Yes/No/Not Applicable) If yes, provide details in brief. Did your entity carry out any survey with regard to consumer satisfaction relating to the major products / services of the entity, significant locations of operation of the entity or the entity as a whole? (Yes/No)

Product information display on the product is not applicable to the nature of our business.

# **Annexure III**

## ANNUAL REPORT ON CORPORATE SOCIAL RESPONSIBILITYACTIVITIES ("CSR") FOR THE FINANCIAL 2023-24 (Pursuant to Section 135 of the Companies Act, 2013)

principles and is committed towards sustainable 1. Brief outline on CSR Policy of the Company: PB Fintech Limited (PBFL) believes that this position development and inclusive growth. The Company brings both opportunity and responsibility. PBFL constantly strives to ensure strong corporate believes in applying its skills and resources where it culture which emphasizes on integrating CSR values with business objective. The CSR Policy was can make the greatest impact on the society. It also believes that in alignment with its vision, it will amended and approved by the Board of Directors at continue to enhance value through its CSR initiatives its meeting held on July 26, 2021. and promote social sustainability, sustainable Composition of CSR Committee: The CSR Committee, 2. development of the environment and social welfare constituted under Companies Act, 2013, comprised of the people and society at large, more specifically of three members as on March 31, 2024, as per the for the deprived and underprivileged persons. The details given below. The CSR committee of the Company endeavours to make CSR a key business Board is responsible for overseeing the execution of process for sustainable development. The Company the Company's CSR Policy. is vigilant in its enforcement towards corporate

#### **Designation / Nature** Sl. No. Name of Director Directorship

#### Chairman, Executive CEO (Chairperson) 1 Mr. Yashish Dahiya

- 2 Mr. Gopalan Srinivasan Independent Director
- 3 Ms. Lilian Jessie Paul Independent Director
- 8. (a) CSR amount spent or unspent for the financial 3. Web-link where Composition of CSR committee, CSR Policy and CSR projects approved by the board are disclosed on the website of the company: https:// year: Not applicable (b) Details of CSR amount spent against ongoing www.pbfintech.in/pdf/PB-Fintech-Corporateprojects for the financial year: Not Applicable Social-Responsibility-Policy.pdf
- 4. Details of Impact assessment of CSR projects carried out in pursuance of sub-rule (3) of rule 8 of the Companies (Corporate Social Responsibility Policy) Rules, 2014, if applicable (attach the report): Not Applicable
- 5. Details of the amount available for set off in pursuance of sub-rule (3) of rule 7 of the Companies (Corporate Social Responsibility Policy) Rules, 2014 and amount required for set off for the financial year, if any: Nil
- 6. Average net profit of the company as per section 135(5): Nil, due to aggregated losses of Rs. 11,535.19 Lakhs during three preceding financial years.
- 7. (a) Two percent of average net profit of the company as per section 135(5): Not Applicable
  - (b) Surplus arising out of the CSR projects or 10. In case of creation or acquisition of capital asset, programmes or activities of the previous furnish the details relating to the asset so created financial years: Not Applicable or acquired through CSR spent in the financial year (asset -wise details): Not Applicable (c) Amount required to be set off for the financial
  - year if any: Not Applicable
  - 11. Specify the reason(s), if the company has failed to spend two per cent of the average net profit as per (d) Total CSR obligation for the financial year section 135(5): Not Applicable (7a+7b+7c) = Not Applicable

For and on behalf of the Board **PB Fintech Limited** 

#### Sd/-**Alok Bansal** (Executive Vice Chairman & Whole Time Director)

Date: August 14, 2024 Place: Gurugram

of	Number of meetings of CSR Committee held during the year	Number of meetings of CSR Committee attended during the year
Director &		0
(Member)	0	0
(Member)		0

- (c) Details of CSR amount spent against other than ongoing projects for the financial year: Not Applicable
- (d) Amount spent in Administrative Overheads: Not Applicable
- (e) Amount spent on Impact Assessment, if applicable: Not Applicable
- (f) Total amount spent for the Financial Year (8b+8c+8d+8e) = Not Applicab
- (g) Excess amount for set off, if any: Not Applicable
- (a) Details of Unspent CSR amount for the preceding 9. three financial years: Nil
  - (b) Details of CSR amount spent in the financial year for ongoing projects of the preceding financial year(s): Not Applicable

Sd/-**Yashish Dahiya** (Chairperson-CSR Committee)

# **Annexure IV**

## PARTICULARS OF EMPLOYEES

STATEMENT OF DISCLOSURE OF REMUNERATION UNDER SECTION 197(12) OF THE COMPANIES ACT, 2013, READ WITH RULE 5 OF COMPANIES (APPOINTMENT AND REMUNERATION OF MANAGERIAL PERSONNEL) RULES, 2014

I. The ratio of the remuneration of each director to the median remuneration of the employees of the company for the financial year 2023-24:

Name of Directors	Ratio of remuneration of Director to median remuneration of Employees
Executive Directors	
1. Mr. Yashish Dahiya*	NA
2. Mr. Alok Bansal	12.05
3. Mr. Sarbvir Singh**	NA
Non -Executive Directors	
4. Ms. Kitty Agarwal*	NA
5. Mr. Gopalan Srinivasan	2.46
6. Mr. Nilesh Bhasker Sathe	2.26
7. Ms. Veena Vikas Mankar	2.13
8. Ms. Lilian Jessie Paul	2.06
9. Mr. Kaushik Dutta	2.33

\*Mr. Yashish Dahiya and Ms. Kitty Agarwal have not been paid any remuneration from the company during the FY 2023-24.

\*\*Mr. Sarbvir Singh has not been paid any remuneration from the company except perquisites arising on the exercise of ESOPs during the FY 2023-24.

#The remuneration paid to Independent Directors includes fixed fee and sitting fee as per their attendance in board/committee meetings during the FY 2023-24.

#### II. The percentage increase in remuneration of each Director, Chief Financial Officer, Chief Executive Officer, Company Secretary in the financial year 2023-24:

Name of Directors & KMP	% Increase in Remuneration in the financial year 2023-24
Executive Directors	
1. Mr. Yashish Dahiya*	NA
2. Mr. Alok Bansal	No change
3. Mr. Sarbvir Singh**	NA
Non-Executive Directors	
4. Ms. Kitty Agarwal*	NA
5. Mr. Gopalan Srinivasan	(5.13)
6. Mr. Nilesh Bhasker Sathe	(5.56)
7. Ms. Veena Vikas Mankar	(5.88)
8. Ms. Lilian Jessie Paul	3.33
9. Mr. Kaushik Dutta	(5.41)
Key Managerial Personnel	
10. Mr. Yashish Dahiya, CEO*	NA
11. Mr. Alok Bansal, Whole Time Director	0.00
12. Mr. Mandeep Mehta, CFO^	8.00
13. Mr. Bhasker Joshi, CS	15.00

\*Mr. Yashish Dahiya and Ms. Kitty Agarwal have not been paid any remuneration from the company during the FY 2023-24.

\*\*Mr. Sarbvir Singh has not been paid any remuneration from the company except perquisites arising on the exercise of ESOPs during the FY 2023-24.

\*The value of perquisites arising on exercise of ESOPs is not included in remuneration while calculating the above percentage.

- $III. \ The percentage increase in the median remuneration$ of employees in the financial year 2023-24: The percentage increase in the median remuneration of the employees of the Company during the financial year is 23.15% as compared to last year.
- IV. The number of permanent employees on the rolls of company: The Company on a standalone basis has VI. Affirmation that the remuneration is as per the 154 permanent employees. The said count does not remuneration policy of the company: Yes, the include employees of subsidiary companies. company has paid remuneration in line with the policy of nomination and remuneration adopted by the company.
- V. Average percentile increase already made in the salaries of employees other than the managerial personnel in the last financial year and its comparison with the percentile increase in the managerial remuneration and justification

	Name of Employee	Age	Designation	Qualification & Experience in years	Remuneration (in lakhs)	Date of commencement of employment	Last employment	Nature of employment (permanent/ Contractual)	% of Equity shares held in the company	Whether relative of a director, if yes name of director
1	Mr. Rajiv Kumar Gupta	56	President- Group Strategic Initiatives and Public Policy	Grad.(34)	156.00	01-Jun-22	Willis Towers Waston India	Permanent	0.0027	No
2	Ms. Deepti Rustagi	45	Group Head-Legal & Compliance	CS LLB(22)	119.90	10-Feb-20	Apollo Munich Health Insurance Company Ltd	Permanent	0.0106	No
3	Mr. Vivek Jain	35	BU Head- Investments	PGDIP(11)	86.29	18-Jun-18	Girnar Software Pvt. Ltd	Permanent	0.0069	No
4	Mr. Anil Kumar	41	Vice President- Technology	BE.B.Tech (17)	84.00	29-Jul-19	Cointribe Technologies	Permanent	0.0004	No
5	Mr. Deep Aggarwal	35	Associate Director-Product	Post Grad.(13)	79.17	28-May-18	Positive Integers Pvt. LTD	Permanent	0.0000	No
6	Ms. Rasleen Kaur	35	Head Corporate Stratergy And Investor Relations	PGMBA (12)	77.49	09-Apr-12	-	Permanent	0.0407	No
7	Mr. Srikanth Balakrishnan	35	Associate Director- Technology	Post Grad.(14)	75.60	07-May-18	Girnar Software Private Limited	Permanent	0.0003	No
8	Mr. Vivek Audichya	46	Associate Director-Finance	CA,CS(20)	75.42	12-Mar-18	Shriram Axial	Permanent	0.0157	No
9	Mr. Harsh Vardhan Masta	38	Head of Payments	BE.B.Tech (16)	71.28	02-Jul-18	India Mart Intermesh Limited	Permanent	0.0047	No
10	Mr. Siddharth Singhal	36	BU Head - Health Fresh	B.E, MBA-IIM (12)	63.26	03-Dec-18	Glaxo Smith Kline Pharma	Permanent	0.0022	No

## STATUTORY REPORTS

thereof and point out if there are any exceptional circumstances for increase in the managerial remuneration: The average salary of employees other than managerial personnel has been increased by 18.62% whereas the remuneration to managerial personnel has been increased by 5%

#### VII. The statement showing the names of top ten employees in terms of remuneration drawn in the Company in the prescribed form as given under:

# PHILOSOPHY ON CODE OF **GOVERNANCE**

The Company's philosophy on Corporate Governance envisages accomplishment of a high level of transparency, integrity, honesty and accountability in the conduct of its businesses to maximize stakeholders' value while duly complying with all applicable laws and regulations. For your Company, corporate governance is considered as a benchmark for efficient working of Board of Directors, management reviews, strong control procedures and a guiding culture for employees. The Company's governance structure is designed to provide a framework for the successful implementation of business ethos. The Board and its Committees guide, support and help the management implement corporate governance initiatives across the Company.

Your Company always strives to adopt best practices in corporate governance and remains abreast with the continuous developments in the industry's corporate governance systems. The Company's Board exercises independent judgement and plays a vital role in the oversight of the Company's affairs. Board comprises of qualified and expert professionals including independent directors who are mandated to ensure robust levels of governance across all tiers of the Company. While day-to-day operations are managed by a competent team under the Board's supervision, various Committees have been constituted to focus on well defined areas of responsibility, delivering timebound recommendations.

The Company has also adopted various Codes/Policies towards achieving the best corporate governance practices which inter alia includes Code of Conduct for Board of Directors and Senior Management Personnel, Vigil Mechanism and Whistle Blower Policy, Code of Conduct for Prevention of Insider Trading and Policy on materiality of Related Party Transactions and dealing

with Related Party Transactions.

Your Directors present the Company's Report on Corporate Governance in compliance with Regulation 34(3) read with part C of Schedule V of Securities and Exchange Board of India (Listing Obligations and Disclosure Requirements) Regulations, 2015 ("Listing Regulations") for the financial year ended March 31, 2024 ("period")

The Company is in compliance with Chapter IV of the Listing Regulations on Corporate Governance.

#### BOARD OF DIRECTORS

#### Composition and category of Board of Directors:

The Board strength as on March 31, 2024, was nine, comprising three executive directors, one non-executive non-independent director and five independent directors, which is in conformity with the provisions of Section 149 of the Companies Act, 2013 ("Act") and Rules made thereunder and Regulation 17 of the Listing Regulations. The Board has three women directors of which, two are independent directors and one is nonexecutive non-independent director. No director has been disqualified by SEBI, Ministry of Corporate Affairs or any statutory authority from being appointed or continuing as director of the Company and the same has been certified by Mr. Dhananjay Shukla, Practising Company Secretary, as prescribed by Schedule V(C) (10)(i) of the Listing Regulations. In compliance with Regulation 25(8) of the Listing Regulations, all independent directors have confirmed that they meet the criteria of independence prescribed in Regulation 16(1)(b) of the Listing Regulations and Section 149(6) of the Act and Rules made thereunder.

#### The composition and category of the Board during the year ended March 31, 2024:

Name of Directors	Position & Category	Age
Mr. Yashish Dahiya	Chairman, Executive Director & CEO	51
Mr. Alok Bansal	Executive Vice Chairman & Whole Time Director	48
Mr. Sarbvir Singh*	Joint Group CEO & Whole Time Director	52
Mr. Kaushik Dutta	Non-Executive, Independent Director	61
Mr. Gopalan Srinivasan	Non-Executive, Independent Director	65
Mrs. Veena Vikas Mankar	Non-Executive, Independent Director	71
Mr. Nilesh Bhaskar Sathe	Non-Executive, Independent Director	67
Ms. Lilian Jessie Paul	Non-Executive, Independent Director	53
Ms. Kitty Agarwal	Non-Executive, Non Independent Director	35

\*During the year under review, Mr. Sarbvir Singh has been appointed as Joint Group Chief Executive Officer (CEO) and Executive Director of the Company by the Board of Directors w.e.f. 26th August, 2023 and his appointment was subsequently approved by the Shareholders of the Company in their duly convened Annual General Meeting held on 23rd September, 2023.

# Subsequent to the financial year ended March 31, 2024, Mr. Dhruv Shringi (DIN: 00334986) has been appointed as an Additional Director in the capacity of Non-Executive Independent Director by the Board of Directors for a term of five (5) consecutive years w.e.f. August 06, 2024 subject to the approval of Shareholders of the Company in the ensuing Annual General Meeting.

#### **Board Meetings**

The Board of Directors evaluate the effectiveness of the Company's management policies, sets corporate objectives, provides strategic directions and guides the senior management to create sustainable growth and enhance shareholder value. The Board and its various Committees provide direction and exercise control to ensure that stakeholders' aspirations and societal expectations are met.

#### Number of Board Meetings held and attendance during the financial year 2023-24:

#### During the year, Six Board meetings were held as

Attendance Particulars							
Name & Category of	DIN	AGN		Last date of AGM held on	Obeirmenshin held		
Director	DIIN	Eligible to attend	Attendance	September 23, 2023	Other directorship**	Committee Membership	Committee Chairmanship
Mr. Yashish Dahiya (Chairman, Executive Director & CEO)	00706336	6	6	Yes	5	1	-
Mr. Alok Bansal (Executive Vice Chairman & Whole Time Director	01653526	6	6	Yes	7	1	-
Mr. Sarbvir Singh (Joint Group CEO & Whole Time Director)	00509959	6	6	Yes	6	-	-
Mr. Kaushik Dutta (Independent Director)	03328890	6	6	Yes	6	4	2
Mr. Gopalan Srinivasan (Independent Director)	01876234	6	6	No	8	1	-
Mrs. Veena Vikas Mankar (Independent Director)	00004168	6	5	No	6	1	3
Mr. Nilesh Bhaskar Sathe (Independent Director)	02372576	6	6	Yes	3	2	-
Ms. Lilian Jessie Paul (Independent Director)	02864506	6	6	Yes	5	4	1
Ms. Kitty Agarwal (Non-Executive, Non- Independent Director)	07624308	6	6	Yes	1	-	1

\*Other Directorship also includes the position of the Director in private companies.

- 1. Excluding foreign companies and companies under Section 8 of the Companies Act, 2013
- considered.
- 3. None of the Directors are related to each other.
- director holds independent directorships in more than seven listed Companies.
- across all public limited companies whether listed or not in which they are directors.

## STATUTORY REPORTS

30, 2024 and March 20, 2024. The Board approved five Resolutions by circulation, vide Circulars dated May 14, 2023, November 13, 2023, December 06, 2023, January 10, 2024 and March 05, 2024. The details of directors' attendance for Board Meetings and Annual General Meetings held during the financial year 2023-24 and their Chairmanship/Membership of Board Committees of the other Companies are given in Table below:

mentioned below. In compliance with provisions

of Section 173(1) of the Act and Regulation 17(2) of

the Listing Regulations, the time-gap between two

consecutive meetings was not more than 120 days.

The dates of board meeting are May 22, 2023, August

07, 2023, August 26, 2023, November 04, 2023, January

ce	Particulars

2. Chairmanship/Committee Membership of Audit Committee & Stakeholders' Relationship Committee has been

4. No director holds directorships in more than ten public companies/seven listed companies and no independent

5. No independent director is Member of more than ten committees or Chairman of more than five committees

#### Name of other Listed Companies wherein the directors of the company are directors:

Name of the Director	Name of other listed Companies where he/she is director	Category of Directorship	
Mr. Kaushik Dutta	Newgen Software Technologies Limited	Independent Director	
Mr. Kausnik Dutta	Zomato Limited	Independent Director	
Mrs. Veena Vikas Mankar	RBL Bank Limited	Non Executive Director	
Mrs. veena vikas Mankar	Alicon Castalloy Limited	Independent Director	
	Bajaj Consumer Care Limited	Independent Director	
Ms. Lilian Jessie Paul	Creditaccess Grameen Limited	Independent Director	
	Expleo Solutions Limited	Independent Director	
Mr. Yashish Dahiya	-	-	
Mr. Alok Bansal	-	-	
Mr. Gopalan Srinivasan	Medi Assist Healthcare Services Limited	Independent Director	
Mr. Nilesh Bhaskar Sathe	-	-	
Mr. Sarbvir Singh	-	-	
Ms. Kitty Agarwal	-		

#### **Board Diversity Policy**

PB Fintech recognizes and embraces the importance of a diverse Board in its success. In designing the Board's composition, the Board diversity has been considered from a number of aspects, including but not limited to culture, gender, age, geographical background, industry experience, skill and knowledge. The board diversity policy is available on our website, https://www.pbfintech.in/pdf/Board-Diversity-Policy.pdf

#### **Disclosure of relationships between Directors inter-se**

None of the present Directors are having any inter-se relationship and each one of them are Independent to each other.

#### Details of shareholding of Board of Directors of PB Fintech Ltd as on March 31, 2024

Name of Directors	Category	Number of Equity Shares held in PB Fintech Limited
Mr. Yashish Dahiya	Chairman, Executive Director & CEO	2,08,96,378
Mr. Alok Bansal	Executive Vice Chairman & Whole Time Director	75,38,078
Mr. Sarbvir Singh	Joint Group CEO & Whole Time Director	3,51,500
Mr. Kaushik Dutta	Non-Executive, Independent Director	-
Mr. Gopalan Srinivasan	Non-Executive, Independent Director	-
Mrs. Veena Vikas Mankar	Non-Executive, Independent Director	-
Mr. Nilesh Bhaskar Sathe	Non-Executive, Independent Director	-
Ms. Lilian Jessie Paul	Non-Executive, Independent Director	-
Ms. Kitty Agarwal	Non-Executive, Non-Independent Director	-

#### **Independent Directors**

The Company has received disclosures from all Independent Directors that they fulfill conditions specified under Section 149(6) of the Act and Regulation 16(1)(b) of the Listing Regulations and are Independent of the Management. Based on the declarations received, the Independent Directors have confirmed that they meet the criteria of independence as mentioned under Regulation 16(1)(b) of the Listing Regulations and possess high integrity expertise and experience including the proficiency required to discharge the duties and responsibilities as Directors of the Company and they are independent of the management.

The Independent Directors demonstrate an appropriate degree of independence in character and judgement and are free from any business or other relationship which could materially interfere with the exercise of their judgement.

Detailed reason for the resignation of an Independent Director who resigns before expiry of tenure along with confirmation by such Director that there are no material reasons

During the financial year under review and till the date of this report, no independent director of the Company has resigned from his/her office.

#### Meeting of Independent Directors

In compliance with Regulation 17(1)(b) of the Listing Regulations, as on March 31, 2024, five independent directors were on the board of the Company. Section 149(8) read with Clause VII of Schedule IV of the Act, Regulation 25(3) of the Listing Regulations and Clause 2.3 of SS-1 mandate that independent directors shall hold at least one meeting in a year, without the attendance of non-independent directors and members of Management. A separate meeting of the Independent Directors was held on March 20, 2024 without the presence of non-independent directors and members of Management representatives. All Independent Directors of the Company attended the said meeting.

Familiarization Programme The Directors of the Company bring with them a wide range of skills and experience to the Board, which Nomination and Remuneration Committee has enhances the quality of the Board's decision-making process. The following are the core skills, expertise and designed & recommended a familiarization programme for Independent Directors of the Company, which competencies identified for effective functioning of the has been adopted by the Board of Directors and is in Board and the names of directors who have such skills/ accordance with the Regulation 25(7) of the Listing expertise/competence: Regulations. During the period under review, the

Name of Director	Information Technology business & industry knowledge	Expertise in Insurance Business	Interpersonal skills and personal qualities/ values	Leadership, Management & Governance	Strategic and analytical mindset	Legal, regulatory & financial knowhow
Mr. Yashish Dahiya	Yes	Yes	Yes	Yes	Yes	Yes
Mr. Alok Bansal	Yes	Yes	Yes	Yes	Yes	Yes
Mr. Sarbvir Singh	Yes	Yes	Yes	Yes	Yes	Yes
Mr. Gopalan Srinivasan	Yes	Yes	Yes	Yes	Yes	Yes
Mrs. Veena Vikas Mankar	Yes	-	Yes	Yes	Yes	Yes
Mr. Kaushik Dutta	Yes	-	Yes	Yes	Yes	Yes
Mr. Nilesh Bhaskar Sathe	Yes	Yes	Yes	Yes	Yes	Yes
Ms. Lilian Jessie Paul	Yes	-	Yes	Yes	Yes	Yes
Ms. Kitty Agarwal	Yes		Yes	Yes	Yes	Yes

#### COMMITTEES OF BOARD

& Independent Director and Mr. Yashish Dahiya, Chairman, Executive Director & CEO are the members of The Company has the following Committees of the the Committee. As stipulated by Regulation 18(1)(c) of the Board of Directors: Listing Regulations, all members are financially literate and have relevant finance and/or audit exposure.

- Audit Committee
- Nomination & Remuneration Committee
- Corporate Social Responsibility Committee
- Stakeholders Relationship Committee
- Risk Management Committee
- Business Responsibility & Sustainability Reporting Committee

#### AUDIT COMMITTEE

In Compliance with the provisions of Regulation 18(2) (a) of the Listing Regulations, Five (5) audit committee **Composition, Meetings and Attendance** meetings were held during the year and the time gap The composition of the Committee is in compliance between two consecutive meetings was not more with section 177 of the Act and Regulation 18(1) of the than 120 days. Meetings were held on May 22, 2023, Listing Regulations. The Audit Committee is comprised August 07, 2023, August 26, 2023, November 04, 2023 of three directors, out of which Mr. Kaushik Dutta, Nonand January 30, 2024 and all the members of the Audit Executive & Independent Director is Chairman of the Committee participated in the aforesaid meetings. Committee, Mr. Gopalan Srinivasan, Non-Executive

## STATUTORY REPORTS

Company organises familiarisation programmes which includes presentations on business and performance updates, business strategy, risks involved, governance policies, and related matters as deemed necessary. These programmes offer an opportunity of significant interactions between the Board and senior leadership team of the Company.

Details with respect to familiarisation programmes for independent directors are available at the website of the Company at https://www.pbfintech.in/pdf/pbfintechltd-details-of-familirization-programme-new.pdf

#### The core Skills/Expertise/Competencies of the Board of Directors

Mr. Kaushik Dutta, attended the 15th AGM held on September 23, 2023. The Committee acts as a link between the statutory, internal auditors and the Board. It is responsible for monitoring the internal financial controls, reliability of the financial statements, supervising the governance systems. The internal auditor makes presentations on audit findings at the meetings of the Committee.

The Composition of the Audit Committee and attendance of its members at its meetings held during the year is as follows:

Name of Member & Category	<b>Committee Position</b>	No of meeting held during tenure	No. of meetings attended
Mr. Kaushik Dutta (Independent Director)	Chairperson	5	5
Mr. Gopalan Srinivasan (Independent Director)	Member	5	5
Mr. Yashish Dahiya (Chairman, Executive Director & CEO)	Member	5	5

#### Brief description terms of reference of Audit Committee

The Audit Committee has inter-alia the following mandate

- · oversight of financial reporting process and the disclosure of financial information relating to PB Fintech Limited (the "Company") to ensure that the financial statements are correct, sufficient and credible;
- recommendation to the board of directors of the Company (the "Board" or "Board of Directors") for appointment, re-appointment, replacement, remuneration and terms of appointment of auditors of the Company and the fixation of the audit fee;
- approval of payment to statutory auditors for any other services rendered by the statutory auditors;
- examining and reviewing, with the management, the annual financial statements and auditor's report thereon before submission to the Board for approval, with particular reference to:
  - a. Matters required to be included in the director's responsibility statement to be included in the Board's report in terms of clause (c) of subsection 3 of section 134 of the Companies Act, 2013
  - b. Changes, if any, in accounting policies and . practices and reasons for the same;
  - c. Major accounting entries involving estimates based on the exercise of judgment by management:
  - d. Significant adjustments made in the financial statements arising out of audit findings:
  - e. Compliance with listing and other legal requirements relating to financial statements;
  - f. Disclosure of any related party transactions; and
  - g. Modified opinion(s) in the draft audit report.
- reviewing, with the management, the quarterly, half-yearly and annual financial statements before submission to the Board for approval;
- reviewing, with the management, the statement of uses / application of funds raised through an issue (public issue, rights issue, preferential issue, etc.), the statement of funds utilized for purposes other than those stated in the Offer document / prospectus / notice and the report submitted by the monitoring agency monitoring the utilization of proceeds of a public or rights issue, and making appropriate recommendations to the Board to take up steps in this matter:
- reviewing and monitoring the auditor's independence and performance, and effectiveness of audit process;

approval or any subsequent modification of transactions of the Company with related parties and omnibus approval for related party transactions proposed to be entered into by the Company, subject to the conditions as may be prescribed;

Explanation: The term "related party transactions" shall have the same meaning as provided in Clause 2(zc) of the Listing Regulations and/ or the applicable Accounting Standards and/or the Companies Act, 2013.

- scrutiny of inter-corporate loans and investments;
- valuation of undertakings or assets of the Company, wherever it is necessary;
- evaluation of internal financial controls and risk management systems;
- reviewing, with the management, performance of statutory and internal auditors, and adequacy of the internal control systems;
- reviewing the adequacy of internal audit function, if any, including the structure of the internal audit department, staffing and seniority of the official heading the department, reporting structure coverage and frequency of internal audit;
- discussion with internal auditors of any significant findings and follow-up thereon;
- reviewing the findings of any internal investigations by the internal auditors into matters where there is suspected fraud or irregularity or a failure of internal control systems of a material nature and reporting the matter to the Board;
- discussion with statutory auditors before the audit commences, about the nature and scope of audit as well as post-audit discussion to ascertain any area of concern:
- looking into the reasons for substantial defaults in the payment to depositors, debenture holders, shareholders (in case of non-payment of declared dividends) and creditors;
- reviewing the functioning of the whistle blower mechanism:
- monitoring the end use of funds through public offers and related matters; overseeing the vigil mechanism established by the Company, with the chairman of the Audit Committee directly hearing grievances of victimization of employees and directors, who used vigil mechanism to report genuine concerns in appropriate and exceptional cases:

approval of appointment of Chief Financial Officer (i.e., the whole-time finance Director or any other person heading the finance function or discharging that function) after assessing the qualifications, experience and background, etc. of the candidate;

- reviewing the utilization of loans and/or advances from/investment by the holding company in the subsidiary exceeding rupees 100,00,00,000 or 10% of the asset size of the subsidiary, whichever is lower including existing loans/ advances/ investments existing as on the date of coming into force of this provision; and
- · considering and commenting on rationale, costbenefits and impact of schemes involving merger, demerger, amalgamation etc., on the listed entity and its shareholders;
- carrying out any other functions required to be Committee may: carried out by the Audit Committee as may be decided by the Board and/or as provided under the use the services of an external agencies, if required; Companies Act, 2013, Listing Regulations or any consider candidates from a wide range of other applicable law, as and when amended from backgrounds, having due regard to diversity; and time to time."

#### NOMINATION AND REMUNERATION COMMITTEE

#### **Composition, Meetings and Attendance**

The composition of the Nomination and Remuneration Committee ("NRC") of the Company is in line with the provisions of Section 178(1) of the Companies Act, 2013 read with Regulation 19(1) of the Listing Regulations. Mrs. Veena Vikas Mankar, Non- Executive & Independent Director of the Company is the Chairperson of the Committee and Mr. Nilesh Bhaskar Sathe, Non- Executive & Independent Director and Ms. Kitty Agarwal, Non-Executive & Non-Independent Director are members of the Committee.

During the year under review, Three (3) NRC meetings were held on May 22, 2023, July 31, 2023 and August 26, 2023 and all members of the Nomination and Remuneration Committee participated in the aforesaid meetings.

The composition of the NRC and attendance of its Members at its meetings held during the year is as follows;

Name of Member & Category	Committee Position	No of meetings held during tenure	No. of meetings attended
Mrs. Veena Vikas Mankar (Independent Director)	Chairperson	3	3
Mr. Nilesh Bhaskar Sathe (Independent Director)	Member	3	3
Ms. Kitty Agarwal (Non-Executive Non Independent Director)	Member	3	3

#### Brief description of terms of reference of Nomination & Remuneration Committee

The Nomination & Remuneration Committee has interalia the following mandate:

 Formulation of the criteria for determining qualifications, positive attributes and independence of a director and recommend to the board of directors of the Company (the "Board" or "Board of Directors") a policy relating to the remuneration of

## STATUTORY REPORTS

the directors, key managerial personnel and other employees ("Remuneration Policy")

For every appointment of an independent director, the Nomination and Remuneration Committee shall evaluate the balance of skills, knowledge and experience on the Board and on the basis of such evaluation, prepare a description of the role and capabilities required of an independent director. The person recommended to the Board for appointment as an independent director shall have the capabilities identified in such description. For the purpose of identifying suitable candidates, the

- consider the time commitments of the candidates
- Formulation of criteria for evaluation of independent directors and the Board;
- Devising a policy on Board diversity;
- Identifying persons who are qualified to become directors and who may be appointed in senior management in accordance with the criteria laid down, and recommend to the Board their appointment and removal and carrying out evaluation of every director's performance (including independent director)
- Whether to extend or continue the term of appointment of the independent director, on the basis of the report of performance evaluation of independent directors;
- Recommend to the board, all remuneration, in whatever form, payable to senior management;

The Nomination and Remuneration Committee, while formulating the Remuneration Policy, should ensure that:

- the level and composition of remuneration be reasonable and sufficient to attract, retain and motivate directors of the quality required to run the Company successfully;
- relationship of remuneration to performance is clear and meets appropriate performance benchmarks; and
- remuneration to directors, key managerial personnel and senior management involves a balance between fixed and incentive pay reflecting short and long term performance objectives appropriate to the working of the Company and its goals.
- perform such functions as are required to be performed by the Nomination and Remuneration Committee under the Securities and Exchange Board of India (Share Based Employee Benefits) Regulations, 2014, as amended, including the following:
- (a) administering the ESOP Schemes (the "Plan");
- (b) determining the eligibility of employees to participate under the Plan;
- (c) granting options to eligible employees and determining the date of grant;
- (d) determining the number of options to be granted to an employee;
- (e) determining the exercise price under the Plan; and

- (f) construing and interpreting the Plan and any agreements defining the rights and obligations of the Company and eligible employees under the Plan, and prescribing, amending and/or rescinding rules and regulations relating to the administration of the Plan
- frame suitable policies, procedures and systems to ensure that there is no violation of securities laws, as amended from time to time, including:
- a) the Securities and Exchange Board of India (Prohibition of Insider Trading) Regulations, 2015: and
- b) the Securities and Exchange Board of India (Prohibition of Fraudulent and Unfair Trade Practices Relating to the Securities Market) Regulations, 2003, by the trust, the Company and its employees, as applicable.
- carrying out any other activities as may be delegated by the Board of Directors of the Company and functions required to be carried out by the Nomination and Remuneration Committee as provided under the Companies Act, 2013, Listing Regulations or any other applicable law, as and when amended from time to time.

#### **Remuneration Policy**

The Company's remuneration policy ensures that its Directors, Key Managerial Personnel and other employees working in the senior management team are sufficiently incentivized for enhanced performance. In determining this policy, the Company has taken as members of the committee. The composition of the into account factors it deemed relevant and gave due regard to the interests of shareholders and to the financial and commercial health of the Company. The Remuneration Policy has been uploaded on the website of the company at https://www.pbfintech.in/ investorrelations/

The Remuneration Policy of the Company ensures that the level and composition of remuneration is reasonable and sufficient to attract, retain and motivate directors and senior management of high quality required to run the Company successfully.

#### Succession Planning

The Board of Directors has satisfied itself that plans are in place for orderly succession for appointment to the Board of Directors and Senior Management.

#### Performance Evaluation Criteria for Independent Directors

The Nomination and Remuneration Committee of the board of directors of the company at their meeting held on July 26, 2021 had approved the criteria for evaluation of the performance of the Board, its Committees, the Chairperson and individual directors. Pursuant to the provisions of the Section 178(2) of the Act and regulation 19(4) read with para A (2) of Part D of Schedule II of Listing Regulations, the Board carried out an annual performance evaluation of its own performance, and that of its Committees, the Chairperson and individual directors through HR Craft Business Consulting Private Limited for the FY 2023-24. Other than the Chairman of the Board and members of the Nomination and Remuneration Committee, no other director has access to the individual ratings given by Directors.

The manner in which a formal annual evaluation of performance was carried out by the Board, for the year under review, is as under:

The Directors have been assigned various surveys for annual performance evaluation of Individual Directors including Independent Directors, Chairman of Board, Board as a whole and Committees of board of Directors through HR Craft Business Consulting Private Limited.

All the directors have submitted their responses within the stipulated timelines.

From the individual survey responses received from the Directors, a report on the summary of the ratings and consolidated reports were generated and sent to members of Nomination and Remuneration Committee and the Chairman of the Company and Individuals separately.

The Nomination and Remuneration Committee reviewed the implementation and compliance of the performance evaluation at their meeting held on 07<sup>th</sup> May, 2024 and was found satisfactory.

#### CORPORATE SOCIAL RESPONSIBILTY COMMITTEE

#### **Composition, Meetings and Attendance**

The Corporate Social Responsibility (CSR) Committee comprises of Mr. Yashish Dahiya, Chairman & CEO as Chairman of committee, Mr. Gopalan Srinivasan and Ms. Lilian Jessie Paul, Non-Executive Independent Directors committee is in compliance with section 135(1) of the Act. There was no CSR Committee meeting held during the FY 2023-24 since the company's average net profit of the last three consecutive years (i.e 2020-21, 2021-22 and 2022-23) were negative and it is not statutorily required to spend any amount on CSR activities during the FY 2023-24.

The composition of the CSR Committee is as follows:

Name of Member & Category	Committee Position
Mr. Yashish Dahiya (Chairman, Executive Director & CEO)	Chairperson
Mr. Gopalan Srinivasan (Non-Executive Independent Director)	Member
Ms. Lilian Jessie Paul (Non-Executive Independent Director)	Member

#### Terms of reference of Corporate Social Responsibility Committee

The Corporate Social Responsibility Committee has inter-alia the following mandate:

- formulate and recommend to the Board, a "Corporate Social Responsibility Policy" which shall indicate the activities to be undertaken by the Company as specified in Schedule VII of the Companies Act, 2013, as amended:
- Formulate and recommend to the Board of the Company, CSR annual action plan in pursuance to its Policy;
- Reviewing annual budgets with respect to CSR Policy;

- review and recommend the amount of expenditure to be incurred on the activities referred to in clause (a);
- monitor the corporate social responsibility policy of the Company and its implementation from time to time: and
- · any other matter as the Corporate Social Responsibility Committee may deem appropriate after approval of the Board or as may be directed by the Board from time to time and/or as may be required under applicable law, as and when amended from time to time.

The CSR Policy is uploaded on the Company's website https://www.pbfintech.in/pdf/PB-Fintech-Corporate-During the year under review, one (1) SRC meeting was held on January 30, 2024. All members of the SRC Social-Responsibility-Policy.pdf as required under the participated in the aforesaid meetings through video provisions of Section 135 of the Act and Rule 9 of the Companies (Corporate Social Responsibility Policy) conferencing/ other audio-visual means. Rules, 2014.

The composition of the SRC and attendance of its Members at its meeting held during the year is as follows:

#### Name of Member & Category

#### Ms. Kitty Agarwal (Non-Executive & Non Independent Director)

Mr. Alok Bansal (Executive Vice Chairman & Whole Time Director)

Mr. Nilesh Bhaskar Sathe (Non-Executive Independent Director)

Ms. Lilian Jessie Paul (Non-Executive Independent Director)

Brief description terms of reference of Stakeholder **Relationship** Committee

The Stakeholder Relationship Committee has inter-alia the following mandate:

- · considering and looking into various aspects of interest of shareholders, debenture holders and other security holders;
- resolving the grievances of the security holders of the listed entity including complaints related to transfer/ transmission of shares, non-receipt of annual report, non-receipt of declared dividends, issue of new/duplicate certificates, general meetings etc.:
- giving effect to allotment of Equity Shares, approval of transfer or transmission of Equity Shares, debentures or any other securities;
- issue of duplicate certificates and new certificates on split/consolidation/renewal, etc.;
- · review of measures taken for effective exercise of voting rights by shareholders;
- review of adherence to the service standards adopted by the listed entity in respect of various services being rendered by the Registrar & Share Transfer Agent;
- review of the various measures and initiatives taken by the listed entity for reducing the quantum of unclaimed dividends and ensuring timely receipt of dividend warrants/annual reports/statutory

#### STAKEHOLDER RELATIONSHIP COMMITTEE

#### **Composition, Meetings and Attendance**

The Stakeholder Relationship Committee (SRC) comprises of Ms. Kitty Agarwal, Non-Executive Non Independent Director as Chairperson of the committee, Mr. Alok Bansal, Executive Vice Chairman & Whole Time Director, Mr. Nilesh Bhaskar Sathe and Ms. Lilian Jessie Paul, Non-Executive Independent Director as Members of the committee.

The Board has appointed Mr. Bhasker Joshi, Company Secretary as the Compliance Officer of the Company.

Committee No of meeting held No. of meetings Position during tenure attended Chairperson 1 1 Member 1 Member 1

#### notices by the shareholders of the company; and

1

1

carrying out any other functions required to be carried out by the Stakeholders' Relationship Committee as contained in the Listing Regulations or any other applicable law, as and when amended from time to time.

#### **Stakeholder Grievances**

Member

During the year under review, the company received 4 (four) complaints from investors. All the complaints were satisfactorily resolved at the end of the quarter.

5	No. of complaints received upto March 31, 2024	4
1	No. of complaints resolved upto March 31, 2024	4
5	No. of complaints pending as on March 31, 2024	0

#### **RISK MANAGEMENT COMMITTEE**

## **Composition, Meetings and Attendance**

Risk Management Committee (RMC) comprises of Mr. Yashish Dahiya, Chairman & CEO as Chairman of Committee, Mr. Alok Bansal, Executive Vice Chairman & Whole Time Director and Mr. Gopalan Srinivasan, Non-Executive & Independent Director as Members of the Committee. The composition of the Committee is in compliance with Regulations 21(2) and (3) of the Listing Regulations, the Committee met twice in the year and the gap between two meetings was less than 180 days, which is in compliance with Regulation 21(3A) and (3C) of the Listing Regulations.

During the year under review, two (2) RMC meetings were held on August 04, 2023 and January 29, 2024. All members of the RMC participated in the aforesaid meetings through video conferencing/ other audio-visual means. The composition of the RMC and attendance of its Members at its meetings held during the year is as follows:

Name of Member & Category	Committee Position	No of meeting held during tenure	No. of meetings attended
Mr. Yashish Dahiya (Chairman, Executive Director & CEO)	Chairperson	2	2
Mr. Alok Bansal (Executive Vice Chairman & Whole Time Director)	Member	2	2
Mr. Gopalan Srinivasan (Non-Executive & Independent Director)	Member	2	2

#### Terms of reference of Risk Management Committee

The role of Risk Management Committee shall include the following:

- Formulation of a detailed risk management policy which shall include:
  - a) A framework for identification of internal and external risks specifically faced by the listed entity, in particular including financial, operational, sectoral, sustainability (particularly, ESG related risks), information, cyber security risks or any other risk as may be determined by the Risk Management Committee;
  - (b) Measures for risk mitigation including systems and processes for internal control of identified risks; and

(c) Business continuity plan;

- Ensure that appropriate methodology, processes and systems are in place to monitor and evaluate risks associated with the business of the Company;
- Monitor and oversee implementation of the risk management policy, including evaluating the adequacy of risk management systems;
- Periodically review the risk management policy, at least once in two years, including by considering the changing industry dynamics and evolving complexity, and recommend for any amendment or

modification thereof. as necessary:

- Keep the Board of directors of the Company informed about the nature and content of its discussions, recommendations and actions to be taken; and
- Review the appointment, removal and terms of remuneration of the Chief Risk Officer (if any).
- To implement and monitor policies and/or processes for ensuring cyber security;
- Any other similar or other functions as may be laid down by Board from time to time and/or as may be required under applicable law, as and when amended from time to time, including the Securities and Exchange Board of India (Listing Obligations and Disclosure Requirements) Regulations, 2015.

#### BUSINESS RESPONSIBILITY AND SUSTAINABILITY **REPORTING COMMITTEE**

#### **Composition, Meetings and Attendance**

The composition of the Business Responsibility and Sustainability Reporting Committee (BRSR Committee) is in line with Regulation 34(2)(f) of the Listing Regulations. The committee has 5 members, out of which Mr. Yashish Dahiya is Chairman of the Committee and Mr. Alok Bansal, Mr. Sarbvir Singh, Mr. Mandeep Mehta and Mr. Naveen Kukreja, are Members of the Committee. During the year under review, One (1) meeting was held on May 19, 2023.

The Composition of the BRSR Committee and attendance of its Members at its meetings held during the year is as follows:

Name of Member & Category	Committee Position	No of meeting held during tenure	No. of meetings attended
Mr. Yashish Dahiya (Chairman, Executive Director & CEO)	Chairperson	1	1
Mr. Alok Bansal (Executive Vice Chairman & Whole Time Director)	Member	1	1
Mr. Sarbvir Singh (Joint Group CEO & Whole Time Director)	Member	1	1
Mr. Mandeep Mehta Chief Financial Officer	Member	1	1
Mr. Naveen Kukreja CEO & Whole Time Director - Paisabazaar	Member	1	1

#### Terms of reference of Business Responsibility and Sustainability Reporting Committee

- · The Business Responsibility and Sustainability approval. Reporting Committee shall be responsible for framing, implementation and monitoring of Continuously review updates and progress on the Business Responsibility Policy and Sustainability ESG vision and goals. Reporting /initiatives.
- Ensure that the Company is taking the appropriate Review any statutory requirements for sustainability measures to undertake and implement actions to reporting e.g., Business Responsibility and further its ESG vision and ambitions. Sustainability Reporting (BRSR).

#### PARTICULARS OF SENIOR MANAGEMENT INCLUDING THE CHANGES THEREIN

#### Senior Management as on March 31, 2024

Name of employee	Designation	Changes during financial year 2023-2024
Mandeep Mehta	Chief Financial Officer	•
Rajiv Gupta	President, Group Strategic Initiatives, Risk Management & Public Policy	-
Naveen Kukreja	Co-founder & CEO – Paisabazaar	
Tarun Mathur	Chief Business Officer – General Insurance	-
Kheadup Dorjee Bhutia	Chief Sales Officer- Policybazaar	-
Amit Chhabra	Head - Health Insurance	-
Santosh Agarwal	Chief Business Officer - Life Insurance	-
Santosh Bhatt	Head - Advanced Technology	-
Sourabh Tiwari	Chief Technology Officer	-
Rasleen Kaur	Head - Corporate Strategy & Investor Relations	
Bibhu Krishna	Head - IT Infrastructure	-
Deepti Rustagi	Group Head - Legal & Compliance	-
Sai Narayan	Chief Marketing Officer	-
Shambhavi Solanki	Head - Human Resources	
Manoj Sharma	Deputy Chief Financial Officer	
Bhasker Joshi	Company Secretary & Compliance Officer	-
Sahil Arora	Chief Business Officer - Paisabazaar	-
Radhika Binani	Chief Product Officer - Paisabazaar	-
Gaurav Aggarwal	Chief Product Officer - Credit Prodcuts- Paisabazaar	-
Rohit Chhibbar	Chief Product Officer - Credit Cards - Paisabazaar	-
Dhruv Sarin	Chief Business Officer - PB Partners	-
Dhiraj Kalra	Chief Operating Officer - Paisabazaar	-

#### **Remuneration to Directors**

#### All pecuniary relationship or transactions of the Non-**Executive Directors vis-à-vis the Company**

The criteria of making payments to non-executive directors are mentioned on the website of the Company The Company did not have any pecuniary relationship at https://www.pbfintech.in/pdf/Criteria-of-makingor transactions with the Non-Executive Directors and payments-to-Non-Executive-Directors.pdf Independent Directors during the FY 2023-24 apart from payment of annual remuneration and sitting fees for attending meetings of the Board and Committees of Directors.

## STATUTORY REPORTS

Review and reassess the adequacy of BRSR committee terms of reference periodically and recommend any proposed changes to the Board for

Criteria of making payments to Non-Executive Directors

#### **Disclosures with respect to Remuneration**

#### **Executive Directors Remuneration**

Remuneration limits of executive directors are prescribed by Section 197 and Schedule V of the Act and Rules made thereunder. The Committee also approves annual revisions and performance-linked incentives of executive directors and key managerial personnel. The meetings within the limits prescribed by the Act and Company follows a market-linked remuneration policy rules made thereunder.

and benchmarks its remuneration/benefits with its industry peers. Executive directors are not paid sitting fees for attending Board and Committee meetings.

#### Non-Executive Directors Remunerations

Non-Executive Independent directors are paid fixed fee and sitting fees for attending Board/Committee

The details of remuneration paid to the directors during the FY 2023-24 is given below: -

Amount in Rs. Company's Performance Value of Perquisites Contribution Variable Pay Sitting Fixed Salaries & Name of the Director Total Fee Fees Allowances (ESOPS) to PF Mr. Yashish Dahiya ---87,30,652 21,600 1,47,88,002 60.35.750 Mr. Alok Bansal -Mr. Sarbvir Singh 11,00,000 24,00,000 35,00,000 Mr. Kaushik Dutta -Mrs. Veena Vikas 8,00,000 24,00,000 32,00,000 Mankar Mr. Nilesh Bhaskar 34,00,000 10.00.000 24.00.000 Sathe Mr. Gopalan Srinivasan 13,00,000 24,00,000 37,00,000 -31,00,000 7,00,000 24,00,000 Ms. Lilian Jessie Paul Ms. Kitty Agarwal

#### Service Contracts. Notice Period. Severance Fee

The terms of severance, notice period and termination for the Executive Directors of the Company will be governed by terms and conditions of the agreement entered with the Company. Further, no notice period or severance fee is paid to any other Director.

#### **GENERAL BODY MEETINGS**

#### Details of last three Annual General Meetings of the Company held are as under:

AGM	Date	Venue and Time	Special Resolution Passed
13 <sup>th</sup>	September 11, 2021	Through Video Conferencing/Other Audio Visual Means at 4:30 p.m. (IST)	<ul> <li>Approval of fees for service of documents to the members.</li> <li>Approval for amendment in the Employees Stock Option Plan- 2014 ("ESOP Plan 2014")</li> </ul>
14 <sup>th</sup>	September 26, 2022	Through Video Conferencing/Other Audio Visual Means at 3:00 p.m. (IST)	<ul> <li>Approval for remuneration of Mr. Yashish Dahiya, Chairman, Executive Director and Chief Executive officer of the Company</li> <li>Approval of remuneration of Mr. Sarbvir Singh, Non-Executive Director of the Company</li> <li>Approval of remuneration of Mr. Alok Bansal, Executive Vice Chairman and Whole Time Director of the Company.</li> <li>Ratification of PB Fintech Employees Stock Option Plan 2021 ("ESOP 2021")</li> <li>Ratification to extend benefits of PB Fintech Employees Stock Option Plan 2021 ("ESOP 2021") to the employees of Subsidiary Companies of the Company.</li> </ul>
15th	September 23, 2023	Through Video Conferencing/Other Audio Visual Means at 11:00 a.m. (IST)	<ul> <li>To approve the amendment in PB Fintech Employees Stock Option Plan 2021("ESOP 2021") of the Company</li> <li>Appointment of Mr. Sarbvir Singh (DIN: 00509959) as the Executive Director and Joint Group Chief Executive Officer of the Company and approval of remuneration</li> <li>To approve the remuneration of Mr. Yashish Dahiya (DIN: 00706336), Chairman, Executive Director and Chief Executive Officer of the Company</li> <li>To approve remuneration of Mr. Alok Bansal (DIN: 01653526), Executive Vice Chairman and Whole Time Director of the Company.</li> </ul>

No business was required to be transacted through postal ballot at the above meetings. -

No postal ballot was conducted during the financial year 2023-24.

MEANS OF COMMUNICATION clarifications to investors and analysts. The Company continues to interact with all types of funds and WEBSITE: The Company's website www.pbfintech investors in order to have a diversified shareholder base in contains a separate dedicated section 'INVESTORS both in terms of geographical location and investment RELATIONS' where shareholders' information is horizon. Financial Results, Statutory Notices, Press available. The Annual Report for the year and Annual Releases and Presentations made to the institutional Report for the past years are also available on the investors/analysts after the declaration of the quarterly website in a user friendly and downloadable form. Apart results are submitted to NSE and BSE as well as from this, official news releases, detailed presentations uploaded on the Company's website on a regular basis. made to media, analysts etc., and the transcript of the The Company also issues press releases from time conference calls are also displayed on the Company's to time at its website (www.pbfintech.in) under the website. "Investor Relations" section.

FINANCIAL RESULTS: The annual, half-yearly and quarterly results are regularly posted by the Company on its website www.pbfintech.in and are also sent to the shareholders whose e-mail IDs are registered with the Company. These are also submitted to the Stock Exchanges on which the securities of the Company are listed in accordance with the requirements of the Listing Regulations and published in all English Editions of 'Financial Express' and Hindi Edition of 'Jansatta' which is published in Gurugram, Haryana.

ANNUAL REPORT: Annual Report containing interalia Audited Annual Accounts, Consolidated Financial Statements, Management Discussion and Analysis Report, Board's Report along with its all annexures, Auditor's Report and other important information is circulated to the shareholders of the Company and others entitled to and is available on the website of the Company.

CORPORATE FILING: Announcements, Quarterly Results, Shareholding Pattern etc. of the Company are regularly filed by the Company with the Stock Exchanges and are available on the website of BSE Ltd. - www.bseindia.com and National Stock Exchange of India Ltd.- www.nseindia.com and also on the website of the Company – <u>www.pbfintech.in</u>

SEBI COMPLAINT REDRESSAL SYSTEM (SCORES):

The investors' complaints are also being processed through the centralized web based complaint redressal system. The salient features of SCORES are availability of centralized database of the complaints, uploading online action taken reports by the Company. Through SCORES, the investors can view online, the actions taken and current status of the complaints.

The Board of Directors after considering the financial **INVESTORS/ANALYST MEETS:** The Company hosts statements, has decided not to recommend any Dividend calls or meetings with institutional investors on on equity shares of the Company for the Financial Year request. Post the quarterly results, an analyst meet/ ended March 31, 2024. Hence, payment date shall not be call is organized which provides a platform for applicable. the Management to answer questions and provide

#### Listing on Stock Exchanges

The Company's shares are listed on the National Stock Exchange of India Ltd. (NSE) and the BSE Ltd. (BSE). The following are the details of the Company's shares:

Туре	Ordinary Shares
ISIN	INE417T01026
NSE- Stock Code	POLICYBZR
BSE- Stock Code	543390
BSE – Address & Website	Phiroze Jeejeebhoy Towe
NSE – Address & Website	Exchange Plaza, 5th Floo Mumbai 400051; www.ns
Listing Fees	Annual listing fees for th Stock Exchanges

## STATUTORY REPORTS

#### GENERAL INFORMATION FOR MEMBERS

#### **Company Information**

CIN	L51909HR2008PLC037998
Name	PB Fintech Limited
Registered office	Plot No. 119, Sector-44, Gurugram-122001, Haryana
Email Id	complianceofficer@pbfintech.in

#### **Annual General Meeting**

Date	September 27, 2024
Day	Friday
Time	11:00 A.M. (IST)
Venue Visual	Video Conferencing/Other Audio- Means (OAVM)

#### Financial Calendar for consideration of quarterly results for the FY 2024-25:

For quarter ended on	On or before August 14,
June 30, 2024	2024
For quarter and half year ended on September 30, 2024	On or before November 14, 2024
For quarter ended on	On or before February 14,
December 31, 2024	2025
For quarter and year	On or before May 30,
ended on March 31, 2025	2025

#### Dividend payment date, if declared

ers, Dalal Street, Mumbai 400001; www.bseindia.com or, Plot No. C/1, Bandra-Kurla Complex, Bandra (E), seindia.com

ne year 2023-24 have been paid by the Company to the

#### **Market Information**

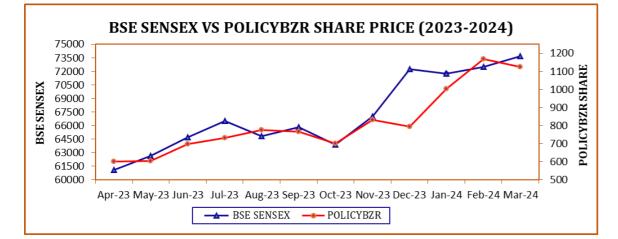
Market price data - (Equity Shares of Rs. 2/- paid up value) monthly high/low share price during each month of the Financial Year 2023-24 and trading volumes on BSE/NSE depicting liquidity of the Company's Ordinary Shares on the said exchanges is given hereunder: -

	BSE				BSE SENSEX			
Months	High (In Rs.)	Low (In Rs.)	Close (In Rs.)	Volume (No. of Shares traded)	High (In Rs.)	Low (In Rs.)	Close (In Rs.)	
April, 2023	647.00	567.50	600.40	8,03,975	61,209.46	58,793.08	61,112.44	
May, 2023	654.35	584.00	605.70	1,25,06,623	63,036.12	61,002.17	62,622.24	
June, 2023	731.65	587.75	697.20	18,81,477	64,768.58	62,359.14	64,718.56	
July, 2023	782.15	684.00	732.20	9,86,923	67,619.17	64,836.16	66,527.67	
August, 2023	816.00	705.50	774.45	12,24,162	66,658.12	64,723.63	64,831.41	
September, 2023	814.95	675.05	765.40	4,86,345	67,927.23	64,818.37	65,828.41	
October, 2023	775.95	661.25	700.75	5,80,623	66,592.16	63,092.98	63,874.93	
November, 2023	846.70	691.10	831.75	14,64,343	67,069.89	63,550.46	66,988.44	
December, 2023	889.10	727.65	794.05	1,22,01,548	72,484.34	67,149.07	72,240.26	
January, 2024	1,044.90	768.70	1,002.80	23,68,874	73,427.59	70,001.60	71,752.11	
February, 2024	1,179.00	851.75	1,168.40	3,14,19,748	73,413.93	70,809.84	72,500.30	
March, 2024	1,209.95	1,037.95	1,123.75	23,85,330	74,245.17	71,674.42	73,651.35	

	NSE				NSE NIFTY			
Months	High (In Rs.)	Low (In Rs.)	Close (In Rs.	Volume (Total Traded Quantity)	High (In Rs.)	Low (In Rs.)	Close (In Rs.)	
April, 2023	646.95	566.30	600.10	1,93,80,196	18089.15	17312.75	18065.00	
May, 2023	655.00	583.50	605.95	3,66,86,011	18662.45	18042.40	18534.40	
June, 2023	731.90	588.10	696.80	5,76,09,402	19201.70	18464.55	19189.05	
July, 2023	782.00	683.95	731.55	2,73,53,396	19991.85	19234.40	19753.80	
August, 2023	818.00	706.00	774.65	3,21,10,410	19795.60	19223.65	19253.80	
September, 2023	814.90	725.15	765.25	1,99,48,121	20222.45	19255.70	19638.30	
October, 2023	777.00	661.30	700.70	3,65,94,345	19849.75	18837.85	19079.60	
November, 2023	846.50	690.60	833.05	2,38,74,429	20158.70	18973.70	20133.15	
December, 2023	891.00	725.25	794.65	2,69,45,221	21801.45	20183.70	21731.40	
January, 2024	1045.30	767.25	1002.40	3,36,08,677	22124.15	21137.20	21725.70	
February, 2024	1180.00	852.00	1167.40	5,18,81,190	22297.50	21530.20	21982.80	
March, 2024	1210.95	1035.05	1124.25	3,61,29,864	22526.60	21710.20	22326.90	

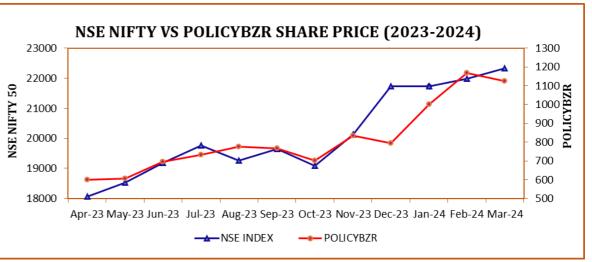
Performance of the Company's Share Price as compared to BSE Sensex and NSE Nifty

Company's Share price as compared to BSE Sensex



Note: Above chart is based on the closing price of Policybzr and BSE Sensex as at the last trading day of the corresponding month.

Company's Share price as compared to NSE NIFTY



corresponding month. Source: NSE website

#### **Registrar and Share Transfer Agent**

Link Intime India Private Limited is the Registrar and Share Transfer Agent (RTA) of the company in respect of Equity Shares. All work related to shares registry is handled by the Registrar & Share Transfer Agent. Members are requested to correspond with the Company's Registrar and Transfer Agents - Link Intime India Private Limited quoting their Folio No./DP ID & Client ID at the following addresses:

M/s. Link Intime India Private Limited C-101, 247 Park, L B S Marg, Vikhroli (West), Mumbai – 400 083. Tel. No. (022) 4918 6000/49186270 E-mail: policybazaar.ipo@linkintime.co.in Website: www.linkintime.co.in

#### **Regional Office Address of RTA**

Link Intime India Private Limited Noble Heights, 1st Floor, Plot No. NH 2, LSC, C-1 Block, Near Savitri Market, Janakpuri, New Delhi-110058 Tel. No. (011) 49411000 Website: www.linkintime.co.in

#### Share Transfer System

Effective from April 1, 2019, SEBI has mandated that shares can be transferred only in dematerialised form. Hence, no transfer of shares in physical form can be lodged by the shareholders. As at March 31, 2024, the entire equity shares of the Company are in dematerialized form.

#### Nomination facility

Members are allowed to nominate any person to whom they desire to have the shares transmitted in the event of death. Members desirous of availing this facility may submit the prescribed documents to the RTA.

#### Distribution of Shareholding by size as on March 31, 2024

Sl. No	No of Shares			No of Shareholders	Percentage of Shareholders	No. of Shares	Percentage of total Shares
1	1	to	500	150014	97.4054	4594131	1.0182
2	501	to	1000	1669	1.0837	1211700	0.2685
3	1001	to	2000	795	0.5162	1157434	0.2565
4	2001	to	3000	297	0.1928	732524	0.1623
5	3001	to	4000	155	0.1006	553091	0.1226
6	4001	to	5000	101	0.0656	467550	0.1036
7	5001	to	10000	185	0.1201	1344424	0.2980
8	10001	to	*******	794	0.5156	441142610	97.7702
			Total	154010	100	451203464	100

Note: Above chart is based on the closing price of Policybzr and NSE NIFTY 50 as at the last trading day of the

## Top Ten Shareholders of the Company on March 31, 2024

Sr. No	Shareholder's Name	Shares	Percentage
1	Makesense Technologies Ltd	59890000	13.2734
2	Tencent Cloud Europe B.V.	28248750	6.2608
3	New World Fund Inc	26558966	5.8863
4	Yashish Dahiya	20896378	4.6313
5	Diphda Internet Services Limited	18880000	4.1844
6	Smallcap World Fund Inc	9122194	2.0217
7	Startup Investments (Holding) Limited	8662500	1.9199
8	Hdfc Mutual Funds	8592028	1.9042
9	Max Life Insurance Company Limited	7803135	1.7294
10	Axis Mutual Funds	7692058	1.7048

### Category-wise Shareholding as on March 31, 2024 of Equity Shares

Sl No	Category	Total Shares	Total Percent
1	Clearing Members	2639	0.0006
2	Other Bodies Corporate	90896744	20.1454
3	Foreign Company	4460091	0.9885
4	Financial Institutions	18181	0.004
5	Hindu Undivided Family	332043	0.0736
6	Mutual Funds	47909516	10.6182
7	Foreign Nationals	16	0.0000
8	Non Resident Indians	5909316	1.3097
9	Non Resident (Non Repatriable)	1522442	0.3374
10	Public	50567889	11.2073
11	Trusts	3044	0.0007
12	Insurance Companies	18140787	4.0205
13	Body Corporate - Ltd Liability Partnership	979243	0.217
14	Foreign Direct Investment	34210754	7.5821
15	Foreign Portfolio Investors (Corporate) – I	181995380	40.3355
16	Provident Funds/ Pension Funds	915125	0.2028
17	NBFCs registered with RBI	476258	0.1056
18	Alternate Investment Funds – II	1612045	0.3573
19	Alternate Investment Funds – III	6518531	1.4447
20	Foreign Portfolio Investors (Individual) – II	4200	0.0009
21	Foreign Portfolio Investors (Corporate) – II	4729220	1.0481
	TOTAL :	451203464	100.00

Shareholding Pattern as on March 31, 2024

Category code	Number of Shares	Number of Shareholders	Number of Shares	Percentage of Shareholding
А	Promoter & Promoter Group	0	0	0
В	Public	152152	448562206	99.4146
	Institutions (Domestic)			
	Mutual Funds	27	47909516	10.6182
	Alternate Investment Funds	24	8130576	1.8020
B1)	Insurance Companies	11	18140787	4.0205
	Provident Funds/ Pension Funds	1	915125	0.2028
	NBFCs registered with RBI	5	476258	0.1056
	Other Financial Institutions	1	18181	0.0040
	Institutions (Foreign)			
B2)	Foreign Direct Investment	2	34210754	7.5822
	Foreign Portfolio Investors	412	186728800	41.3846
	Central Government/ State Government(s)	0	0	0
B3)	Central Government / President of India	0	0	0
	Shareholding by Companies or Bodies Corporate where Central / State Government is a promoter	0	0	0
	Non-Institutions			
	Directors and their relatives	4	28805956	6.3842
	Key Managerial Personnel	2	67743	0.0150
	Resident Individuals holding nominal share capital up to Rs. 2 lakhs	146033	13454053	2.9818
B4)	Resident individual holding nominal share capital in excess of Rs. 2 lakhs.	39	10866548	2.4083
	Non Resident Indians (NRIs)	2185	2164089	0.4796
	Foreign Nationals	1	16	0.0000
	Foreign Companies	3	4460091	0.9885
	Bodies Corporate	499	90896744	20.1454
	Others (Clearing Members, HUF, LLP, Trusts)	2903	1316969	0.2919
	Total B1+B2+B3+B4	152152	448562206	99.4146
с	Non Promoter Non Public Shareholding			
C1)	Custodian/DR Holder	0	0	0
C2)	Employee Benefit Trust	1	2641258	0.5854
Total C1+C2	2	1	2641258	0.5854
Total (A+B+		1,52,153	45,12,03,464	100

### Dematerialisation of Shares and liquidity

The shares of the Company are tradable compulsorily in demat form and are available for trading in the depository systems of both National Securities Depository Ltd. (NSDL) & Central Depository Services (India) Ltd. (CDSL). As on March 31, 2024, 100% of the Company's total paid-up share capital was held in dematerialized form.

The International Securities Identification Number respective plans, the Company allots shares from time to (ISIN) allotted to the Company's Equity Shares is INE417T01026. The Company's shares are actively traded on both the exchanges i.e. BSE Ltd. and National The Company has not issued any ADRs, GDRs or any other convertible instruments. Stock Exchange of India Ltd.

# STATUTORY REPORTS

Outstanding GDRs /ADRs /Warrants or any Convertible instruments, conversion date and likely impact on equity

Stock options have been granted by the Company to its employees and those of its subsidiaries under various employee stock option plans. In compliance with SEBI (Share Based Employee Benefits) Regulations, 2014 and SEBI (Share Based Employee Benefits and Sweat Equity) Regulations, 2021 and in terms and conditions of the time, upon the employees exercising their vested options.

#### **Plant Location**

The Company does not have any manufacturing or processing plants. The Registered Office of the Company is located at Plot No. 119, Sector-44, Gurugram-122001, Haryana.

#### Address for Correspondence:

Registered Office: Plot No. 119, Sector-44, Gurugram-122001, Haryana Telephone. No: 0124 – 4562907 Website: www.pbfintech.in E-mail: cosec@policybazaar.com

**Company Secretary & Compliance Officer** Mr. Bhasker Joshi, is the Compliance Officer as per Regulation 6 of the Listing Regulations and Investors' complaint may also be addressed to him at the following address: **PB** Fintech Limited Address: Plot No.119, Sector-44, Gurugram-122001, Haryana Ph. No: 0124 - 4562907 Email: complianceofficer@pbfintech.in

#### **Registrar and Share Transfer Agents**

M/s. Link Intime India Private Limited C-101, 247 Park, L.B.S Marg, Vikhroli (West), Mumbai - 400 083. Tel. No. (022) 4918 6000/49186270 E-mail: policybazaar.ipo@linkintime.co.in Website: www.linkintime.co.in

#### **Credit Rating**

During the financial year under review, the Company did not have any debt, hence no credit rating has been obtained.

#### OTHER DISCLOSURES

### **Materially Significant Related Party Transaction**

During the year under review, the Company had no materially significant related party transaction,

which is considered to have potential conflict with the interests of the Company at large. Transactions with related parties are disclosed in Note No. 28 to the Standalone Audited Financial Statements. The Company has formulated a policy on Related Party Transactions and its materiality. The said policy is also available on the website of the Company at https://www.pbfintech.in/pdf/policy-on-related-partytransactions-and-its-materiality-PB-Fintech.pdf?v=2

#### Details of non-compliance by the listed entity

The Company has complied with the requirements of regulatory authorities. No penalties/strictures were imposed on the Company by Stock Exchanges or SEBI or any statutory authority for non-compliance on any matter related to capital market during the last three years.

#### Whistle Blower Mechanism

In accordance with the provisions of Section 177(9) & (10) of the Act and Regulation 22 of the Listing Regulations, the Company has in place a Vigil Mechanism and a Whistle Blower Policy which provides a formal mechanism for all Directors and employees of the Company to reach out to the compliance officer at complianceofficer@ pbfintech.in or the Chairman of Audit Committee and make protective disclosures about unethical activity or conduct, actual or suspected fraud or violation of the Company's Code of Conduct or Ethics policy. The Company affirms that no director or employee of the Company has been denied access to the Audit Committee Chairperson. Kindly refer to the Company's website https://www.pbfintech.in/pdf/whistle-blower-policypbfintech.pdf for the detailed Whistle-Blower Policy of Company.

#### Compliance with all mandatory requirements

The Company has complied with the Corporate Governance requirements specified in Regulation 17 to 27 and Regulation 46(2) (b) to (i) of Listing Regulations for the Financial Year 2023-24:

Sr. No	Particulars	SEBI Regulation	Brief Descriptions of the Compliances	Compliance Status (Yes/ No/ N.A.)
1	Board of Directors 17(1), 17(1A) 17(1C)17(1D) & Composition of Board 17(1E)		Composition of Board	Yes
		17(2) Meeting of Board of Directors		Yes
		17(2A)	Quorum of Board Meeting	Yes
		17(3)	Review of Compliance Reports	
		17(4) Plans for orderly succession for Appointments		Yes
		17(5)	Code of Conduct	Yes
		Fees/Compensation to the Non-Executive Directors       17(6)     Minimum Information to be placed before the Board		Yes
				Yes
		17(8)	Compliance Certificate	Yes
		17(9)	Risk Assessment and Management	Yes
	17(10)Performance Evaluation of Independent Directors17(11)Recommendation of Board		Yes	
			Yes	
		17(A)	Maximum number of Directorships	Yes

Sr. No	Particulars	SEBI Regulation
2	Audit Committee	18(1)
		18(2)
		18(3)
3	Nomination and Remuneration	19(1) and (2)
	Committee	19(2A)
		19(3)
		19(3A)
		19(4)
4	Stakeholders' Relationship	20(1), 20(2)
	Committee	and 20(2A)
		20(3)
		20(3A)
		20(4)
5	Risk Management Committee	21(1), 21(2),21(3),
		21(3A)
		21(3B) 21(3C)
		21(4)
6	Vigil Mechanism	22
7	7 Related Party Transactions	23(1)
	Transactions	23(2)
		23(3)
		23(4)
		23(9)
8	Corporate governance requirements with respect to	24(1)
	Subsidiaries of the Company	24(2), (3), (4), (5) and (6)
9	Secretarial Audit	24A

# STATUTORY REPORTS

Brief Descriptions of the Compliances	Compliance Status (Yes/ No/ N.A.)
Composition of Audit Committee Presence of the Chairman of the Committee at the Annual General Meeting	Yes
Meeting of Audit Committee	Yes
Role of the Committee and Review of information by the Committee	Yes
Composition of Nomination and Remuneration Committee	Yes
Quorum of Nomination and Remuneration Committee Meeting	Yes
Presence of the Chairman of the Committee at the Annual General Meeting	Yes
Meetings	Yes
Role of the Committee	Yes
Composition of Stakeholders	Yes
Relationship Committee	
Presence of the Chairman of the Committee at the Annual General Meeting	Yes
Meetings	Yes
Role of the Committee	Yes
Composition of Risk Management Committee	Yes
Meeting	Yes
Quorum of Meeting & Gap between the meetings	Yes
Role of the Committee	Yes
Formulation of Vigil Mechanism for Directors and Employee	Yes
Policy for Related Party Transactions	Yes
Prior approval of Audit Committee for all Related Party Transactions	Yes
Omnibus approval of Audit Committee for Related Party Transactions and review of transaction by the Committee	Yes
Approval for Material Related Party Transactions	N.A
Disclosure of related party transactions on consolidated basis	Yes
Composition of Board of Directors of Unlisted Material Subsidiary	Yes
Other Corporate Governance requirements with respect to Subsidiary including Material Subsidiary of Company	Yes
Secretarial Audit of Company, Obtaining Annual Secretarial Compliance Report and Secretarial Audit Report to be Annexed with Annual Report	Yes

Sr. No	Particulars	SEBI Regulation	Brief Descriptions of the Compliances	Compliance Status (Yes/ No/ N.A.)
10	Obligations with respect to	25(1)	No Alternate Director for Independent Directors	Yes
	Independent	25(2)	Maximum Directorship and Tenure	Yes
Directors		25(3)	Meeting of Independent Directors	Yes
		25(4)	Agenda for meeting of Independent Directors	Yes
		25(6)	Replacement of Independent Director upon Resignation / Removal	N.A
		25(7)	Familiarization of Independent Directors	Yes
		25(8) and (9)	Declaration of Independence by Independent Directors and Board to take note of such declaration	Yes
		25(10)	D and O Insurance for Independent Directors	Yes
11	Obligations with respect to employees	26(1) and (2)	Memberships & Chairmanship in Committees	Yes
	including senior management, key managerial persons,	26(3)	Affirmation with compliance to Code of Conduct from members of Board of Directors and Senior Management Personnel	Yes
Directors and promoters		26(4)	Disclosure of Shareholding by Non- Executive Directors	Yes
		26(5)	Disclosures by Senior Management about Potential conflicts of Interest	Yes
		26(6)	No employee including key managerial personnel or Director or promoter shall enter into any agreement for himself / herself or on behalf of any other person, with any shareholder or any other third party with regard to compensation or profit sharing in connection with dealings in the securities of such Company	Yes
12	Other Corporate Governance Requirements	27(2)	Filing of Quarterly Compliance Report on Corporate Governance	Yes
13	Disclosures on Website of the	46(2)(b)	Terms and Conditions of Appointment of Independent Directors	Yes
	Company	46(2)(c)	Composition of various Committees of Board of Directors	Yes
		46(2)(d)	Code of Conduct of Board of Directors and Senior Managerial Personnel	Yes
		46(2)(e)	Details of establishment of Vigil Mechanism / Whistle Blower Policy	Yes
		46(2)(f)	Criteria of making payments to Non- Executive Directors	Yes
		46(2)(g)	Policy on dealing with Related Party Transactions	Yes
46(2)(h)		46(2)(h)	Policy for determining Material Subsidiaries	Yes
		46(2)(i)	Details of familiarisation programmes imparted to Independent Directors	Yes

In addition, the Company also strives to adhere and Policy on Material Subsidiary comply with the following discretionary requirements specified under Regulation 27(1) and Part E of the Schedule II of the Listing Regulations, to the extent applicable:

Modified opinion in Audit Report: Company's financial statements have unmodified audit opinions.

Reporting of Internal Auditor: The Internal Auditor of the company reports to the Audit Committee.

The Company has formulated a policy for determining of 'material' Subsidiary and is available on website of the Company at https://www.pbfintech.in/pdf/Policyfor-Determining-Material-Subsidiaries.pdf.

#### Disclosures with respect to demat suspense account/ unclaimed suspense account

aggregate number of shareholders and the outstanding shares in the suspense account lying at the beginning of the year: NIL

- ii. number of shareholders who approached listed entity for transfer of shares from suspense account during the year: NIL
- iii. number of shareholders to whom shares were transferred from suspense account during the year: NII.
- iv. aggregate number of shareholders and the outstanding shares in the suspense account lying at the end of the year: NIL
- v. that the voting rights on these shares shall remain frozen till the rightful owner of such shares claims the shares: N.A.

During the year under review, there are no such cases Commodity price risk or foreign exchange risk and where the recommendation of any Committee of hedging activities. Board, have not been accepted by the Board, which is mandatorily required to be accepted as per the law. The Company is not dealing in commodity and Foreign

Exchange hence there is no risk related to commodity price or Foreign Exchange and hedging activities.

Details of Utilisation of funds raised through preferential Allotment or qualified institutions placement

During the year under review, M/s Price Waterhouse, Chartered accountants, LLP (Firm Registration No. 012754N), Statutory Auditors of the Company completed their second term of appointment which was upto the conclusion of 15th Annual General Meeting. Accordingly, M/s Walker Chandiok & Co LLP, Chartered Accountants (Firm Registration No. 001076N/N500013), were appointed as the Statutory Auditors of Company in the 15th Annual General Meeting of the Company held on September 23, 2023, in place of M/s. Price Waterhouse Chartered Accountants LLP, existing retiring auditors, to hold office from the conclusion of the 15th Annual General Meeting until the conclusion of 20th Annual General Meeting of the Company.

During the year under review, the Company has not raised any funds through preferential Allotment or qualified institutions placement. Details of deviation(s) or variation(s) on utilisation of funds/proceeds raised through Initial Public Offering (IPO) There were no instances of deviation(s) or variation(s) in the utilization of proceeds as mentioned in the objects stated in the Prospectus, in respect of the IPO of the Company.

Details of Total Fess paid to Statutory Auditors during FY 2023-24

			(Rs. In Lakhs)
Particulars	By the Company	By Subsidiaries*	Total Amount
Audit Fees	27	45	72
Tax audit fee	1	2	3
Limited Review	22	-	22
Certification/others	6	10	16
Out of pocket expenses	5	4	9
Total	61	61	122

\*It includes the amount of total fees paid by Policybazaar Insurance Brokers Private Limited and Paisabazaar Marketing and Consulting Private Limited, wholly owned material subsidiaries of the Company.

#### Prevention, Prohibition and Redressal of Sexual Harassment of Women at Workplace

The Company has Internal Complaints Committee (ICC), in line with the requirements of the Sexual Harassment of Women at Workplace (Prevention, Prohibition and Redressal) Act, 2013 as on 31.03.2024. All female employees are covered under the Policy. The Company prohibits any form of sexual harassment and any such incidence is immediately investigated and appropriate action taken in the matter against the offending employee(s) based on the nature and the seriousness of the offence.

The Company has in place, a corporate policy on Prevention, Prohibition and Redressal of Sexual Harassment of Women at Workplace and matters

# **Certification from Company Secretary in Practice**

The Company has also obtained a certificate from Practicing Company Secretary, Mr. Dhananjay Shukla proprietor of M/s. Dhananjay Shukla & Associates, Company Secretaries, that none of the Director on the Board of the Company have been debarred or disqualified from being appointed or continuing as Directors of Companies by the Securities and Exchange Board of India, Ministry of Corporate Affairs or any such other Statutory Authority and the same is annexed to this Report as Annexure A.

#### **Recommendation of Committee**

Total fees for all services paid by the Company and its subsidiaries, on a consolidated basis, to the statutory auditor and all entities in the network firm/network entity of which the statutory auditor is a part

1), t 1 e	connected therewith or incidental theret the aspects as contained under 'The Sexua of Women at Workplace (Prevention and Redressal) Act, 2013 and Rules mad Further, disclosures required in relation Harassment of Women at Workplace Prohibition and Redressal) Act, 2013 are a	al Harassment b, Prohibition le thereunder. to the Sexual (Prevention,
1 e	Particulars Number of cases	Number of cases
f	Complaints filed during the financial year	Nil

n	Complaints pending as on end of the
1	financial year

financial year

Complaints disposed of during the

Nil

Nil

#### Disclosure of Loans and advances

During the year under review, the Company and/ or its subsidiaries have not given any Loans and advances, whether directly or indirectly to firms/ companies in which any of the Director is interested.

#### Disclosure of agreements, if any, binding the Company

During the FY 2023-24, no agreements were entered requiring a disclosure under Clause 5A to para A of part A of Schedule III of Listing Regulations.

#### Code of Conduct for Prevention of Insider Trading

In accordance with the Securities and Exchange Board of India (Prohibition of Insider Trading) Regulations, 2015, ('SEBI Insider Trading Regulations') the Board of Directors of the Company has adopted the Code of Conduct to Regulate, Monitor and Report Trading by Insider and Code of Practices and Procedures for fair disclosure of Unpublished Price Sensitive Information (UPSI) as per the SEBI Insider Trading Regulations. The Code is designed to maintain the highest ethical standard. The Code is applicable to Designated Persons and their immediate relatives.

All the Directors, employees and third parties such as auditors, consultants etc. who could have access to the UPSI of the Company are governed by this Insider Trading Code. The trading window was closed during the time of declaration of results and occurrence of any material events as per the Insider Trading Code. Mr. Bhasker Joshi, Company Secretary and Compliance Officer is responsible for setting forth procedures and implementation of the Insider Trading Code for trading in the Company's securities.

#### **Reconciliation of Share Capital Audit Report**

With a view to reconcile the total admitted capital with NSDL, CDSL and those held in physical form, with the total issued, paid-up and listed capital of the Company. as mandated by Clause 76(1) of SEBI (Depositories and Participants) Regulations, 2018, an audit of the share capital of the Company is conducted by a Practising Company Secretary for each calendar quarter. The Reconciliation of Share Capital Audit Report of the Practising Company Secretary, inter-alia, confirms that the Register of Members is duly updated and that demat/remat requests were duly confirmed to the depositories within the stipulated time. The Report also covers details of changes in the share capital during each quarter. The Report is disseminated on BSE and NSE and is also placed at meetings of the Board of Directors and the Stakeholders' Relationship Committee of the Company.

#### Directors and Officers Liability Insurance (D&O Insurance)

with Regulation 25(10) of the Listing Regulations, the Company has taken a Directors and Officers Liability Insurance (D&O) from TATA AIG General Insurance Company Limited on behalf of Directors of the Company respect of any negligence, default, misfeasance, breach in relation to the Company.

#### **Compliance Related to Subsidiary Companies**

During the FY 2023-24, as per the provisions of Regulation 16 and 24(1) of the Listing Regulations, Mr. Kaushik Dutta and Mrs. Veena Vikas Mankar, continue to be the Independent Directors on the Board of Paisabazaar Marketing and Consulting Private Limited and Ms. Lilian Jessie Paul, continue to be the Independent Director on the board of Policybazaar Insurance Brokers Private Limited, which are Material Unlisted Subsidiary Companies.

The Company adopted a Policy for Determining Material Subsidiaries of the Company, pursuant to Regulation 16(1)(c) of the SEBI Listing Regulations. This policy is available on the Company's website at https://www.pbfintech.in/pdf/Policy-for-Determining-Material-Subsidiaries.pdf pursuant to Regulation 46(2) of the Listing Regulations.

The minutes of meeting of Board of Directors of unlisted subsidiary companies are placed before the Board of Directors of the Company. The performance of its subsidiaries is also reviewed by the Board periodically. The Company is compliant with other requirements under Regulation 24 of the Listing Regulations with regard to its subsidiary companies.

#### Details of material subsidiaries

Name: Policybazaar Insurance Brokers Private Limited Date and place of incorporation: 25/09/2014 and Gurugram

Statutory Auditor and its date of appointment: M/s Price Waterhouse, Chartered accountants, LLP (Firm Registration No. 012754N), were appointed as Statutory Auditors of the Company for the period of five years from the conclusion of the Annual General Meeting (AGM) of the Company held on September 22, 2020 till the conclusion of Annual General Meeting of the Company to be held in the year 2025. However, the said auditors vide their letter dated October 20, 2023, have tendered their resignation as Statutory Auditor of the company with effect from October 20, 2023. The resignation of PwC has been on account of their rotation at PB Fintech Limited, holding company at its Annual General Meeting held on September 23, 2023 on completion of their second term of 5 years.

Accordingly, M/s Walker Chandiok & Co LLP, Chartered Accountants (Firm Registration No. 001076N/N500013), were appointed as the Statutory Auditors of Company w.e.f. October 23, 2023 to fill up the casual vacancy caused due to resignation of M/s. Price Waterhouse Chartered Accountants LLP. Further, M/s Walker Chandiok & Co LLP, Statutory Auditors shall hold office upto the conclusion of next Annual General Meeting of the Company and conduct Statutory Audit for the Financial Year ending on March 31, 2024.

As per the provisions of the Act and in compliance Further, the Board of Directors in their meeting held on August 05, 2024 have recommended the appointment of M/s Walker Chandiok & Co LLP, Chartered Accountants as Statutory Auditors of the Company for the period of 5 years to hold office from the conclusion of the for indemnifying any of them against any liability in tenth (10th) Annual General Meeting to be held in the year 2024 until the conclusion of the fourteenth (14th) of duty or breach of trust for which they may be guilty Annual General Meeting of the Company to be held in the year 2029.

Name: Paisabazaar Marketing and Consulting Private Limited

Date and place of incorporation: 15/12/2011 and Gurugram

Statutory Auditor and its date of appointment: M/s Price Waterhouse, Chartered accountants, LLP (Firm Registration No. 012754N), were appointed as Statutory Auditors of the Company from the conclusion of the 09th Annual General Meeting (AGM) of the Company held on September 22, 2020 till the conclusion of 14th AGM of the Company to be held in the year 2025. However, the said auditors vide their letter dated October 20, 2023, have tendered their resignation as Statutory Auditor of the company with effect from October 20, 2023. The resignation of PwC has been on account of their rotation at PB Fintech Limited, holding company at its Annual General Meeting held on September 23, 2023 on completion of their second term of 5 years.

Accordingly, M/s Walker Chandiok & Co LLP, Chartered Accountants (Firm Registration No. 001076N/N500013), were appointed as the Statutory Auditors of Company w.e.f. October 23, 2023 to fill up the casual vacancy caused due to resignation of M/s. Price Waterhouse Chartered Accountants LLP. Further, M/s Walker Chandiok & Co LLP, Statutory Auditors shall hold office upto the conclusion of next Annual General Meeting of the Company and conduct Statutory Audit for the Financial Year ending on March 31, 2024.

Further, the Board of Directors in their meeting held on August 06, 2024 have recommended the appointment of M/s Walker Chandiok & Co LLP, Chartered Accountants as Statutory Auditors of the Company for the period of 5 years to hold office from the conclusion of the thirteenth (13th) Annual General Meeting to be held in the year 2024 until the conclusion of the seventeenth (17th) Annual General Meeting of the Company to be held in the year 2029.

#### Compliance with the requirements of Corporate Governance

During the financial year under review, the Company is in compliance with the requirements of corporate governance and disclosures with respect to compliance

"It is hereby declared that the Company has obtained from all members of the Board and senior management of regulation 17 to 27 and clause (b) to (i) of subpersonnel affirmation that they have complied with the regulation (2) of regulation 46 of Listing Regulations. code of conduct for directors and senior management of Further, there have been no instances of non compliance the Company for the financial year 2023-24."

# of any requirement of Corporate Governance Report of sub-paras (2) to (10) of Para C of Schedule V of Listing Regulations.

### **Compliance Certificate for the Corporate Governance**

The Company has obtained certificate affirming the Compliances of conditions of Corporate Governance from Mr. Dhananjay Shukla proprietor of, M/s. Dhananjay Shukla & Associates, Company Secretaries which is forming part of this report as **Annexure B**. He has confirmed that the Company has complied with the conditions of Corporate Governance as prescribed under Listing Regulations.

### **CEO/CFO** Certification

In terms of Regulation 17(8) of the Listing Regulations, the Chief Executive Officer, Executive Vice Chairman & Whole Time Director and the Chief Financial Officer of the Company have given compliance certificate, stating therein the matter prescribed under Part B of Schedule II of the said regulations. Copy of the Certificate is enclosed with the report as per Annexure C.

In terms of Regulation 33(2)(a) of Listing Regulations, the Chief Executive Officer, Executive Vice Chairman & Whole Time Director and the Chief Financial Officer have also certified that the quarterly financial results do not contain any false or misleading statement or figures and do not omit any material fact which may make the statements or figures contained therein misleading while placing the final results before the board.

### Code of Conduct

The Company has adopted the code of conduct for the board of directors and senior management personnel. The code has been circulated to all the members of the Board and senior management and the same has been put on the Company's website (www.pbfintech.in). The Board members and senior management have affirmed

their compliance with the code and a declaration signed by the Mr. Yashish Dahiya, Chairman, Executive Director & CEO of the Company is given below:

# Annexure A

# **Certificate of Non-Disgualification of Directors**

(Pursuant to Regulation 34(3) and Schedule V, Para C, Clause (10)(i) of the SEBI (Listing Obligations and Disclosure Requirements) Regulations, 2015

#### To **PB** Fintech Limited (CIN: L51909HR2008PLC037998) Regd. Office : Plot No.119, Sector-44, Gurgaon-122001

We have examined the relevant registers, records, forms, returns and disclosures received from the Directors of the PB Fintech Limited (hereinafter referred as the "company"), as produced before us by the company for the purpose of issuing this certificate, in accordance with sub clause (i) of clause 10 of Para C of Schedule V explanations furnished to us by the Company, its of the Securities and Exchange Board of India (Listing officers and Authorized Representatives, we hereby Obligations and Disclosure Requirements) Regulation 2015.

Ensuring the eligibility for the appointment or continuity of every Director on the Board is the primary responsibility of the Management of the company. Our responsibility is to express an opinion on the

disqualification of the Directors of the company as mentioned hereunder. This certificate is neither an assurances as to the future viability of the Company nor as to the efficiency or effectiveness with which the Management has conducted the affairs of the Company

In our opinion and to the best of our information and according to the verification, including Director Identification Number (DIN) status at the portal of the www.mca.gov.in, as considered necessary and certify that none of the Directors on the Board of the Company as stated below for the Financial Year ending on 31st March 2024 have been debarred or disqualified from being appointed or continuing as Directors of companies by the Securities and Exchange Board of India (SEBI), Ministry of Corporate Affairs (MCA) or any such other Statutory Authority.

### Details of Directors as on 31st March 2024

S.No.	Name of the Director	DIN	Date of appointment in the Company*
1.	Mr. Yashish Dahiya, Chairman and CEO	00706336	5 <sup>th</sup> July 2021
2.	Mr. Alok Bansal, Executive Vice Chairman & Whole Time Director	01653526	20 <sup>th</sup> August 2017
3.	Mr. Sarbvir Singh, Executive Director (Designated as Joint Group CEO w.e.f. 26th August 2023)	00509959	5 <sup>th</sup> June 2020
4.	Ms. Kitty Agarwal, Nominee Director	07624308	7 <sup>th</sup> February 2018
5.	Mrs. Veena Vikas Mankar, Independent Director	00004168	19 <sup>th</sup> June 2021
6.	Mr. Gopalan Sriniwasan, Independent Director	01876234	19 <sup>th</sup> June 2021
7.	Mr. Nilesh Bhasker Sathe, Independent Director	02372576	19 <sup>th</sup> June 2021
8.	Mr. Lilian Jessie Paul, Independent Director	02864506	19 <sup>th</sup> June 2021
9.	Mr. Kaushik Dutta, Independent Director	03328890	19 <sup>th</sup> June 2021

\*The date of appointment is as per the date of appointment data available on the website of MCA under the Authorized Signatory details of the company.

For Dhananjay Shukla & Associates **Company Secretaries** 

**Dhananjay Shukla** Proprietor FCS-5886, CP No. 8271 Peer Review No.2057/2022 UDIN: F005886F000300290

Date: 07 May 2024 Place: Gurugram

# **Annexure B**

# **Certificate on Corporate Governance**

To. The Members of **PB** Fintech Limited (CIN: L51909HR2008PLC037998) Regd. Office: Plot No.119, Sector-44, Gurgaon, Haryana-122001

We have examined the compliance of conditions of Corporate Governance by PB Fintech Limited We further state that such compliance is neither an (hereinafter to be referred as 'the Company'), for the year ended 31st March 2024 as per Regulations 17 to 27, assurances as to the future viability of the Company nor as to the efficiency or effectiveness with which the Regulation 46 and Paragraphs C, D and E of Schedule V Management has conducted the affairs of the Company. of the Securities and Exchange Board of India (Listing For Dhananjay Shukla & Associates Obligations and Disclosure Requirements) Regulations, **Company Secretaries** 2015 ('Listing Regulations').

The compliance of conditions of Corporate Governance is the responsibility of the Management. Our examination was limited to the procedures and implementation thereof adopted by the Company for ensuring the compliance of the conditions of the Corporate Governance. It is neither an audit nor an expression of opinion on the financial statements of the Company.

# STATUTORY REPORTS

In our opinion and to the best of our information and according to the explanations given to us, we certify that the Company has complied with the conditions of Corporate Governance as specified in the Regulations 17 to 27, Regulation 46 and Paragraphs C, D and E of Schedule V of the of the Listing Regulations, as applicable.

- Dhananjay Shukla
- Proprietor
- FCS-5886, CP No. 8271
- Peer Review No.2057/2022
- UDIN: F005886F000300224
- Date: 07 May 2024 Place: Gurugram

# **Annexure-C**

# CEO/CFO Certificate Pursuant to Regulation 17(8) of the SEBI Listing Obligations and Disclosure Requirements Regulations, 2015

We, Mr. Yashish Dahiya, Chairman, Executive Director & CEO and Mr. Mandeep Mehta, CFO of PB Fintech Limited, do hereby certify to the Board that: -

- (a) We have reviewed the Financial Statements and the Cash Flow Statement for the year ended March 31, 2024 and that to the best of our knowledge and belief: -
  - (i) the said statements do not contain any materially untrue statements or omit any material fact, or contain statements that might be misleading; and
  - (ii) the said statements together present a true and fair view of the Company's affairs and are in compliance with existing accounting standards, applicable laws and regulations.
- (b) There are, to the best of our knowledge and belief, no transactions entered into by the Company during the year which are fraudulent, illegal or violative of the Company's code of conduct.
- (c) We accept responsibility for establishing and

### **For PB Fintech Limited**

Sd/-Yashish Dahiya (Chairman, Executive Director & CEO)

Date: August 14, 2024 Place: Gurugram maintaining internal controls for financial reporting and that we have evaluated the effectiveness of the internal control systems of the Company pertaining to financial reporting and have disclosed to the Auditors and the Audit Committee, deficiencies in the design or operation of such internal controls, if any, of which we are aware and the steps we have taken or propose to take to rectify these deficiencies.

- (d) We have indicated to the Auditors and the Audit Committee: -
- (i) significant changes in internal control over financial reporting during the year, if any;
- (ii) significant changes in accounting policies during the year, if any, and that the same have been disclosed in the notes to the financial statements; and
- (iii)instances of significant fraud of which we have become aware and the involvement therein, if any, of the management or an employee having a significant role in the Company's internal control system over financial reporting.

Sd/-Mandeep Mehta (CFO)



**Financial Statements** 

# **Independent Auditor's Report**

### To the Members of PB Fintech Limited

# Report on the Audit of the Consolidated **Financial Statements**

#### Opinion

- 1. We have audited the accompanying consolidated financial statements of PB Fintech Limited ('the Holding Company') and its subsidiaries (the Holding Company and its subsidiaries together referred to as 'the Group') and its associates, as listed in Annexure I, which comprise the Consolidated Balance Sheet as at March 31, 2024, the Consolidated Statement of Profit and Loss (including Other Comprehensive Income), the Consolidated Cash Flow Statement and the Consolidated Statement of Changes in Equity for the year then ended, and notes to the consolidated financial statements, including a material accounting policy information and other explanatory information.
- 2. In our opinion and to the best of our information and according to the explanations given to us and based on the consideration of the reports of the other auditors on separate financial statements and on the other financial information of the subsidiaries and associates, the aforesaid consolidated financial statements give the information required by the Companies Act, 2013 ('the Act') in the manner so required and give a true and fair view in conformity with the Indian Accounting Standards ('Ind AS') specified under section 133 of the Act, read with the Companies (Indian Accounting Standards) Rules, 2015, and other accounting principles generally accepted in India of the consolidated state of affairs of the Group and its associates, as at March 31, 2024 and their consolidated profit (including other comprehensive income), consolidated cash flows and the consolidated changes in equity for the year ended on that date.

### **Basis for Opinion**

3. We conducted our audit in accordance with the Standards on Auditing specified under section 143(10) of the Act. Our responsibilities under those standards are further described in the Auditor's Responsibilities for the Audit of the Consolidated Financial Statements section of our report. We are independent of the Group and its associates in accordance with the Code of Ethics issued by the Institute of Chartered Accountants of India ('ICAI') together with the ethical requirements that are relevant to our audit of the consolidated financial

statements under the provisions of the Act and the rules thereunder, and we have fulfilled our other ethical responsibilities in accordance with these requirements and the Code of Ethics. We believe that the audit evidence we have obtained together with the audit evidence obtained by the other auditors in terms of their reports referred to in paragraph 16 of the Other Matters section below, is sufficient and appropriate to provide a basis for our opinion.

# Emphasis of Matter-Inspection by Insurance Regulatory and Development Authority of India

4. In relation to the matter described in Note 36 to the consolidated financial statements and the following Emphasis of Matter paragraph included in audit report of the financial statement of Policybazaar Insurance Brokers Private Limited, a wholly owned subsidiary of the Holding Company, audited by us, vide our audit report dated May 07, 2024 which is reproduced by us as under:

We draw attention to Note 36 to the consolidated financial statements, regarding management assessment with respect to inspections of the books of accounts and records of Policy bazaar Insurance Brokers Private Limited (a wholly owned subsidiary of the Holding Company or "Policybazaar"), carried out by the Insurance Regulatory and Development Authority of India ('IRDAI') to examine compliance with relevant laws and regulations for various financial years and submission of management responses in respect of the inspection reports issued by IRDAI. In view of the management, the above matters are not likely to have a material impact on the continuing operations of Policybazaar and these consolidated financial statements. Our opinion is not modified in respect of this matter.

# **Key Audit Matters**

- 5. Key audit matters are those matters that, in our professional judgment and based on the consideration of the reports of the other auditors on separate financial statements of the subsidiaries and associates, were of most significance in our audit of the consolidated financial statements of the current period. These matters were addressed in the context of our audit of the consolidated financial statements as a whole, and in forming our opinion thereon, and we do not provide a separate opinion on these matters.
- We have determined the matter described below to be 6 the key audit matter to be communicated in our report.

### Key Audit Matter

## **Revenue recognition:**

(Refer note 2 for the accounting policy and note 14 for disclosures of the accompanying consolidated financial statements).

The Group's revenue from sale of services is Rs. 343,768 lacs, majority of which are from commission earned on sale of insurance and financial products through their platforms and offline channels.

The Group recognises revenue from its customers at a point in time when the related services are rendered as per the terms of the agreement with customer.

We identified revenue recognition as a key audit matter because revenue is one of the Group's key performance indicators which makes it susceptible to misstatement and there is an inherent risk around the accuracy of revenue recorded which is dependent upon reconciliations with the customer.

# Information other than the Consolidated Financial Statements and Auditor's Report thereon

7. The Holding Company's Board of Directors are responsible for the other information. The other information comprises the information included in the Annual Report, but does not include the consolidated financial statements and our auditor's report thereon. The Annual Report is expected to be made available to us after the date of this auditor's report.

Our opinion on the consolidated financial statements does not cover the other information and we do not express any form of assurance conclusion thereon.

In connection with our audit of the consolidated financial statements, our responsibility is to read the other information identified above when it becomes available and, in doing so, consider whether the other information is materially inconsistent with the consolidated financial statements or our knowledge obtained in the audit or otherwise appears to be materially misstated.

Our audit work included but was not restricted to the following procedures:

- · Assessed the appropriateness of the Company's revenue recognition policy in accordance with Ind AS 115 including evaluation of management's assessment of performance obligations determined to be satisfied at a point of time.
- Obtained an understanding of the systems, processes and control implemented for recognition and measurement of revenue;
- · Evaluated the design and tested the operating effectiveness of the key controls related to revenue recognition;
- · Selected samples of revenue transactions recorded during the year and for specified period before and after year end and tested these samples from the supporting documents that include contractual terms and conditions, statements and confirmation received from customers, documents related to rates agreed with customers, to ensure revenue for such transactions has been booked in the correct period with correct amounts.
  - Performed analytical procedures such as customer analysis, ratio analysis, etc. to determine any unusual trends
  - · Evaluated the appropriateness and adequacy of disclosures made in the consolidated financial statements with respect to revenue in accordance with the requirements of applicable financial reporting framework.

When we read the Annual Report, if we conclude that there is a material misstatement therein, we are required to communicate the matter to those charged with governance.

**Responsibilities of Management and Those Charged with** Governance for the Consolidated Financial Statements

8. The accompanying consolidated financial statements have been approved by the Holding Company's Board of Directors. The Holding Company's Board of Directors are responsible for the matters stated in section 134(5) of the Act with respect to the preparation and presentation of these consolidated financial statements that give a true and fair view of the consolidated financial position, consolidated financial performance including other comprehensive income, consolidated changes in equity and consolidated cash flows of the Group including its associates in accordance with the Ind AS specified under section 133 of the Act read with the Companies (Indian Accounting Standards) Rules, 2015, and other accounting principles generally accepted in India. The respective Board of Directors of the companies included in the Group and its associates are responsible for maintenance of adequate accounting records in accordance with the provisions of the Act for safeguarding of the assets of the Group and for preventing and detecting frauds and other irregularities; selection and application of appropriate accounting policies; making judgments and estimates that are reasonable and prudent; and design, implementation and maintenance of adequate internal financial controls, that were operating effectively for ensuring the accuracy and completeness of the accounting records, relevant to the preparation and presentation of the financial statements that give a true and fair view and are free from material misstatement. whether due to fraud or error, which have been used for the purpose of preparation of the consolidated financial statements by the Board of Directors of the Holding Company, as aforesaid.

- 9. In preparing the consolidated financial statements, the respective Board of Directors of the companies included in the Group and of its associates are responsible for assessing the ability of the Group and of its associates to continue as a going concern, disclosing, as applicable, matters related to going concern and using the going concern basis of accounting unless the Board of Directors either intend to liquidate the Group or to cease operations, or has no realistic alternative but to do so.
- 10. Those respective Board of Directors are also responsible for overseeing the financial reporting process of the companies included in the Group and of its associates.

# Auditor's Responsibilities for the Audit of the Consolidated **Financial Statements**

- 11. Our objectives are to obtain reasonable assurance about whether the consolidated financial statements as a whole are free from material misstatement, whether due to fraud or error, and to issue an auditor's report that includes our opinion. Reasonable assurance is a high level of assurance but is not a guarantee that an audit conducted in accordance with Standards on Auditing will always detect a material misstatement when it exists. Misstatements can arise from fraud or error and are considered material if, individually or in the aggregate, they could reasonably be expected to influence the economic decisions of users taken on the basis of these consolidated financial statements.
- 12. As part of an audit in accordance with Standards on Auditing specified under section 143(10) of the Act we exercise professional judgment and maintain professional skepticism throughout the audit. We also:
  - Identify and assess the risks of material misstatement of the consolidated financial statements, whether due to fraud or error, design and perform audit procedures responsive to those risks, and obtain audit evidence that is sufficient

and appropriate to provide a basis for our opinion. The risk of not detecting a material misstatement resulting from fraud is higher than for one resulting from error, as fraud may involve collusion, forgery, intentional omissions, misrepresentations, or the override of internal control:

- Obtain an understanding of internal control relevant to the audit in order to design audit procedures that are appropriate in the circumstances. Under section 143(3)(i) of the Act we are also responsible for expressing our opinion on whether the Holding Company has adequate internal financial controls with reference to financial statements in place and the operating effectiveness of such controls.
  - Evaluate the appropriateness of accounting policies used and the reasonableness of accounting estimates and related disclosures made by management;
- Conclude on the appropriateness of Board of Directors' use of the going concern basis of accounting and, based on the audit evidence obtained, whether a material uncertainty exists related to events or conditions that may cast significant doubt on the ability of the Group and its associates to continue as a going concern. If we conclude that a material uncertainty exists, we are required to draw attention in our auditor's report to the related disclosures in the financial statements or, if such disclosures are inadequate. to modify our opinion. Our conclusions are based on the audit evidence obtained up to the date of our auditor's report. However, future events or conditions may cause the Group and its associates to cease to continue as a going concern;
- Evaluate the overall presentation, structure and content of the financial statements, including the disclosures, and whether the financial statements represent the underlying transactions and events in a manner that achieves fair presentation; and
- Obtain sufficient appropriate audit evidence regarding the financial information/ financial statements of the entities or business activities within the Group, and its associates, to express an opinion on the consolidated financial statements. We are responsible for the direction, supervision and performance of the audit of financial statements of such entities included in the financial statements, of which we are the independent auditors. For the other entities included in the financial statements, which have been audited by the other auditors, such other auditors remain responsible for the direction, supervision and performance of the audits carried out by them. We remain solely responsible for our audit opinion.

- 13. We communicate with those charged with governance regarding, among other matters, the planned scope and timing of the audit and significant audit findings, including any significant deficiencies in internal control that we identify during our audit.
- 14. We also provide those charged with governance with a statement that we have complied with relevant ethical requirements regarding independence, and to communicate with them all relationships and other matters that may reasonably be thought to bear on our independence, and where applicable, related safeguards.
- 15. From the matters communicated with those charged with governance, we determine those matters that were of most significance in the audit of the financial statements of the current period and are therefore the key audit matters. We describe these matters in our auditor's report unless law or regulation precludes public disclosure about the matter or when, in extremely rare circumstances, we determine that a matter should not be communicated in our report because the adverse consequences of doing so would reasonably be expected to outweigh the public interest benefits of such communication.

# **Other Matters**

16. We did not audit the financial statements of 4 subsidiaries, whose financial statements reflects total assets of ₹ 3,948 lacs as at March 31, 2024, total revenues of ₹ 2,964 lacs and net cash outflows amounting to  $\mathbf{E}$  1 lacs for the year ended on that date, as considered in the consolidated financial statements. Also, we did not audit the consolidated financial statements of 3 subsidiaries, whose financial statements reflects total assets of ₹ 16,994 lacs as at March 31, 2024, total revenues of ₹ 9,536 lacs and net cash outflows amounting to ₹ 757 lacs for the year ended on that date, as considered in the consolidated financial statements. These financial statements have been audited by other auditors whose reports have been furnished to us by the management and our opinion on the consolidated financial statements, in so far as it relates to the amounts and disclosures included in respect of these subsidiaries, and our report in terms of sub-section (3) of section 143 of the Act in so far as it relates to the aforesaid subsidiaries, are based solely on the reports of the other auditors.

However, of these subsidiaries, 1 subsidiary's consolidated financial statements includes the share of net profit after tax of  $\mathbf{E}$  7 lacs and total comprehensive income of  $\gtrless$  7 lacs for the year ended 31 March 2024, in respect of an associate based on its financial statements, which has not been audited by its auditor. These financial statements have been furnished to subsidiary's auditor by its management. In our opinion, and according to the information and explanations given to us by the management, these financial statements are not material to the Group.

# FINANCIAL STATEMENTS

In addition, of these subsidiaries, 1 subsidiary, is located outside India whose financial statements and other financial information have been prepared in accordance with accounting principles generally accepted in that country and which has been audited by other auditor under generally accepted auditing standards applicable in that country. The Holding Company's management has converted the financial statements of such subsidiary located outside India from accounting principles generally accepted in that country to accounting principles generally accepted in India. We have audited these conversion adjustments made by the Holding Company's management. Our opinion on the consolidated financial statements, in so far as it relates to the amounts and disclosures included in respect of such subsidiary located outside India, is based on the report of other auditors and the conversion adjustments prepared by the management of the Holding Company and audited by us.

Our opinion above on the consolidated financial statements, and our report on other legal and regulatory requirements below, are not modified in respect of the above matters with respect to our reliance on the work done by and the reports of the other auditors.

17. The consolidated financial statements of the Group for the year ended March 31, 2023 were audited by the predecessor auditor, Price Waterhouse Chartered Accountants LLP, who have expressed an unmodified opinion on those consolidated financial statements vide their audit report dated May 22, 2023.

#### **Report on Other Legal and Regulatory Requirements**

- 18. As required by section 197(16) of the Act based on our audit and on the consideration of the reports of the other auditors, referred to in paragraph 16, on separate financial statements of the subsidiaries and associates, we report that the Holding Company and it's 3 subsidiaries incorporated in India whose financial statements have been audited under the Act have paid remuneration to their respective directors during the year in accordance with the provisions of and limits laid down under section 197 read with Schedule V to the Act. Further, we report that 7 subsidiaries and 1 associate Company incorporated in India whose financial statements have been audited under the Act have not paid or provided for any managerial remuneration during the year. Accordingly, reporting under section 197(16) of the Act is not applicable in respect of such subsidiaries and associates.
- 19. As required by clause (xxi) of paragraph 3 of Companies (Auditor's Report) Order, 2020 ('the Order') issued by the Central Government of India in terms of section 143(11) of the Act based on the consideration of the Order reports issued by us and by the respective other auditors as mentioned in paragraph 16 above, of companies included in the consolidated financial statements and covered under the Act we report that

there are no qualifications or adverse remarks reported in the respective Order reports of such companies.

- 20. As required by section 143(3) of the Act, based on our audit and on the consideration of the report of the other auditor on separate financial statements and other financial information of the subsidiaries and associates incorporated in India whose financial statements have been audited under the Act, we report, to the extent applicable, that:
  - (a) We have sought and obtained all the information and explanations which to the best of our knowledge and belief were necessary for the purpose of our audit of the aforesaid consolidated financial statements:
  - (b) In our opinion, proper books of account as required by law relating to preparation of the aforesaid consolidated financial statements have been kept so far as it appears from our examination of those books and the reports of the other auditors.
  - (c) The consolidated financial statements dealt with by this report are in agreement with the relevant books of account maintained for the purpose of preparation of the consolidated financial statements.
  - (d) In our opinion, the aforesaid consolidated financial statements comply with Ind AS specified under section 133 of the Act read with the Companies (Indian Accounting Standards) Rules, 2015;
  - (e) On the basis of the written representations received from the directors of the Holding Company and the reports of the statutory auditors of its subsidiaries and associates, covered under the Act, none of the directors of the Group companies and its associate companies, are disqualified as on March 31, 2024 from being appointed as a director in terms of section 164(2)of the Act.
  - (f) With respect to the adequacy of the internal financial controls with reference to financial statements of the Holding Company, its subsidiaries and its associates covered under the Act, and the operating effectiveness of such controls, refer to our separate report in 'Annexure II' wherein we have expressed an unmodified opinion; and
  - (g) With respect to the other matters to be included in the Auditor's Report in accordance with rule 11 of the Companies (Audit and Auditors) Rules, 2014 (as amended), in our opinion and to the best of our information and according to the explanations given to us and based on the consideration of the report of the other auditors on separate financial statements and other financial information of the subsidiaries and associates incorporated in India whose financial statements have been audited under the Act:

- i. The consolidated financial statements disclose the impact of pending litigations on the consolidated financial position of the Group and its associates as detailed in Note 24, 36 and 37 to the consolidated financial statements:
- ii. The Holding Company, its subsidiaries and associates did not have any long-term contracts including derivative contracts for which there were any material foreseeable losses as at March 31. 2024:
- iii. There were no amounts which were required to be transferred to the Investor Education and Protection Fund by the Holding Company, its subsidiaries and associates covered under the Act, during the year ended March 31, 2024;
- iv. (a) The respective managements of the Holding Company, its subsidiaries and associates incorporated in India whose financial statements have been audited under the Act have represented to us and the other auditors of such subsidiaries and associates respectively that, to the best of their knowledge and belief, as disclosed in note 34 (xii) to the consolidated financial statements, no funds have been advanced or loaned or invested (either from borrowed funds or securities premium or any other sources or kind of funds) by the Holding Company or its subsidiaries or associates to or in any person(s) or entity(ies), including foreign entities ('the intermediaries'), with the understanding, whether recorded in writing or otherwise, that the intermediary shall, whether, directly or indirectly lend or invest in other persons or entities identified in any manner whatsoever by or on behalf of the Holding Company, or any such subsidiaries or its associates ('the Ultimate Beneficiaries') or provide any guarantee, security or the like on behalf the Ultimate Beneficiaries;
  - (b) The respective managements of the Holding Company, its subsidiaries and associates incorporated in India whose financial statements have been audited under the Act have represented to us and the other auditors of such subsidiaries and associates respectively that, to the best of their knowledge and belief, as disclosed in the note 34 (xiii) to the accompanying consolidated financial statements, no funds have been received by the Holding Company or its subsidiaries or associates from any person(s) or entity(ies), including foreign entities ('the Funding Parties'), with the

understanding, whether recorded in writing or otherwise, that the Holding Company, or any such subsidiaries or associates shall, whether directly or indirectly, lend or invest in other persons or entities identified in any manner whatsoever by or on behalf of the Funding Party ('Ultimate Beneficiaries') or provide any guarantee, security or the like on behalf of the Ultimate Beneficiaries; and

- (c) Based on such audit procedures performed by us and that performed by the auditors of the subsidiaries and associates, as considered reasonable and appropriate in the circumstances, nothing has come to our or other auditors' notice that has caused us or the other auditors to believe that the management representations under sub-clauses (a) and (b) above contain any material misstatement.
- v. The Holding Company, its subsidiaries and associates have not declared or paid any dividend during the year ended March 31, 2024
- vi. Based on our examination which included test checks and that performed by the

respective auditors of the subsidiaries and associates of the Holding Company which are companies incorporated in India and audited under the Act, in respect of financial year commencing on or after 1 April 2023, have used an accounting software for maintaining their books of account which have a feature of recording audit trail (edit log) facility and the same have been operated throughout the year for all relevant transactions recorded in the software. Further, during the course of our audit we and respective auditors of the above referred subsidiaries and associates did not come across any instance of audit trail feature being tampered with

## For Walker Chandiok & Co LLP **Chartered Accountants** Firm's Registration No.: 001076N/N500013

# Ankit Mehra

Partner Membership No.: 507429 UDIN: 24507429BKCKKJ1587

> Place: Gurugram Date: May 07, 2024

# **Annexure I Independent Auditor's Report**

List of entities included in the consolidated financial 8. Myloancare Ventures Private Limited (associate till 07 statements:

### Subsidiaries/ step down subsidiaries:

- 1. Policybazaar Insurance Brokers Private Limited
- 2. Paisabazaar Marketing and Consulting Private Limited
- Icall Support Services Private Limited 3.
- 4. Accurex Marketing and Consulting Private Limited
- 5. PB Marketing and Consulting Private Limited
- Docprime Technologies Private Limited 6.
- 7. PB Financial Account Aggregator Private Limited

- June 2022)
- 9. PB Fintech FZ-LLC
- 10. Visit Internet Services Private Limited (Indirect)
- 11. ZPHIN Computer Systems and Software Designing -Sole Proprietorship LLC (Indirect)
- 12. MLC Finotech Private Limited (Indirect)

# Associates:

- 1. Visit Health Private Limited (Indirect)
- 2. YKNP Marketing Management LLC (Indirect)

# Annexure II to the Independent Auditor's Report of even date to the members of PB Fintech Limited on the consolidated financial statements for the year ended March 31, 2024

Independent Auditor's Report on the internal financial controls with reference to financial statements under Clause (i) of Sub-section 3 of Section 143 of the Companies Act, 2013 ('the Act')

1. In conjunction with our audit of the consolidated financial statements of PB Fintech Limited ('the Holding Company') and its subsidiaries (the Holding Company and its subsidiaries together referred to as 'the Group') and its associates as at and for the year ended March 31, 2024, we have audited the internal financial controls with reference to financial statements of the Holding Company and its subsidiary companies, which are companies covered under the Act, as at that date.

# **Responsibilities of Management and Those** Charged with Governance for Internal **Financial Controls**

2. The respective Board of Directors of the Holding Company and its subsidiary companies, which are companies covered under the Act, are responsible for establishing and maintaining internal financial controls based on the internal financial controls with reference to standalone financial statements established by the Company considering the essential components of internal control stated in the Guidance Note on Audit of Internal Financial Controls over Financial Reporting ('the Guidance Note') issued by the Institute of Chartered Accountants of India ('ICAI'). These responsibilities include the design, implementation and maintenance of adequate internal financial controls that were operating effectively for ensuring the orderly and efficient conduct of the Company's business, including adherence to the Company's policies, the safeguarding of its assets, the prevention and detection of frauds and errors, the accuracy and completeness of the accounting records, and the timely preparation of reliable financial information, as required under the Act.

# Auditor's Responsibility for the Audit of the Internal Financial Controls with Reference to **Financial Statements**

3. Our responsibility is to express an opinion on the internal financial controls with reference to financial statements of the Holding Company and its subsidiary companies, as aforesaid, based on our audit. We conducted our audit in accordance with the Standards on Auditing issued by the ICAI prescribed under Section 143(10) of the Act, to the extent applicable to

an audit of internal financial controls with reference to financial statements, and the Guidance Note issued by the ICAI. Those Standards and the Guidance Note require that we comply with ethical requirements and plan and perform the audit to obtain reasonable assurance about whether adequate internal financial controls with reference to financial statements were established and maintained and if such controls operated effectively in all material respects.

- Δ Our audit involves performing procedures to obtain audit evidence about the adequacy of the internal financial controls with reference to financial statements and their operating effectiveness. Our audit of internal financial controls with reference to financial statements includes obtaining an understanding of such internal financial controls, assessing the risk that a material weakness exists, and testing and evaluating the design and operating effectiveness of internal control based on the assessed risk. The procedures selected depend on the auditor's judgement, including the assessment of the risks of material misstatement of the financial statements, whether due to fraud or error.
- We believe that the audit evidence we have obtained 5 and the audit evidence obtained by the other auditors in terms of their reports referred to in the Other Matter paragraph below, is sufficient and appropriate to provide a basis for our audit opinion on the internal financial controls with reference to financial statements of the Holding Company and its subsidiary companies as aforesaid.

# Meaning of Internal Financial Controls with **Reference to Financial Statements**

6. A company's internal financial controls with reference to financial statements is a process designed to provide reasonable assurance regarding the reliability of financial reporting and the preparation of financial statements for external purposes in accordance with generally accepted accounting principles. A company's internal financial controls with reference to financial statements include those policies and procedures that (1) pertain to the maintenance of records that, in reasonable detail, accurately and fairly reflect the transactions and dispositions of the assets of the company; (2) provide reasonable assurance that transactions are recorded as necessary to permit preparation of financial statements in accordance with generally accepted accounting principles, and that receipts and expenditures of the company are being made only in accordance with authorisations of management and directors of the company; and (3) provide reasonable assurance regarding prevention or timely detection of unauthorised acquisition, use, or disposition of the company's assets that could have a material effect on the financial statements.

# Inherent Limitations of Internal Financial Controls with Reference to Financial Statements

7. Because of the inherent limitations of internal financial controls with reference to financial statements, including the possibility of collusion or improper management override of controls, material misstatements due to error or fraud may occur and not be detected. Also, projections of any evaluation of the internal financial controls with reference to financial statements to future periods are subject to the risk that the internal financial controls with reference to financial statements may become inadequate because of changes in conditions, or that the degree of compliance with the policies or procedures may deteriorate.

# Opinion

8. In our opinion and based on the consideration of the reports of the other auditors on internal financial controls with reference to financial statements of the subsidiary companies, the Holding Company and its subsidiary companies, which are companies covered under the Act, have in all material respects, adequate internal financial controls with reference to financial statements and such controls were operating effectively as at March 31, 2024, based on the internal financial controls with reference to financial statements established by the Company considering the essential components of internal control stated in the Guidance Note issued by the ICAI.

# **Other Matter**

9. We did not audit the internal financial controls with reference to financial statements insofar as it relates to 4 subsidiary companies, which are companies covered under the Act, whose financial statements reflect total assets of ₹ 3,948 lacs and net assets of ₹ 2,565 lacs as at March 31, 2024, total revenues of ₹ 2,964 lacs and net cash outflows amounting to ₹ 1 lacs for the year ended on that date, as considered in the consolidated financial statements. Also, we did not audit the internal financial controls with reference to consolidated financial statements insofar as it relates to 1 subsidiary Company, which is Company covered under the Act, whose financial statement reflect total assets of ₹ 6.279 lacs and net assets of ₹ 6,264 lacs as at March 31, 2024, total revenues of ₹ Nil lacs and net cash outflows amounting

to ₹ 27 lacs for the year ended on that date, as considered in the consolidated financial statements. The internal financial controls with reference to financial statements in so far as it relates to such subsidiary companies have been audited by other auditors whose reports have been furnished to us by the management and our report on the adequacy and operating effectiveness of the internal financial controls with reference to financial statements for the Holding Company and its subsidiary companies as aforesaid, under Section 143(3)(i) of the Act in so far as it relates to such subsidiary companies is based solely on the reports of the auditors of such companies. Our opinion is not modified in respect of this matter with respect to our reliance on the work done by and on the reports of the other auditors.

10. We did not audit the Internal Financial Controls with reference to financial statements in so far as it relates to 1 subsidiary Company, which is Company covered under the Act, whose consolidated financial statements reflects total assets of ₹ 2,552 lacs and net assets of ₹ 2,397 lacs as at March 31, 2024, total revenues of ₹ 812 lacs and net cash outflows amounting to ₹ 374 lacs for the year ended on that date, as considered in the consolidated financial statements. The Internal Financial Controls with reference to financial statements of such subsidiary Company, which is Company covered under the Act, are unaudited and our opinion under section 143(3) (i) of the Act on adequacy and operating effectiveness of the Internal Financial Controls with reference to financial statements insofar as it relates to the aforesaid subsidiary Company, which is Company covered under the Act, is solely based on the corresponding Internal Financial Controls with reference to financial statements reports certified by the management of such Company. In our opinion and according to the information and explanations given to us by the management, the financial statements is not material to the Group. Our opinion is not modified in respect of the above matter with respect to our reliance on the Internal Financial Controls with reference to financial statements reports certified by the management.

> For Walker Chandiok & Co LLP **Chartered Accountants** Firm's Registration No.: 001076N/N500013

> > Ankit Mehra Partner Membership No.: 507429 UDIN: 24507429BKCKKJ1587

> > > Place: Gurugram Date: May 07, 2024

# **Consolidated Balance Sheet**

as at March 31, 2024

## Particulars

# ASSETS

#### Non-current assets

Property, plant and equipment

Right-of-use assets

Intangible assets

Goodwill

Financial assets

(i) Investments

(ii) Loans towards financing activities

(iii) Other financial assets

Deferred tax assets (net)

Income tax assets (net)

Other non-current assets

Total non-current assets

#### Current assets

Financial assets

(i) Investments

(ii) Trade receivables

(iii) Cash and cash equivalents

(iv) Bank balances other than cash and cash equivalents

(v) Loans

(vi) Loans towards financing activities

(vii) Other financial assets

Other current assets

**Total current assets** 

Total assets

# FINANCIAL STATEMENTS

		(₹ in Lakhs)
Notes	As at March 31, 2024	As at March 31, 2023
4(a)	9,116	6,841
4(b)	22,420	20,137
5	555	580
5	3,771	3,771
6(a)	93,492	5,985
6(c)	508	747
6(g)	29,130	162,022
22(b)	-	1
7	31,577	12,893
8	36	204
	190,605	213,181
6(a)	42,355	56,225
6(d)	65,052	67,731
6(e)	32,486	7,234
6(f)	41,011	69,038
•(-)	)	
6(b)	71	67
6(c)	465	480
6(g)	295,741	207,519
9	5,065	3,928
	482,246	412,222
	672,851	625,403

# **Consolidated Balance Sheet**

as at March 31, 2024

			(₹ in Lakhs)
Particulars	Notes	As at March 31, 2024	As at March 31, 2023
EQUITY AND LIABILITIES			
Equity			
Equity share capital	10(a)	9,024	9,002
Other equity			
Reserves and surplus	10(c)	578,079	538,628
Equity attributable to owners of PB Fintech Limited		587,103	547,630
Non-controlling interests	10(d)	544	850
Total equity		587,647	548,480
Liabilities			
Non-current liabilities			
Financial liabilities			
(i) Lease liabilities	4(b)	21,408	19,375
Provisions	12	3,479	2,456
Total non-current liabilities		24,887	21,831
Current liabilities			
Financial liabilities			
(i) Lease liabilities	4(b)	3,925	3,284
(ii) Trade payables			
<ul> <li>(a) total outstanding dues of micro and small enterprises</li> </ul>	11(a)	1,670	1,423
(b) total outstanding dues other than (ii)(a) above	11(a)	28,436	29,187
(iii) Other financial liabilities	11(b)	14,115	11,886
Provisions	12	4,131	2,824
Other current liabilities	13	8,040	6,488
Total current liabilities		60,317	55,092
Total liabilities		85,204	76,923
Total equity and liabilities		672,851	625,403

The above Consolidated Balance Sheet should be read in conjunction with the accompanying notes.

This is the Consolidated Balance Sheet referred to in our report of even date.

For Walker Chandiok & Co LLP Chartered Accountants Firm Registration Number : 001076N/N500013

Ankit Mehra
Partner
Membership No. 507429
Place: Gurugram
Date: May 07, 2024

#### For and on behalf of the Board of Directors Yashish Dahiya Alok Bansal Chairman and Chief Vice Chairman and Executive Officer Whole Time Director DIN: 00706336 DIN: 01653526 Place: Gurugram Place: Gurugram Date: May 07, 2024 Date: May 07, 2024

Bhasker Joshi

M. No. F8032

Place: Gurugram

Date: May 07, 2024

**Company Secretary** 

Mandeep Mehta Chief Financial Officer

Place: Gurugram Date: May 07, 2024 **Consolidated Statement of Profit and Loss** 

for the year ended March 31, 2024

Particulars	Notes	Year ended March 31, 2024	Year ended March 31, 2023
Income:			
Revenue from operations	14	343,768	255,7
Other income	15	38,057	25,8
Total income		381,825	281,6
Expenses:			
Employee benefit expense	16	164,412	153,9
Finance costs	17	2,646	2,7
Depreciation and amortisation expense	18	8,872	6,3
Advertising and promotion expenses	19	89,901	135,7
Network and internet expenses	20	11,478	9,6
Other expenses	21	96,603	22,5
Total expenses		373,912	330,4
Prodit/(loss) before share of net loss of associates and tax		7,913	(48,7
Share of net loss of associates		(202)	
Profit/(loss) before tax Income tax expense :		7,711	(48,7
Current tax	22(a)	1,270	
Deferred tax	22(a)		(
Total tax expense		1,270	
Profit/(loss) for the year		6,441	(48,7
Other comprehensive (loss)/income			
Items that may be reclassified to profit or loss			
Exchange differences on translation of foreign operations [(loss)/gain]	10 (c)	(11)	!
Changes in the fair value of debt instruments at FVOCI loss		(7)	
Items that will not be reclassified to profit or loss			
Remeasurement of post employment benefit obligations loss	12	(317)	(2
Income tax relating to these items		-	
Other comprehensive (loss)/income for the year, net of tax		(335)	:
Total comprehensive income/(loss) for the year		6,106	(48,5

# **Consolidated Statement of Profit and Loss**

for the year ended March 31, 2024

			(₹ in Lakhs)
Particulars	Notes	Year ended March 31, 2024	Year ended March 31, 2023
Profit/(loss) is attributable to:			
Owners of PB Fintech Limited		6,698	(48,722)
Non-controlling interests		(257)	(72)
Other comprehensive (loss)/income is attributable to:			
Owners of PB Fintech Limited		(330)	275
Non-controlling interests		(5)	(3)
Total comprehensive income/(loss) is attributable to:			
Owners of PB Fintech Limited		6,368	(48,447)
Non-controlling interests		(262)	(75)
Earnings/(loss) per equity share [face value per share ₹ 2/- (March 31, 2023: 2/-)]			
Basic (₹)	26	1.50	(10.97)
Diluted (₹)	26	1.45	(10.97)

The above Consolidated Statement of Profit and Loss should be read in conjunction with the accompanying notes.

This is the Consolidated Statement of Profit and Loss referred to in our report of even date.

# For Walker Chandiok & Co LLP

Chartered Accountants Firm Registration Number : 001076N/N500013

Ankit Mehra Partner Membership No. 507429 Place: Gurugram Date: May 07, 2024

For and on behalf of the Yashish Dahiya	e Board of Directors Alok Bansal
Chairman and Chief	Vice Chairman a
Executive Officer	Whole Time Dire
DIN: 00706336	DIN: 01653526
Place: Gurugram	Place: Gurugram
Date: May 07, 2024	Date: May 07, 202
Mandaan Makta	Dhasher Jachi

Mandeep Mehta Chief Financial Officer Place: Gurugram Date: May 07, 2024

Date: May 07, 2024 Bhasker Joshi **Company Secretary** M. No. F8032 Place: Gurugram

Date: May 07, 2024

Vice Chairman and Whole Time Director DIN: 01653526 Place: Gurugram

# **Consolidated Statement of Changes in Equity**

for the year ended March 31, 2024

## I) Equity share capital

	As March :		As at March 31, 2023		
	Number of Amount		Number of	Amount	
	Shares	(₹ in Lakhs)	Shares	(₹ in Lakhs)	
Balance at the beginning of the reporting year	450,116,349	9,002	449,499,806	8,990	
Add: New shares issued	1,087,115	22	616,543	12	
Shares outstanding at the end of the year	451,203,464	9,024	450,116,349	9,002	

#### II) Other equity

			Att	ributable t	o the ow	mers of PB	Fintech Limi	ted			(₹	in Lakhs)
					Rese	rves and su	irplus					
Particulars	Notes	Securities premium	Retained earnings	Equity settled share based payment reserve		Foreign currency translation reserve	FVOCI reserve - debt instruments	Treasury shares		Statutory reserve	Non- controlling interests	Total
Balance as at April 01, 2022		677,554	(192,092)	46,578	2	135	-	-	_	-	-	532,177
Loss for the year		-	(48,722)	-		-		-	-	-	(72)	(48,794)
Other comprehensive income		-	(226)	-	-	500		-	-	-	(3)	271
Changes in the fair value of debt instruments at FVOCI		-		-	-	-	(2)	-	-	-		(2)
Total comprehensive income/(loss) for the year		-	(48,948)	-	-	500	(2)	-	-	-	(75)	(48,525)
Transactions with owners in their capacity as owners:												
Non-controlling interests on acquisition of subsidiary		-	-	-	-	-	-	-	-	-	873	873
Derecognition of financial liabilities incurred to the former owners of the acquired business	10(c)	-	707	-	-	-	-	-	-	-	-	707
Exercise of options- transferred from equity settled share based payment reserve	10(c), 10(d)		-	-	-	-	-	-	-	-	-	20,272
Employee share-based payment expense	16	-	-	54,188	-	-		-	-	-	52	54,240
Transfer to Securities Premium for exercise of options	10(c)		-	(20,272)	-	-	-	-	-	-	-	(20,272)
Net results of ESOP trust operations	10 (c)	-	-	-	-	-		6	-	-	-	6
Balance as at March 31, 2023		697,826	(240,333)	80,494	2	635	(2)	6	-	-	850	539,478
Profit for the year			6,698								(257)	6,441
Profit for the year Other comprehensive loss		-	(314)	-	-	(11)	-	-	-	-	(257)	(328)
Changes in the fair value of		-	(314)	-	-	-	(5)	-	-	-	(3)	(323)
debt instruments at FVOCI Total comprehensive income/ (loss) for the year	,	-	6,384	-	-	(11)	(5)	-	-	-	(262)	6,106
Transactions with owners in their capacity as owners:												
Exercise of options- transferred from equity settled share based payment reserve	10(c), 10(d)		-	-	-	-	-	-	-	-	-	12,901
Employee share-based payment expense	16		-	33,071	-	-		-	-	-	(44)	33,027
Transfer to Securities Premium for exercise of options	10(c)	-	-	(12,901)	-	-		-	-	-		(12,901)

Attributable to the owners of PB Fintech Limited

(₹ in Lakhs)

# **Consolidated Statement of Changes in Equity**

for the year ended March 31, 2024

Attributable to the owners of PB Fintech Limited								(₹:	in Lakhs)			
					Rese	rves and su	ırplus					
Particulars	Notes	Securities premium	Retained earnings	Equity settled share based payment	General reserve	Foreign currency translation reserve	FVOCI reserve - debt instruments			Statutory reserve	Non- controlling interests	Total
				reserve		1000110						
Transferred from treasury shares to trust reserve	10(c)	-	-	-	-	-		(6)	6	-	-	-
Stock options excercised/ sold from ESOP trust during the year	10(c)	-	-	-	-			0	-	-		0
Appropriation from current year profit to statutory reserve	10(c)	-	(3)	-	-	-			-	3		-
Net results of ESOP trust operations	10(c)	-	-	-	-	-		-	12	-	-	12
Balance as at March 31, 2024		710,727	(233,952)	100,664	2	624	(7)	(0)	18	3	544	578,623

The above Consolidated Statement of Changes in Equity should be read in conjunction with the accompanying notes.

This is the Consolidated Statement of Changes in Equity referred to in our report of even date.

For Walker Chandiok & Co LLP Chartered Accountants Firm Registration Number : 001076N/N500013

Ankit Mehra Partner Membership No. 507429 Place: Gurugram Date: May 07, 2024

For and on behalf of the Board of Directors Yashish Dahiya Alok Bansal Chairman and Chief Vice Chairman and Executive Officer Whole Time Director DIN: 00706336 DIN: 01653526 Place: Gurugram Place: Gurugram Date: May 07, 2024 Date: May 07, 2024

Mandeep Mehta Chief Financial Officer Place: Gurugram

Date: May 07, 2024

Bhasker Joshi Company Secretary M. No. F8032 Place: Gurugram Date: May 07, 2024

# **Consolidated Statement of Cash Flows**

for the year ended March 31, 2024

Particulars	March 31, 2024 (₹ in Lakhs)	March 31, 2023 (₹ in Lakhs)
A. Cash flow from operating activities		
Profit/(loss) before tax	7,711	(48,796)
Adjustments for :		
Depreciation and amortisation expense	8,872	6,382
Property, plant and equipment written off	-	5
(Profit)/loss on sale of property, plant and equipment and	(4)	0
intangible assets		
Net gain on sale on financial assets mandatorily measured at	(1,983)	(2,866)
fair value through profit or loss		
Net fair value gains on financial assets mandatorily measured	(1,011)	(632)
at fair value through profit or loss		
Loss allowance - trade receivables (net adjustment of bad debts)	708	397
Loss allowance -loans for financial activities (net adjustment of	373	12
loan written off)		
Loss allowances- other assets	407	7
Foreign exchange fluctuations loss/(gain)	3	(2)
Gain on termination of leases	(715)	(38)
Liabilities no longer required written back	-	(265)
Interest income	(34,317)	(22,096)
Finance costs	2,646	2,136
Employee share-based payment expense	33,028	54,240
Share of net loss of associates accounted for using the equity	202	17
method (net)	101	1
Operating profit/(loss) before working capital changes	15,920	(11,499)
Change in operating assets and liabilities:	10,520	(11,155)
Decrease/(increase) in trade receivables	1,971	(32,041)
(Decrease)/increase in trade payables	(555)	11,005
Decrease/(increase) in other non-current assets	(555)	(183)
(Increase)/decrease in other current assets	(1,557)	1,413
Increase in other financial liabilities	2,135	4,707
Increase in loans	(3)	(20)
Increase in loans for financial activities	(118)	(1,239)
Increase in other financial assets	(113)	(1,148)
Increase in employee benefit obligations	2,013	(1,140)
Increase in employee benefit obligations		
	1,552	3,582
Cash inflow/(outflow) from operations	20,768	(24,912)
Income taxes paid (net of refunds)	(19,903)	(4,985)
Net inflow/(outflow) from operating activities (A)	865	(29,897)
B. Cash flows from investing activities	(6.007)	(6 = = 0)
Purchase of property, plant and equipment and intangible assets	(6,335)	(6,570)
including change in capital advances and payable for capital		
assets	16	100
Proceeds from sale of property, plant and equipment and	16	183
intangible assets		(1.00.4)
Investments in associates	-	(1,334)
Purchase of corporate bonds	(86,826)	-
Purchase of mutual fund	(260,556)	(154,608)
Proceeds from sale of mutual fund	277,307	134,626
Refund of capital contribution in equity instruments pending allotment	500	-
Investment in bank deposits	(303,428)	(435,156)
Proceeds from maturity of bank deposits	389,535	445,123

# **Consolidated Statement of Cash Flows**

for the year ended March 31, 2024

Particulars	March 31, 2024 (₹ in Lakhs)	March 31, 2023 (₹ in Lakhs)
Proceeds from maturity of other deposit	414	-
Investment in others deposits	-	(94)
Interest received	19,454	21,971
Net cash inflow from investing activities (B)	30,081	4,141
C. Cash flows from financing activities		
Proceeds from issue of equity shares	22	12
Principal elements of lease payments	(3,118)	(2,179)
Interest Paid	(2,599)	(2,083)
Net results of ESOP trust operations	12	-
Net cash outflow from financing activities (C)	(5,683)	(4,250)
Net increase/(decrease) in cash and cash equivalents (A+B+C)	25,263	(30,006)
Cash and cash equivalents at the beginning of the year	7,234	36,740
Effects of exchange rate changes on cash and cash equivalents	(11)	500
Cash and cash equivalents at end of the year	32,486	7,234
Non -Cash financing and investing activity		
- Acquisition of right of use assets	10,132	10,078

Reconciliation of cash and cash equivalents as per consolidated statement of cash flows

Cash and cash equivalents as per above comprise of the following :

Particulars	March 31, 2024 (₹ in Lakhs)	March 31, 2023 (₹ in Lakhs)
Balances with banks - in current accounts	3,419	3,215
Cheques on hand	19	17
Cash on hand	1	5
Deposits with original maturity of less than 3 months	29,047	3,997
Balances per consolidated statement of cash flows	32,486	7,234

Notes

1. The above Consolidated Statement of Cash Flows has been prepared under the Indirect Method as set out in the Indian Accounting Standard [Ind AS -7 on "Statement of Cash Flows"].

2. The above Consolidated Statement of Cash Flows should be read in conjunction with the accompanying notes.

3. Figures in brackets indicate cash outflow.

This is the Consolidated Statement of Cash Flows referred to in our report of even date.

For Walker Chandiok & Co LLP Chartered Accountants Firm Registration Number : 001076N/N500013

Ankit Mehra Partner Membership No. 507429 Place: Gurugram Date: May 07, 2024

#### For and on behalf of the Board of Directors Yashish Dahiva Alok Bansal Vice Chairman and Chairman and Chief Executive Officer Whole Time Director DIN: 00706336 DIN: 01653526 Place: Gurugram Place: Gurugram Date: May 07, 2024 Date: May 07, 2024

Mandeep Mehta Chief Financial Officer Place: Gurugram Date: May 07, 2024

Bhasker Joshi Company Secretary M. No. F8032 Place: Gurugram

Date: May 07, 2024

# Notes forming part of the Consolidated Financial Statements

for the year ended March 31, 2024

# Note 1: General Information

PB Fintech Limited ("the Company" or "the Holding Company" or "PB Fintech") is a Company incorporated on 4th June 2008 under the provisions of the Companies Act, 1956 having its registered office at Plot no. 119, Sector 44, Gurugram, Haryana. The Company is listed on Bombay Stock Exchange (BSE) and National Stock Exchange (NSE). These consolidated financial statements comprise the Company, its subsidiaries (together referred to as the 'Group') and its associate companies. The Group is primarily engaged in providing online marketing, consulting and support services through its online portal policybazaar. com and paisabazaar.com largely for the financial service industry, including insurance.

The Company was converted from a Private Limited Company to a Public Limited Company, pursuant to a special resolution passed in the extraordinary general meeting of the Shareholders of the Company held on June 19, 2021 and consequently the Name of the Company was changed to PB Fintech Limited with effect from June 30. 2021 pursuant to a fresh certificate of incorporation issued by the Registrar of Companies (ROC).

# Note 2: Summary of Material Accounting **Policy Information**

This note provides a list of material accounting policies adopted in the preparation of consolidated financial statements. These policies have been consistently applied to all the years presented, unless otherwise stated:

### a. Basis of preparation

These consolidated financial statements have been prepared in accordance with Indian Accounting Standards (Ind AS) notified under the Companies (Indian Accounting Standards) Rules, 2015 (as amended from time to time) and presentation requirements of Division II of Schedule III to the Companies Act, 2013, (Ind AS compliant Schedule III). These consolidated financial statements are presented in Indian rupees and all values are rounded to the nearest lakh, except when otherwise indicated.

# b. Historical Cost Convention

These consolidated financial statements have been prepared on the historical cost basis, except for the following items:

- Certain financial assets and liabilities measured at fair value;
- Defined benefit plans plan assets measured at fair value: and
- Share based payments

### c. Current and non-current classification

All assets and liabilities have been classified as current or non-current as per group's operating cycle and other criteria set out in the Schedule III, (Division II) to the Companies Act, 2013 as amended from time to time. The group has ascertained its operating cycle as 12 months for the purpose of current or non-current classification of assets and liabilities.

### d. Amendment in Accounting standards adopted by the company

The Ministry of Corporate Affairs has vide notification dated March 31, 2023 notified Companies (Indian Accounting Standards) Amendment Rules, 2023 (the 'Rules') which amends certain accounting standards, and are effective April 01, 2023. For the year ended March 31, 2024 MCA has not notified any new standards or amendments to the existing applicable to the Company.

Ind AS 1 - Presentation of Financial Statements - This amendment requires the entities to disclose their material accounting policies rather than their significant accounting policies. The effective date for adoption of this amendment is annual periods beginning on or after April 1, 2023. The amendment did not have any material impact on the financial statements of the Group.

Ind AS 8 - Accounting Policies, Changes in Accounting Estimates and Errors - This amendment has introduced a definition of 'accounting estimates' and included amendments to Ind AS 8 to help entities distinguish changes in accounting policies from changes in accounting estimates. The effective date for adoption of this amendment is annual periods beginning on or after April 1, 2023. The amendment did not have any material impact on the financial statements of the Group.

Ind AS 12 - Income Taxes - This amendment has narrowed the scope of the initial recognition exemption so that it does not apply to transactions that give rise to equal and offsetting temporary differences. The effective date for adoption of this amendment is annual periods beginning on or after April 1, 2023. The amendment did not have any material impact on the financial statements of the Group.

### e. Principles of consolidation and equity accounting

#### (i) Subsidiaries

Subsidiaries are all entities over which the group has control. The group controls an entity when the group is exposed to, or has rights to, variable returns from its investment with the entity and has the ability to affect those returns through its power to direct the relevant activities of the entity. Subsidiaries are fully consolidated from the date on which control is transferred to the group. They are deconsolidated from the date that control ceases.

The acquisition method of accounting is used to account for business combinations by the group.

The group combines the financial statements of the parent and its subsidiaries line by line adding together like items of assets, liabilities, equity, income and expenses. Intercompany transactions, balances and unrealised gains on transactions between group companies are eliminated. Unrealised losses are also eliminated unless the transaction provides evidence of an

for the year ended March 31, 2024

impairment of the transferred asset. Accounting policies of subsidiaries have been changed where necessary to ensure consistency with the policies adopted by the group.

# (ii) Associates

Associates are all entities over which the group has significant influence but not control or joint control. This is generally the case where the group holds between 20% and 50% of the voting rights. Investments in associates are accounted for using the equity method of accounting (see (iii) below), after initially being recognised at cost.

#### (iii) Equity method

Under the equity method of accounting, the investments are initially recognised at cost and adjusted thereafter to recognise the group's share of the post-acquisition profits or losses of the investee in profit and loss, and the group's share of other comprehensive income of the investee in other comprehensive income. Dividends received or receivable from associates are recognised as a reduction in the carrying amount of the investment

Where the group's share of losses in an equityaccounted investment equals or exceeds its interest in the entity, including any other unsecured long-term receivables, the group does not recognise further losses, unless it has incurred obligations or made payments on behalf of the other entity.

Unrealised gains on transactions between the group and its associates and joint ventures are eliminated to the extent of the group's interest in these entities. Unrealised losses are also eliminated unless the transaction provides evidence of an impairment of the asset transferred. Accounting policies of equity accounted investees have been changed where necessary to ensure consistency with the policies adopted by the group.

The carrying amount of equity accounted investments are tested for impairment in accordance with the policy described in note 2(j) helow

### f. Business Combinations

The acquisition method of accounting is used to account for all business combinations, regardless of whether equity instruments or other assets are acquired. The consideration transferred for the acquisition of a subsidiary comprises the

- fair values of the assets transferred
- liabilities incurred to the former owners of the acquired business
- equity interests issued by the group

• fair value of any asset or liability resulting from a contingent consideration arrangement.

Identifiable assets acquired and liabilities and contingent liabilities assumed in a business combination are, with limited exceptions, measured initially at their fair values at the acquisition date. The group recognises any non-controlling interest in the acquired entity on an acquisition-by-acquisition basis either at fair value or at the non-controlling interest's proportionate share of the acquired entity's net identifiable assets. Acquisition-related costs are expensed as incurred.

Goodwill is initially measured at cost, being the excess of the aggregate of the consideration transferred. amount of any non-controlling interest in the acquired entity and acquisition-date fair value of any previous equity interest in the acquired entity over the net identifiable assets acquired and liabilities assumed. After initial recognition, goodwill is measured at cost less any accumulated impairment losses. Goodwill is tested for impairment annually or more frequently if events or changes in circumstances indicate that they might be impaired.

For the purpose of impairment testing, goodwill acquired in a business combination is, from the acquisition date, allocated to each of the Group's cashgenerating units that are expected to benefit from the combination, irrespective of whether other assets or liabilities of the acquiree are assigned to those units.

A cash generating unit to which goodwill has been allocated is tested for impairment annually, or more frequently when there is an indication that the unit may be impaired. If the recoverable amount of the cash generating unit is less than its carrying amount, the impairment loss is allocated first to reduce the carrying amount of any goodwill allocated to the unit and then to the other assets of the unit pro rata based on the carrying amount of each asset in the unit. Any impairment loss for goodwill is recognised in statement of profit or loss. An impairment loss recognised for goodwill is not reversed in subsequent periods.

If the business combination is achieved in stages. the acquisition date carrying value of the acquirer's previously held equity interest in the acquiree is remeasured to fair value at the acquisition date. Any gains or losses arising from such remeasurement are recognised in profit or loss or other comprehensive income, as appropriate.

### g. Property, plant and equipment

All items of property, plant and equipment are carried at cost less accumulated depreciation / amortization and impairment losses, if any. Historical cost includes expenditure that is directly attributable to the acquisition of the items.

# Notes forming part of the Consolidated Financial Statements

for the year ended March 31, 2024

Subsequent costs are included in the asset's carrying amount or recognised as a separate asset, as appropriate, only when it is probable that future economic benefits associated with the item will flow to the group and the cost of the item can be measured reliably. The carrying amount of any component accounted for as a separate asset is derecognised when replaced. All other repairs and maintenance are charged to profit or loss during the reporting period in which they are incurred.

Advances paid towards the acquisition of property, plant and equipment outstanding at each balance sheet date is classified as capital advances under the non-current assets

### Transition to Ind AS

On transition to Ind AS, the group has elected to continue with the carrying value of all of its property, plant and equipment recognised as at April 1, 2016 measured as per the previous GAAP and use that carrying value as the deemed cost of the property, plant and equipment.

# Depreciation methods, estimated useful lives and residual value

Depreciation is recognised so as to write off the cost of assets less their residual values over the useful lives, using the straight line method. The useful lives have been determined based on technical evaluation performed by the management which in some cases are different as compared to those specified by Schedule II to the Companies Act, 2013, in order to reflect the actual usage of the assets.

The residual values of the assets are assessed to be nil. The assets' residual values and useful lives are reviewed, and adjusted if appropriate, at the end of each reporting period.

An asset's carrying amount is written down immediately to its recoverable amount if the asset's carrying amount is greater than its estimated recoverable amount.

Gains and losses on disposals are determined by comparing proceeds with carrying amount. These are included in the statement of profit or loss.

The useful lives of assets have been considered as follows:

Description	Useful life
Computers	3 years
Furniture & Fixtures*	7 years
Office Equipment*	3 years
Lease hold	Period of Lease or 3 years
Improvements	whichever is earlier

\*For these class of assets, based on internal assessment the management believes that the useful lives as given above best represents the period over

which the management expects to use these assets. Hence, useful lives of these assets are different from the useful lives as prescribed under Part C of Schedule II of the Companies Act, 2013.

# h. Intangible assets

Intangible assets are stated at acquisition cost, net of accumulated amortization and accumulated impairment losses, if any. Intangible assets are amortized on a straight line basis over their estimated useful lives. The amortization period and the amortization method are reviewed at least at each financial year end. If the expected useful life of the asset is significantly different from previous estimates, the amortization period is changed accordingly. Gains or losses arising from the retirement or disposal of an intangible asset are determined as the difference between the net disposal proceeds and the carrying amount of the asset and recognised as income or expense in the Statement of Profit and Loss.

The group has software licenses under intangible assets which are amortized over a period of 3 years.

### Transition to Ind AS

On transition to Ind AS, the group has elected to continue with the carrying value of all of intangible assets recognised as at April 1, 2016 measured as per the previous GAAP and use that carrying value as the deemed cost of intangible assets.

#### i Impairment of non-financial assets

For all non-financial assets, the Group assesses whether there are indicators of impairment. If such an indicator exists, the recoverable amount of the asset is estimated in order to determine the extent of the impairment loss, if any. Where the asset does not generate cash flows that are independent from other assets, the Company estimates the recoverable amount of the cash-generating unit (CGU) to which the asset belongs.

The recoverable amount for an asset or CGU is the higher of its value in use and fair value less costs of disposal. If the recoverable amount of an asset or CGU is estimated to be less than its carrying amount, the asset or CGU is considered impaired and the carrying amount of the asset or CGU is reduced to its recoverable amount. An impairment loss is recognised immediately in the statement of profit and loss.

In assessing value in use, the estimated future cash flows of the asset or CGU are discounted to their present value using a pre-tax discount rate that reflects current market assessments of the time value of money and the risks specific to the asset. In determining fair value less costs of disposal, recent market transactions are taken into account.

If no such transactions can be identified, an appropriate valuation model is used. These calculations are

for the year ended March 31, 2024

corroborated by valuation multiples, quoted share prices for publicly traded companies or other available fair value indicators.

The Group bases its impairment calculation on detailed budgets and forecast calculations. These budgets and forecast calculations generally cover a period of five years. For longer periods, a long-term growth rate is calculated and applied to project future cash flows after the fifth year. To estimate cash flow projections beyond periods covered by the most recent budgets/forecasts, the Company extrapolates cash flow projections in the budget using a steady or declining growth rate for subsequent years, unless an increasing rate can be justified. In any case, this growth rate does not exceed the long-term average growth rate for the products, industries, or country or countries in which the entity operates, or for the market in which the asset is used.

An assessment is made at each reporting date to determine whether there is an indication that previously recognised impairment losses no longer exist or have decreased. If such indication exists, the Group estimates the asset's or CGU's recoverable amount. A previously recognised impairment loss is reversed only if there has been a change in the assumptions used to determine the asset's or CGU's recoverable amount since the last impairment loss was recognised. The reversal is limited so that the carrying amount of the asset does not exceed its recoverable amount, nor exceed the carrying amount that would have been determined, net of depreciation, had no impairment loss been recognised for the asset in prior years. Such reversal is recognised in the statement of profit or loss.

### **Revenue** recognition

Revenue is measured based on the consideration specified in a contract with a customer.

### Sale of services

The Group earns revenue from services as described l. Foreign currency transactions below

- 1) Online marketing and consulting services includes bulk emailers, advertisement banners on its website and credit score advisory services
- 2) Commission from online aggregation of financial products - includes commission earned for sale of financial products based on the leads generated from its designated website
- 3) Insurance commission and rewards includes commission and rewards earned for solicitation of insurance products/policies based on the leads generated from its designated website using telemarketing modes and through offline activities
- 4) Outsourcing services includes services provided to insurers in relation to activities outsourced by them to the Company

- 5) Product Listing Services includes services pertaining to listing of products of Insurance Companies on its website
- 6) Sale of leads includes revenue from sale of lead information of potential customers to banks etc
- 7) IT Support Services includes services related to IT application and solutions

Revenue from above services (other than IT Support Services) is recognized at a point in time when the related services are rendered as per the terms of the agreement with customers. Revenue from IT Support Services is recognised over time. Revenues are disclosed net of the Goods and Service tax charged on such services. In terms of the contract, excess of revenue over the billed at the year end is carried in the balance sheet as unbilled trade receivable as the amount is recoverable from the customer without any future performance obligation. Cash received before the services are delivered is recognised as a contract liability, if any.

Revenue from above services is recognized in the accounting period in which the services are rendered. When there is uncertainty as to measurement or ultimate collectability, revenue recognition is postponed until such uncertainty is resolved.

No significant element of financing is deemed present as the services are rendered with a credit term of 30-45 days, which is consistent with market practice.

# k. Trade Receivables

Trade receivables are amounts due from customers for services performed in the ordinary course of business. Trade receivables are recognised initially at the amount of consideration that is unconditional. The Group holds the trade receivables with the objective of collecting the contractual cash flows and therefore measures them subsequently at amortised cost, less loss allowance.

## Functional and presentation currency

Items included in the financial statements of the group are measured using the currency of the primary economic environment in which the group operates ('the functional currency') i.e. Indian rupee (INR), which is PB Fintech Limited's functional and presentation currency.

# Transactions and balances

Initial recognition: On initial recognition, all foreign currency transactions are recorded by applying to the foreign currency amount the spot exchange rate between the functional currency and the foreign currency at the date of the transactions.

Subsequent recognition: As at the reporting date, foreign currency monetary items are translated using the closing rate and non-monetary items that are

# Notes forming part of the Consolidated Financial Statements

for the year ended March 31, 2024

measured at historical cost in a foreign currency are translated using the exchange rate at the date of the transaction.

Exchange gains and losses arising on the settlement of monetary items or on translating monetary items at rates different from those at which they were translated on initial recognition during the year or in previous financial statements are recognised in profit or loss in the year in which they arise.

Translation of foreign operations: The financial statements of foreign operations are translated using the principles and procedures mentioned above, since these businesses are carried on as if it is an extension of the Company's operations.

# Group Companies:

The results and financial position of foreign operations (none of which has the currency of a hyperinflationary economy) that have a functional currency different from the presentation currency are translated into the presentation currency as follows:

- assets and liabilities are translated at the closing rate at the date of that balance sheet
- income and expenses are translated at average exchange rates
- All resulting exchange differences are recognised in other comprehensive income

When a foreign operation is sold, the associated exchange differences are reclassified to profit or loss, as part of the gain or loss on sale. Goodwill and fair value adjustments arising on the acquisition of a foreign operation are treated as assets and liabilities of the foreign operation and translated at the closing rate

### m. Employee benefits

Employee benefits include Provident Fund, Employee State Insurance scheme, Gratuity, Compensated absences and Share based payments.

### i) Defined contribution plans

The group contributions to Provident Fund and Employee State Insurance scheme are considered as contribution to defined contribution plan and charged as an expense based on the amount of contributions required to be made as and when services are rendered by the employees.

# ii) Defined benefit plans

For defined benefit plans in the form of gratuity, the cost of providing benefits is determined using the Projected Unit Credit method, with actuarial valuations being carried out at each balance sheet date. Re-measurement, comprising actuarial gains and losses, the effect of the changes to the asset ceiling and the return on plan asset, is reflected immediately in the balance sheet with a charge or credit recognized in other

comprehensive income in the period in which they occur. Re-measurement recognized in other comprehensive income is reflected immediately in retained earnings and is not reclassified to profit or loss. Past service cost is recognized in profit and loss in the period of a plan amendment. Net interest is calculated by applying the discount rate at the beginning of the period to the net defined liability or asset.

### iii) Short-term obligations

The undiscounted amount of short-term employee benefits expected to be paid in exchange for the services rendered by employees are recognised during the year when the employees render the related services.

These benefits include performance incentive and compensated absences which are expected to be settled within twelve months after the end of the period in which the employee renders the related service.

The cost of short-term compensated absences is accounted as under:

- (a) in case of accumulated compensated absences, when employees render the services that increase their entitlement of future compensated absences;
- (b) in case of non-accumulating compensated absences, when the absences occur.

#### iv) Other long-term employee benefit obligations

The liabilities for compensated absences are not expected to be settled wholly within 12 months after the end of the period in which the employees render the related service. They are therefore measured as the present value of expected future payments to be made in respect of services provided by employees up to the end of the reporting period using the projected unit credit method. The benefits are discounted using the market yields at the end of the reporting period that have terms approximating to the terms of the related obligation. Remeasurements as a result of experience adjustments and changes in actuarial assumptions are recognised in profit or loss.

The obligations in relation to compensated absences are presented as current liabilities in the balance sheet as the group does not have an unconditional right to defer settlement for at least 12 months after the reporting period, regardless of when the actual settlement is expected to occur.

### v) Share-based payments

The Group operates a number of equity settled, employee share based compensation plans, under which the Group receives services from employees as consideration for equity shares

for the year ended March 31, 2024

### of the Company. The Group has granted stock options to its employees.

The fair value of the employees services received in exchange for the grant of the options is determined by reference to the fair value of the options as at the Grant Date and is recognised as an 'employee benefits expenses' with a corresponding increase in equity. The total expense is recognised over the vesting period which is the period over which the applicable vesting condition is to be satisfied. The total amount to be expensed is determined by reference to the fair value of the options granted:

- 1. including any market performance conditions (e.g., the entity's share price)
- 2. excluding the impact of any service and nonmarket performance vesting conditions, and
- 3. including the impact of any non-vesting conditions

At the end of each period, the entity revises its estimates of the number of options that are expected to vest based on the non-market vesting and service conditions. It recognises the impact of the revision to original estimates, if any, in profit or loss, with a corresponding adjustment to equity.

### n. Treasury shares (Shares held by the ESOP Trust)

The Company has created an Etechaces Employee Stock Option Plan Trust (ESOP Trust) for providing share-based payment to its employees under Employee Stock Option Plan 2014 ("ESOP- 2014") and Employee Stock Option Plan 2020 ("ESOP – 2020"). The Company uses Trust as a vehicle for transferring shares to employees under the employee remuneration schemes. The Company allots shares to ESOP Trust. The Company treats ESOP trust as its extension and shares held by ESOP Trust are treated as treasury shares. Share options exercised during the reporting year are settled with treasury shares.

o. Leases

### Group Company as a lessee:

Leases are recognised as a right-of-use asset and a corresponding liability at the date at which the leased asset is available for use by the Group Company. Contracts may contain both lease and non-lease components.

### Lease liabilities:

Assets and liabilities arising from a lease are initially measured on a present value basis. Lease liabilities include the net present value of the future lease payments.

The lease payments include fixed payments (including in substance fixed payments) less any lease incentives receivable, variable lease payments that depend on an index or a rate and amounts expected to be paid under residual value guarantees. The lease payments also include the exercise price of a purchase option reasonably certain to be exercised by the group and payments of penalties for terminating the lease, if the lease term reflects the group exercising the option to terminate. Variable lease payments that do not depend on an index or a rate are recognised as expenses in the period in which the event or condition that triggers the payment occurs. Lease payments to be made under reasonably certain extension options are also included in the measurement of the liability.

The lease payments are discounted using the lessee's incremental borrowing rate. Lease payments are allocated between principal and finance cost.

The finance cost is charged to profit or loss over the lease period so as to produce a constant periodic rate of interest on the remaining balance of the liability for each period.

### **Right-of-use assets:**

Right-of-use assets are measured at cost comprising the amount of the initial measurement of lease liability and lease payments made before the commencement date.

Right-of-use assets are depreciated over the lease term on a straight-line basis. Right-of-use assets are measured at cost, less any accumulated depreciation and impairment losses, and adjusted for any remeasurement of lease liabilities. The cost of rightof-use assets includes the amount of lease liabilities recognised, and lease payments made at or before the commencement date less any lease incentives received.

Right-of-use assets are depreciated over the asset's lease term on a straight-line basis.

#### Short term leases and leases of low value assets:

Payments associated with short-term leases of equipment and all leases of low-value assets are recognised on a straight-line basis as an expense in profit or loss. Short-term leases are leases with a lease term of 12 months or less. Low-value assets comprise small items of office equipment including IT equipment.

# p. Earnings per share (EPS)

Basic earnings per share are computed by dividing the profit after tax by the weighted average number of equity shares outstanding during the year excluding treasury shares. Diluted earnings per share is computed by dividing the profit after tax as adjusted for dividend, interest and other charges to expense or income relating to the dilutive potential equity shares, by the weighted average number of equity shares considered for deriving basic earnings per share and the weighted average number of equity shares which could have been issued on the conversion of all dilutive potential equity shares, except where results are anti-dilutive.

# Notes forming part of the Consolidated Financial Statements

for the year ended March 31, 2024

#### q. Cash and cash equivalents

For the purpose of presentation in the statement of cash flows, cash and cash equivalents includes cash on hand, other short term, highly liquid investments with original maturities of three months or less that are readily convertible to known amounts of cash and which are subject to an insignificant risk of change in value

#### r. Trade Payables

These amounts represent liabilities for goods and services provided to the Company prior to the end of the financial year which are unpaid. The amounts are unsecured and are usually paid within 30 days of recognition. Trade and other payables are presented as current liabilities unless payment is not due within 12 months after the reporting period. They are recognised initially at their fair value and subsequently measured at amortised cost using the effective interest method.

# s. Income Taxes

The income tax expense or credit for the period is the tax pavable on the current period's taxable income based on the applicable income tax rate adjusted by changes in deferred tax assets and liabilities attributable to temporary differences and to unused tax losses.

The current income tax charge is calculated on the basis of the tax laws enacted or substantively enacted at the end of the reporting period. Management periodically evaluates positions taken in tax returns with respect to situations in which applicable tax regulation is subject to interpretation. It establishes provisions where appropriate on the basis of amounts expected to be paid to the tax authorities.

Deferred income tax is recognised on temporary differences arising between the tax bases of assets and liabilities and their carrying amounts in the financial statements. Deferred tax liabilities are generally recognised for all taxable temporary differences. Deferred tax assets are generally recognised for all deductible temporary differences and unused tax losses to the extent that is probable that tax profits will be available against which those deductible temporary differences can be utilized.

Deferred income tax is determined using tax rates (and laws) that have been enacted or substantially enacted by the end of the reporting period and are expected to apply when the related deferred income tax asset is realised or the deferred income tax liability is settled.

Deferred tax assets and liabilities are offset when there is a legally enforceable right to offset current tax assets and liabilities and when the deferred tax balances relate to the same taxation authority. Current tax assets and tax liabilities are offset where the entity has a legally enforceable right to offset and intends

either to settle on a net basis, or to realise the asset and settle the liability simultaneously.

Current and deferred tax is recognised in profit or loss, except to the extent that it relates to items recognised in other comprehensive income or directly in equity. In this case, the tax is also recognised in other comprehensive income or directly in equity, respectively.

### t. Provisions and contingencies

A provision is recognized when the Company has a present legal or constructive obligation as a result of past event and it is probable that an outflow of resources will be required to settle the obligation, in respect of which a reliable estimate can be made. Provisions are measured at the present value of management's best estimate of the expenditure required to settle the present obligation at the end of the reporting period. The discount rate used to determine the present value is a pre-tax rate that reflects current market assessments of the time value of money and the risks specific to the liability. The increase in the provision due to the passage of time is recognised as interest expense. These are reviewed at each balance sheet date and adjusted to reflect the current best estimates.

# **Contingent liabilities and contingent assets**

Contingent liabilities are disclosed when there is a possible obligation arising from past events, the existence of which will be confirmed only by the occurrence or non-occurrence of one or more uncertain future events not wholly within the control of the Company or a present obligation that arises from past events where it is either not probable that an outflow of resources will be required to settle or a reliable estimate of the amount cannot be made. Contingent assets are not recognised in consolidated financial statements since this may result in the recognition of income that may never be realised. However, when the realisation of income is virtually certain, then the related asset is not a contingent asset and its recognition is appropriate. A contingent asset is disclosed, where an inflow of economic benefits is probable. However, contingent assets are assessed continually and if it is virtually certain that an inflow of economic benefits will arise, the asset and related income are recognised in the period in which the change occurs.

## u. Financial Instruments

A financial instrument is any contract that gives rise to a financial asset of one entity and a financial liability or equity instrument of another entity.

# **Financial Assets**

# **Classification**:

The Group classifies its financial assets in the following measurement categories

for the year ended March 31, 2024

- those to be measured subsequently at fair value (either through other comprehensive income or through profit and loss), and
- those measured at amortized cost.

The classification depends on the entity's business model for managing the financial assets and the contractual terms of the cash flows.

# **Initial Recognition**:

At initial recognition, the group measures a financial asset at its fair value plus, in the case of a financial asset not at fair value through profit or loss, transaction costs that are directly attributable to the acquisition of the financial asset. Transaction costs of financial assets carried at fair value through profit or loss are expensed in profit or loss.

# Subsequent measurement:

After initial measurement, financial assets classified at amortised cost are subsequently measured at amortised cost using the effective interest rate (EIR) method. Amortised cost is calculated by taking into account any discount or premium on acquisition and fees or costs that are an integral part of the EIR. The EIR amortisation is included in finance income in the profit or loss.

Financial assets at fair value through other comprehensive income are carried at fair value at each reporting date. Fair value changes are recognized in the other comprehensive income (OCI). However, the group recognizes interest income, impairment losses and reversals and foreign exchange gain or loss in the statement of profit and loss. On de-recognition of the financial asset other than equity instruments, cumulative gain or loss previously recognised in OCI is reclassified to statement of profit and loss.

Any financial asset that does not meet the criteria for classification as at amortized cost or as financial assets at fair value through other comprehensive income, is classified as financial assets at fair value through profit or loss. Financial assets at fair value through profit or loss are fair valued at each reporting date with all the changes recognized in the statement of profit and loss.

# Equity investments

All equity investments in scope of Ind AS 109 are measured at fair value. The Group may make an irrevocable election to present in other comprehensive income subsequent changes in the fair value. The Group makes such election on an instrument-by instrument basis. The classification is made on initial recognition and is irrevocable.

If the Group decides to classify an equity instrument as at FVTOCI, then all fair value changes on the instrument, excluding dividends, are recognized in the OCI. There is no recycling of the amounts from OCI to statement of profit or loss, even on sale of investment.

However, the Group may transfer the cumulative gain or loss within equity.

Equity instruments included within the FVTPL category are measured at fair value with all changes recognized in the statement of profit and loss.

Equity investments in associates are measured at cost. The investments are reviewed at each reporting date to determine whether there is any indication of impairment considering the provisions of Ind AS 36 'Impairment of Assets'. If any such indication exists, policy for impairment of non-financial assets is followed.

# Impairment of financial assets

The group assesses on a forward looking basis the expected credit losses associated with its assets carried at amortised cost and FVOCI debt instruments. The impairment methodology applied depends on whether there has been a significant increase in credit risk. Note 31 details how the group determines whether there has been a significant increase in credit risk

For trade receivables only, the group applies the simplified approach permitted by Ind AS 109 Financial Instruments, which requires expected lifetime losses to be recognised from initial recognition of the receivables.

# **De-recognition of financial assets**

A financial asset is derecognized only when

- The group has transferred the rights to receive cash flows from the financial asset or
- · retains the contractual rights to receive the cash flows of the financial asset, but assumes a contractual obligation to pay the cash flows to one or more recipients.

Where the group has transferred an asset, the group evaluates whether it has transferred substantially all risks and rewards of ownership of the financial asset. In such cases, the financial asset is derecognised. Where the group has not transferred substantially all risks and rewards of ownership of the financial asset, the financial asset is not derecognised.

Where the group has neither transferred a financial asset nor retains substantially all risks and rewards of ownership of the financial asset, the financial asset is derecognised if the group has not retained control of the financial asset. Where the group retains control of the financial asset, the asset is continued to be recognised to the extent of continuing involvement in the financial asset

# **Income recognition**

# Interest income

Interest income from financial assets at fair value through profit or loss is disclosed as interest income within other income. Interest income on financial assets at amortised cost and financial assets at FVOCI

# Notes forming part of the Consolidated Financial Statements

for the year ended March 31, 2024

is calculated using the effective interest method is recognised in the statement of profit and loss as part of other income.

Interest income is calculated by applying the effective interest rate to the gross carrying amount of a financial asset except for financial assets that subsequently become credit-impaired. For credit-impaired financial assets the effective interest rate is applied to the net carrying amount of the financial asset (after deduction of the loss allowance).

# **Financial liabilities and equity instruments**

# Initial recognition and measurement

Financial liabilities are recognised initially at fair value minus transaction costs that are directly attributable to the issue of financial liabilities. Financial liabilities are classified as subsequently measured at amortized cost. Any difference between the proceeds (net of **v**. transaction costs) and the redemption amount is recognised in the Statement of Profit and Loss over the period of the borrowings using the effective rate of interest.

# Subsequent measurement

After initial recognition, financial liabilities are subsequently measured at amortised cost using the EIR method. Gains and losses are recognised in Statement of Profit or Loss when the liabilities are derecognised as well as through the EIR amortisation process.

Amortised cost is calculated by taking into account any discount or premium on acquisition and fees or costs that are an integral part of the EIR. The EIR amortisation is included as finance costs in the statement of profit and loss.

# **De-recognition of financial liabilities**

A financial liability is derecognised when the obligation under the liability is discharged or cancelled or expires. When an existing financial liability is replaced by another from the same lender on substantially different terms, or the terms of an existing liability are substantially modified, such an exchange or modification is treated as the de-recognition of the original liability and the recognition of a new liability. The difference in the respective carrying amounts is recognised in the statement of profit and loss.

#### **Equity instruments**

An equity instrument is any contract that evidences a residual interest in the assets of any entity after deducting all of its liabilities. Equity instruments issued by the group are recognised at the proceeds received, net of direct issue costs.

# v. Offsetting Financial Instruments

Financial assets and financial liabilities are offset and the net amount is reported in the balance sheet where there is a legally enforceable right to offset the recognised amounts and there is an intention to

settle on a net basis or realize the asset and settle the liability simultaneously. The legally enforceable right must not be contingent on future events and must be enforceable in the normal course of business and in the event of default, insolvency.

# w. Segment Information

Operating segments are reported in a manner consistent with the internal reporting provided to the chief operating decision maker. Refer Note 29.

## x. Exceptional items

Exceptional items include income or expense that are considered to be part of ordinary activities, however are of such significance and nature that separate disclosure enables the user of the financial statements to understand the impact in a more meaningful manner.

#### Contributed Equity

The transaction costs of an equity transaction are accounted for as a deduction from equity (net of any related income tax benefit) to the extent they are incremental costs directly attributable to the equity transaction that otherwise would have been avoided

The transaction costs incurred with respect to the Initial Public Offer (IPO of the Holding Company as reduced by the amount recovered from the selling shareholders are allocated between issue of new equity shares and listing of existing equity shares. The costs attributable to issuance of new equity shares is recognised in equity. The remaining costs attributable to listing of existing equity shares is recognised in profit or loss.

### z. Rounding of amounts

All amounts disclosed in the financial statements and notes have been rounded off to the nearest lakh as per the requirement of Schedule III Division (II), unless otherwise stated. An amount of (0) represents amount less than ₹ 50,000 and 0 represents amount more than ₹ 50.000.

# Note 3: Critical estimates and Judgements

The preparation of consolidated financial statements requires the use of accounting estimates which, by definition, will seldom equal the actual results. Management also needs to exercise judgement in applying the group's accounting policies.

This note provides an overview of the areas that involved a higher degree of judgement or complexity, and of items which are more likely to be materially adjusted due to estimates and assumptions turning out to be different than those originally assessed. Detailed information about each of these estimates and judgements is included in relevant notes together with information about the basis of calculation for each affected line item in the consolidated financial statements.

for the year ended March 31, 2024

### Critical estimates and judgements

The areas involving critical estimates or judgements are:

- Estimated useful life of tangible assets – Management reviews its estimate of the useful lives of property, plant and equipment at each reporting date, based on • Contingent liabilities - Refer Note 24(i) the expected utility of the assets. Uncertainties in these • Share based payments – Refer Note 25 estimates relate to technical and economy obsolescence that may change the utility of property, plant and equipment. Reasonable changes in assumptions are not expected to have a significant impact on the amounts as at the balance sheet date.
- Estimation of defined benefit obligation Refer Note 12
- Recognition of deferred tax assets for carried forward tax losses – Refer Note 22(b)
  - Leases Refer Note 4(b)

Estimates and judgements are continually evaluated. They are based on historical experience and other factors, including expectations of future events that may have a financial impact on the group and that are believed to be reasonable under the circumstances.

# Notes forming part of the Consolidated Financial Statements

for the year ended March 31, 2024

# Note 4(a): Property, plant and equipment

Particulars	Computers	Office Equipments	Furniture & Fixtures	Leasehold Improvements	Total
Year ended March 31, 2023					
Gross carrying amount					
Opening gross carrying amount	6,084	636	857	2,157	9,734
Acquisition of subsidiary (refer note 33)	13	10	2	-	25
Additions	3,071	325	554	1,995	5,945
Disposals	(961)	(78)	(51)	(816)	(1,906)
Closing gross carrying amount	8,207	893	1,362	3,336	13,798
Accumulated Depreciation					
Opening accumulated depreciation	3,928	490	355	1,368	6,141
Acquisition of subsidiary (refer note 33)	8	6	1	-	15
Depreciation charge for the year	1,543	129	154	693	2,519
Disposals	(768)	(82)	(49)	(819)	(1,718)
Closing accumulated depreciation	4,711	543	461	1,242	6,957
Net carrying amount as at March 31, 2023	3,496	350	901	2,094	6,841
Year ended March 31, 2024					
Gross carrying amount					
Opening gross carrying amount	8,207	893	1,362	3,336	13,798
Additions	3,573	365	532	1,828	6,298
Disposals	(323)	(14)	-	-	(337)
Closing gross carrying amount	11,457	1,244	1,894	5,164	19,759
Accumulated Depreciation					
Opening accumulated depreciation	4,711	543	461	1,242	6,957
Depreciation charge for the year	2,299	215	230	1,267	4,011
Disposals	(311)	(14)	-	-	(325)
Closing accumulated depreciation	6,699	744	691	2,509	10,643
Net carrying amount as at March 31, 2024	4,758	500	1,203	2,655	9,116

# Refer note 24(ii) for capital commitments related to property, plant and equipment.

### Note 4(b): Leases

This note provides information for the leases where the Group is a lessee. The Group has taken various offices and office furnitures on lease. Rental contracts are typically made for fixed periods of 1 year to 9 years, but may have extension options as described in (iv) below.

### (i) Amount recognised in balance sheet

- The balance sheet shows the following amount relating to leases:
- (a) Right of use assets

			(₹ in Lakhs)
Particulars	Right-of-use assets - Office premises	Right-of-use assets - Furnitures & Office Equipments	Total
Year ended March 31, 2023			
Gross carrying amount			
Opening gross carrying amount	18,457	655	19,112
Additions	10,078	-	10,078
Disposals	(987)	-	(987)
Closing gross carrying amount	27,548	655	28,203

## (₹ in Lakhs)

(₹ in Lakhs)

for the year ended March 31, 2024

# Note 4(b): Leases (Contd.)

			(< In Lakhs)
Particulars	Right-of-use assets - Office premises	Right-of-use assets - Furnitures & Office Equipments	Total
Accumulated depreciation			
Opening accumulated depreciation	4,522	171	4,693
Depreciation charge for the year	3,494	74	3,568
Disposals	(195)	-	(195)
Closing accumulated depreciation	7,821	245	8,066
Net carrying amount as at March 31, 2023	19,727	410	20,137
Year ended March 31, 2024			
Gross carrying amount			
Opening gross carrying amount	27,548	655	28,203
Additions	10,132	-	10,132
Disposals	(4,573)	(655)	(5,228)
Closing gross carrying amount	33,107	-	33,107
Accumulated depreciation			
Opening accumulated depreciation	7,821	245	8,066
Depreciation charge for the year	4,475	63	4,538
Disposals	(1,609)	(308)	(1,917)
<b>Closing accumulated depreciation</b>	10,687	-	10,687
Net carrying amount as at March 31, 2024	22,420	-	22,420

### (b) Lease liabilities

Movement in lease liabilities during the year

		(₹ in Lakhs)
Particulars	As at March 31, 2024	As at March 31, 2023
Opening Balance	22,659	15,936
Addition	9,818	9,738
Termination	(4,026)	(829)
Finance cost	2,599	2,083
Payment of lease liabilities	(5,717)	(4,269)
Closing Balance	25,333	22,659

Break up of current and non-current lease liabilities:

		(₹ in Lakhs)
Particulars	As at March 31, 2024	As at March 31, 2023
Current	3,925	3,284
Non current	21,408	19,375
Total	25,333	22,659

# Notes forming part of the Consolidated Financial Statements

for the year ended March 31, 2024

# Note 4(b): Leases (Contd.)

- (ii) Amounts recognised in statement of profit and loss
- The statement of profit or loss shows the following amount relating to leases:

# Particulars

- a) Depreciation charge on right of use assets [refer note 18
- Office premises
- Furnitures & Office Equipments

#### Total (a)

- (b) Interest on lease liablities (included in finance cost) [ref
- (c) Expense relating to short term leases (included in rent other expenses) [refer note 21]

#### Total (a+b+c)

Lakhs.)

#### (iv) Extension and termination options:

Extension and termination options are included in a number of leases. These are used to maximize operational flexibility in terms of managing the assets used in the group's operations. The extension and termination options held are exercisable by both the Group and the respective lessor.

### (v) Critical judgements in determining the lease term:

In determining the lease term, management considers all facts and circumstances that create an economic incentive to exercise an extension option, or not exercise a termination option. Extension options (or periods after termination options) are only included in the lease term if the lease is reasonably certain to be extended (or not terminated).

- For leases, the following factors are normally the most relevant:
- (or not terminate).
- reasonably certain to extend (or not terminate).
- disruption required to replace the leased asset.

Most extension options in leases have been included in the lease liability, because the Group could not replace the assets without significant cost or business disruption.

The lease term is reassessed if an option is actually exercised (or not exercised) or the Group becomes obliged to exercise (or not exercise) it. The assessment of reasonable certainty is only revised if a significant event or a significant change in circumstances occurs, which affects this assessment, and that is within the control of the lessee.

# Note 5: Intangible assets

# Particulars

# Year ended March 31, 2023 Gross carrying amount

Opening gross carrying amount Acquisition of subsidiary (refer note 33) Additions Disposals Closing gross carrying amount Accumulated amortisation

		(₹ in Lakhs)
	Year ended March 31, 2024	Year ended March 31, 2023
8]:		
	4,475	3,494
	63	74
	4,538	3,568
efer note 17]	2,599	2,083
t under	306	294
	7,443	5,945

(iii) The total cash outflow for leases for the year ended March 31, 2024 was ₹ 5,717 Lakhs (March 31, 2023 - ₹ 4,263

a) a) If there are significant penalties to terminate (or not extend), the Group is typically reasonably certain to extend

b) If any leasehold improvements are expected to have a significant remaining value, the Group is typically

c) Otherwise, the Group considers other factors including historical lease durations and the costs and business

Computer Software	(₹ in Lakhs) Goodwill [Refer note 33]
998	2,218
3	-
614	1,553
(3)	-
1,612	3,771

for the year ended March 31, 2024

# Note 5: Intangible assets (Contd.)

		(₹ in Lakhs)
Particulars	Computer Software	Goodwill [Refer note 33]
Opening accumulated amortisation	738	-
Acquisition of subsidiary (refer note 33)	1	-
Amortisation charge for the year	295	
Disposals	(2)	
Closing accumulated amortisation	1,032	-
Net carrying amount as at March 31, 2023	580	3,771
Year ended March 31, 2024		
Gross carrying amount		
Opening gross carrying amount	1,612	3,771
Additions	298	-
Disposals	-	-
Closing gross carrying amount	1,910	3,771
Accumulated amortisation		
Opening accumulated amortisation	1,032	
Amortisation charge for the year	323	
Disposals	-	-
Closing accumulated amortisation	1,355	-
Net carrying amount as at March 31, 2024	555	3,771

Details of carrying amount of goodwill allocated to cash generating units (CGUs):

		(₹ in Lakhs)
Particulars	As at March 31, 2024	As at March 31, 2023
Cash generating units (CGUs)		
Visit Group	2,218	2,218
Myloancare Ventures Private Limited	1,553	1,553
Total	3,771	3,771

#### Impairment testing of goodwill

For the purpose of impairment testing, goodwill acquired in a business combination is allocated to the cash generating unit (CGU), which benefits from the synergies of the acquisition. Goodwill is tested for impairment at least annually. Impairment is recognised, when the carrying amount of cash generating units (CGU) including goodwill, exceeds the estimated recoverable amount of CGU.

The recoverable amount of CGUs is determined based on the fair value less cost of disposal or value in use, whichever is higher as required to be assessed under Ind-AS 36. The fair value of a CGU is determined based on the recent round of funding or value-in-use determined based on discounted future cash flows. For calculation of discounted future cash flows, the key assumptions used by the Group are discount rate, long term growth rate, capital outflow and working capital requirements, etc. The assumptions are taken on the basis of past trends and management estimates and judgement. The discount rate is based on the Weighted Average Cost of Capital (WACC).

- a) Visit Group (constituting Visit Internet Services Private Limited and Visit Health Private Limited): The Group has determined the fair value of the CGU pertaining to Visit Group investment basis the subsequent divestment transaction of the share capital of VISPL and VHPL which exceeds its carrying amount as on March 31, 2024 and accordingly, no impairment was recognised. Refer note 39(c) for detailed information related to divestment.
- b) Myloancare Ventures Private Limited (MVPL): The recoverable amount of the MVPL CGU has been determined based on management reviewed financial projections supported by valuation report obtained from merchant banker. The pre-tax discount rate applied to cash flow projections for impairment testing during the current year is 20.10% (March 31, 2023: 20.10%) and cash flows beyond the five-year period are extrapolated using a 3.00% (March 31, 2023: 3.00%) growth rate which is consistent with the industry forecasts. As a result of the analysis, management did not identify any impairment for this CGU and accordingly, there is no need for impairment of goodwill.

# Notes forming part of the Consolidated Financial Statements

for the year ended March 31, 2024

An analysis of the sensitivity of the computation to change in key assumptions based on reasonable probability did not identify any possible scenario in which the recoverable amount of the CGU would decrease below its carrying amount.

# Note 6: Financial assets

# Note 6(a): Investments

Non-current investments

	As at March 31, 2024			As at March 31, 2023		
Particulars	Number	Face value (₹)	(₹ in Lakhs)	Number	Face value (₹)	(₹ in Lakhs)
A. Investment in equity instruments (fully paid up)						
(i) Associate Company (at equity method)						
Unquoted						
Visit Health Private Limited	415,293	10	3,073	270,782	10	1,986
YKNP Marketing Management LLC	108	AED 1000	1,471	108	AED 1000	1,679
Sub-total			4,544			3,665
<ul> <li>(ii) Others (at fair value through profit or loss)</li> </ul>						
Unquoted						
Swasth Digital Health Foundation	5,000	100	5	5,000	100	5
Sub-total			5			5
Total (A)			4,549			3,670
B. Investments in debentures and bonds (fully paid up)						
(i) Associate Company (at equity method)						
Unquoted						
Visit Health Private Limited	-	-	-	144,511	738	1,081
Sub-total			-			1,081
(ii) Corporate Bonds						
(at amortised cost)						
Unquoted						
0% Tata Industries Limited 16/01/2026 INE760E08166	1,300	1,000,000	15,485	-	-	-
Sub-total			15,485			-
Quoted						
0% Kotak Mahindra Investments Limited 19/05/2026 INE975F07IB2	3,000	100,000	3,273	-	-	-
0% Kotak Mahindra Investments Limited 29/01/2026 INE975F07HV2	550	1,000,000	4,761	-	-	-
7.85% ICICI Housing Finance Limited 12/05/2028 INE071G07603	2,500	100,000	2,657	-	-	
7.91% Tata Capital Limited 03/12/2026 INE306N07N07	1,500	100,000	1,569	-	-	-
8.05% HDB Financial Services Limited 08/08/2029 INE756I07EV7	100	1,000,000	1,050	-	-	-

for the year ended March 31, 2024

# Note 6: Financial assets (Contd.)

	As at March 31, 2024			As at March 31, 2023		
Particulars	Number	Face value (₹)	(₹ in Lakhs)	Number	Face value (₹)	(₹ in Lakhs)
8.12% Aditya Birla Finance Limited 06/03/2028 INE860H07II7	2,500	100,000	2,514	-	-	-
8.30% Aditya Birla Finance Limited 16/09/2026 INE860H07IJ5	2,500	100,000	2,515	-	-	-
9.30% Mahindra & Mahindra Financial Services Limited 18/01/2027 INE774D07SW9	500,000	1,000	5,607	-	-	-
8.00% Mahindra & Mahindra Financial Services Limited 24/07/2027 INE774D08MK5	50,000	1,000	536	-	-	-
9.00% Mahindra & Mahindra Financial Services Limited 06/06/2026 INE774D08MA6	50,000	1,000	544	-	-	-
8.14% Axis Finance Limited 21/02/2029 INE891K07937	7,500	100,000	7,570	-	-	-
8.29% Axis Finance Limited 26/02/2027 INE891K07903	2,500	100,000	2,524	-	-	-
9.05% HDFC Bank Limited 16/10/2028 INE040A08732	500	1,000,000	5,402	-	-	-
8.15% L&T Finance Holding Limited 01/03/2028 INE027E07CL7	500	100,000	505	-	-	-
8.19% Axis Finance Limited 29/01/2029 INE891K07929	2,500	100,000	2,535	-	-	-
8.13% L&T Finance Holding Limited 23/03/2029 INE498L07020	8,000	100,000	8,114	-	-	-
7.77% HDFC Bank Limited 28/06/2027 INE040A08823	250	1,000,000	2,625	-	-	-
8.10% Bajaj Finance Limited 08/01/2027 INE296A07SR9	5,000	100,000	5,109	-	-	-
8.16% Aditya Birla Finance Limited 14/02/2029 INE860H07IW8	5,000	100,000	5,051	-	-	-
8.35% Axis Finance Limited 07/05/2027 INE891K07952	5,000	100,000	5,027	-	-	-
8.45% Bajaj Finance Limited 29/09/2026 INE296A08805	50	1,000,000	525	-	-	-
8.24% HDB Financial Services Limited 06/04/2027 INE756I07EX3	2,500	100,000	2,522	-	-	-
Sub-total (at fair value through other comprehensive income)			72,535			-
Quoted						
8.83% ONGC Petro Additions Limited 10/03/2025 INE163N08115	10	1,000,000	102	-	-	-
Sub-total			102			-
Total (B)			88,122			1,081

# Notes forming part of the Consolidated Financial Statements

for the year ended March 31, 2024

# Note 6: Financial assets (Contd.)

	Asa	at March 31,	2024	As at March 31, 2023			
Particulars	Number	Face value (₹)	(₹ in Lakhs)	Number	Face value (₹)	(₹ in Lakhs)	
C. Investments - others							
(at fair value through profit or loss)							
Unquoted							
Investment in Wakala deposit	-	-	821	-	-	1,234	
Total (C)			821			1,234	
Total (A+B+C)			93,492			5,985	
Aggregate amount of quoted investments and market value thereof			72,637			-	
Aggregate amount of unquoted investments			20,855			5,985	
Aggregate amount of impairment in value of investments			-			-	
Notes:							
(i) Face value is in Indian Rupees unless	otherwise	hatets					

- (i) Face value is in Indian Rupees unless otherwise stated.
- Docprime Technologies Private Limited now holds 4,15,293 equity shares.

# **Note 6: Financial assets**

#### Note 6(a): Investments

**Current Investments** 

#### Particulars

A. Investments in equity instruments - Quoted (At fair value through profit or loss) Star Health and Allied Insurance Company Limited

# Total (A)

# B. Investment in mutual funds - Unquoted

(At fair value through profit or loss) Aditya Birla Sun Life Nifty SDL Plus PSU Bond Sep 2026 60:40 Index Fund - Direct - Growth Axis Banking & PSU Debt Fund - Dir - Growth Bandhan Liquid Fund - Direct - Growth Kotak Liquid Fund - Direct - Growth Axis Liquid Fund - Direct Growth Axis Money Market Fund- Direct - Growth

Bandhan Ultra Short Term Fund - Direct -Growth

ICICI Prudential Money Market Fund - Direct -Growth

HDFC Ultra Short Term Fund - Direct - Growth HSBC Liquid Fund - Direct - Growth

(ii) During the year ended March 31, 2024, Visit Health Private Limited (Associate of Docprime Technologies Private Limited) converted its outstanding Compulsory Convertible debentures into equity shares. On conversion, Docprime Technologies Private Limited (Wholly owned Subsidiary) received 1,44,511 equity shares in lieu of conversion of 1,44,511 Compulsory Convertible debentures in the ratio of 1:1. Accordingly post conversion,

As at Marc	ch 31, 2024	As at Marc	ch 31, 2023
Number	(₹ in Lakhs)	Number	(₹ in Lakhs)
111,120	604	111,120	576
	604		576
14,301,344	1,609	14,301,344	1,500
74,278	1,823	74,278	1,700
-	-	120,740	3,282
-	-	48,427	2,203
-	-	146,270	3,658
-	-	153,907	1,874
10,097,372	1,418	28,201,984	3,689
835,193	2,917	690,505	2,239
19,521,545	2,750	23,533,976	3,084
-	-	20,353	456

for the year ended March 31, 2024

# Note 6: Financial assets (Contd.)

head in the second s	As at Marc	ch 31, 2024	As at March 31, 2023		
Particulars	Number	(₹ in Lakhs)	Number (₹ in Lakhs)		
Nippon India Liquid Fund - Direct - Growth	-	-	81,570	4,492	
DSP Liquidity Fund - Direct - Growth	53,886	1,860	120,845	3,888	
DSP Ultra Short Term Fund - Direct - Growth	26,273	884	54,916	1,718	
UTI Overnight Fund - Direct - Growth	3,204	105	-		
Aditya Birla Sun life Low Duration Fund - Direct - Growth	186,132	1,227	-		
ICICI Prudential Nifty PSU Bond Plus SDL Sep 2027 40:60 Index Fund	17,189,312	1,929	17,189,312	1,800	
ICICI Prudential Liquid Fund - Direct - Growth	310,416	1,110	1,522,998	5,074	
TATA Liquid Fund - Direct - Growth	27,795	1,059	32,507	1,154	
TATA Money Market Fund - Direct - Growth	-	-	32,572	1,319	
UTI Liquid Cash Plan - Regular - Growth	-	-	16,400	601	
UTI Money Market Fund - Direct - Growth	12,893	366	78,777	2,076	
Invesco India Money Market Fund - Direct plan - Growth	7,118	204	91,450	2,441	
Invesco India Liquid Fund - Direct - Growth	27,294	905	38,283	1,183	
ICICI Prudential Overnight Fund-Direct Plan- Growth	-	-	19,096	231	
UTI Liquid Fund - Direct - Growth	28,608	1,132	159,254	5876	
Aditya Birla Sunlife Corporate Bond Fund - Regular - Growth	2,182,021	2,220	-		
Axis Ultra Short Fund- Direct - Growth	22,109,539	3,139	-		
Bandhan Liquid Fund - Regular - Growth	43,354	1,255	-		
Baroda BNP Paribas Liquid Fund - Direct - Growth	3,596	100	-		
HSBC Ultra Short Duration Fund - Direct - Growth	36,079	451	-		
ICICI Prudential Banking & PSU Debt Fund - Regular - Growth	3,563,779	1,057	-		
ICICI Prudential Savings Fund - Direct - Growth	307,230	1,535	-		
ICICI Prudential Ultra Short Fund - Direct - Growth	6,134,286	1,670	-		
Kotak Corporate Bond Fund - Direct - Growth	29,895	1,057	-		
Mirae Asset Liquid Fund - Direct - Growth	57,462	1,465	-		
Nippon India Money Market Fund - Direct - Growth	137,008	5,236	-		
Nippon India Overnight Fund - Direct - Growth	43,476	56	-		
SBI Liquid Fund - Direct - Growth	32,080	1,212	-	-	
otal (B)		41,751		55,538	
Investment in Bonds - Quoted					
(at fair value through other comprehensive income)					
8.83% ONGC Petro Additions Limited 10/03/2025 INE163N08115	-	-	10	111	
otal (C)		-		111	
otal current investments (A+B+C)		42,355		56,225	

# Notes forming part of the Consolidated Financial Statements

for the year ended March 31, 2024

# Note 6: Financial assets (Contd.)

#### Particulars

Aggregate amount of quoted investments and market value thereof Aggregate amount of unquoted investments Aggregate amount of impairment in value of investments

Note 6(b): Loans

# Particulars

Current Unsecured, considered good Loan to employees Total Break-up of security details Loans considered good - secured Loans considered good - unsecured Loans which have significant increase in credit risk Loans - credit impaired Total Loss allowance **Total Loans** 

Note 6(c): Loans towards financing activities

## Pa

Particulars	As at March 31, 2024	As at March 31, 2023
Non-current	612	754
Loss allowance	(104)	(7)
Total	508	747
Current	738	484
Loss allowance	(273)	(4)
Total	465	480
Total	973	1,227
Break-up of security details		
Loans considered good - secured		-
Loans considered good - unsecured	1,350	1,238
Loans which have significant increase in credit risk		-
Loans - credit impaired		-
Total	1,350	1,238
Loss allowance	(377)	(11)
Total Loans towards financing activities#	973	1,227

As at March 31, 2024		As at Mar	ch 31, 2023
Number	(₹ in Lakhs)	Number	(₹ in Lakhs)
	604		687
	41,751		55,538
	-		-

(₹ in Lakhs)

As at March 31, 2024	As at March 31, 2023
71	67
71	67
-	-
71	67
-	-
-	-
71	67
-	-
71	67

(₹ in Lakhs)

for the year ended March 31, 2024

# Note 6: Financial assets (Contd.)

### Note 6(d): Trade receivables

		(₹ in Lakhs)
Particulars	As at March 31, 2024	As at March 31, 2023
Trade receivables from contract with customers		
- Billed	16,360	28,471
- Unbilled#	49,642	40,190
Trade receivables from contract with related parties [refer note 28]		
- Billed	106	-
- Unbilled #	197	-
Loss allowance	(1,253)	(930)
Total	65,052	67,731
Current portion	65,052	67,731
Non- Current portion	-	-
Break-up of security details		
Trade receivables considered good - secured	-	-
Trade receivables considered good - unsecured	66,305	68,661
Trade receivables which have significant increase in credit risk	-	-
Trade receivables - credit impaired	-	-
Total	66,305	68,661
Less: Loss allowance	(1,253)	(930)
Total	65,052	67,731

# The receivable is 'unbilled' because the Group has not yet issued an invoice; however, the balance has been included under trade receivables because it is an unconditional right to consideration.

(₹ in I akhs)

Ageing of trade receivables as at March 31, 2024:

							(()	III Lakiis)
	Outstanding for following periods from the due date							
Particulars	Unbilled	Not due	Less than 6 months	6 months- 1 years	1-2 years	2-3 years	More than 3 years	Total
Undisputed trade receivables								
considered good	49,839	9,677	6,277	121	49	15	22	66,000
which have significant	-	-	-	-	-	-	-	-
increase in credit risk								
credit impaired	-	-	-	-	-	-	-	-
Disputed trade receivables								
considered good	-	-	298	7	-	-	-	305
which have significant	-	-	-	-	-	-	-	-
increase in credit risk								
credit impaired	-	-	-	-	-	-	-	-
Total	49,839	9,677	6,575	128	49	15	22	66,305

# Notes forming part of the Consolidated Financial Statements

for the year ended March 31, 2024

#### Ageing of trade receivables as at March 31, 2023:

							(₹:	in Lakhs)
		Outstand	ing for foll	owing perio	ds from the	e due date		
Particulars	Unbilled	Not due	Less than 6 months	6 months- 1 years	1-2 years	2-3 years	More than 3 years	Total
Undisputed trade receivables								
considered good	40,190	23,383	4,490	552	9	37	-	68,661
which have significant increase in credit risk	-	-	-	-	-	-	-	-
credit impaired	-	-	-	-	-	-	-	-
Disputed trade receivables								
considered good	-	-	-	-	-	-	-	-
which have significant increase in credit risk	-	-	-	-	-	-	-	-
credit impaired	-	-	-	-	-	-	-	-
Total	40,190	23,383	4,490	552	9	37	-	68,661

Note 6(e): Cash and cash equivalents

# Particulars Balances with banks - in current accounts Cheques on hand Cash on hand

Deposits with original maturity of less than 3 months

Total

### Note 6 (f): Other bank balances

### Particulars

Balances in fixed deposit accounts with original matu more than 3 months but less than 12 months\*

# Total

\* Includes fixed deposits of ₹ Nil (March 31, 2023 - ₹ 6,032 Lakhs) under lien

Note 6 (g): Other financial assets

### Particulars

### Non-current

Security deposits

Deposits with insurance companies

Balances in fixed deposit accounts with original mat

more than 12 months\*

Capital contribution in equity instruments pending allotment#

Total

(₹ in Lakhs)

	As at March 31, 2024	As at March 31, 2023
	3,419	3,215
	19	17
	1	5
5	29,047	3,997
	32,486	7,234

	As at March 31, 2024	As at March 31, 2023
urity	41,011	69,038
	41,011	69,038

		(₹ in Lakhs)
	As at March 31, 2024	As at March 31, 2023
	1,703	1,714
	21	21
turity	27,406	159,787
		500
	29,130	162,022

(T · T 11 )

for the year ended March 31, 2024

				(₹ in Lakhs)
Particulars		As at March 31, 2024		As at March 31, 2023
Current				
Security deposits		246		222
Balances in fixed deposit accounts with original maturity with more than 12 months**		294,072		206,331
Amount recoverable from employees	152		107	
Less: Loss allowance	-	152	(13)	94
Interest receivable on loan to customer		29		-
Recoverable from customers for TDS deducted u/s 1940		1,187		780
Interest accrued but not due		14		88
Others		41		4
Total		295,741		207,519

\* Includes fixed deposits of ₹ 80 Lakhs (March 31, 2023 - ₹ 34 Lakhs) under lien.

\*\* Includes fixed deposits of ₹ 231 Lakhs (March 31, 2023 - ₹ 65 Lakhs) under lien.

# PB Marketing and Consulting Private Limited (the "Wholly owned subsidiary" or "PB Marketing") proposes for investment in equity instruments of the New Umbrella Entity ('NUE') that focus on pan India retail payment systems under RBI NUE framework. The capital contribution amount is deposited with escrow account of Foster Payment Network Private Limited maintained with IndusInd Bank Limited, as it is a pre-requisites for applying with RBI to procure the requisite authorisation under the NUE Framework to set up an NUE (as a 'for-profit' company incorporated in India under the Companies Act, 2013). W.e.f. July 15, 2021 deposited in fixed deposits held with IndusInd Bank. Further during the current financial year, PB Marketing received the refund of capital contribution along with interest on rejection of application for New Umbrella Entity.

## Note 7: Income tax assets (net)

		(₹ in Lakhs)
Particulars	As at March 31, 2024	As at March 31, 2023
Advance income tax [net of provision ₹ 1,270/- Lakhs (March 31, 2023: ₹ Nil)]	31,577	12,893
Total	31,577	12,893

# Note 8: Other non-current assets

		(₹ in Lakhs)
Particulars	As at March 31, 2024	As at March 31, 2023
Capital advances	10	176
Prepaid expenses	26	28
Total	36	204

# Notes forming part of the Consolidated Financial Statements

for the year ended March 31, 2024

### Note 9: Other current assets

				(₹ in Lakhs)
Particulars		As at March 31, 2024		As at March 31, 2023
Advance to vendors	330		315	
Less: Loss allowance	(24)	306	(31)	284
Balance with government authorities		3,269		2,561
Prepaid expenses		1,394		890
Others	523		193	
Less: Loss allowance	(427)	96	-	193
Total		5,065		3,928

# Note 10: Equity

Note 10(a): Equity share capital

### Authorised equity share capital

As at March 31, 2022

Add: Increase during the year

As at March 31, 2023

Add: Increase during the year

# As at March 31, 2024

(i) Movements in equity share capital

#### Particulars

#### As at March 31, 2022

Add: Shares issued during the year

As at March 31, 2023#

Add: Shares issued during the year

### As at March 31, 2024#

# Includes 2,641,258 treasury shares (March 31, 2023 - 3,747,238 treasury shares) held by Employee Stock Option Plan Trust (ESOP Trust).

(ii) Reconciliation of Treasury shares held by ESOP Trust at the beginning and at the end of the year:

#### **Treasury shares**

- At the beginning of the year
- Add : Purchased during the year

Less : Exercised during the year

#### At the end of the year

# (iii) Rights, preferences and restrictions attached to shares

Equity Shares: The Company has only one class of equity shares having a par value of ₹ 2/- per share (March 31, 2023 - ₹ 2/- per share). Each shareholder is eligible for one vote per share held. Any dividend proposed by the Board of Directors is subject to the approval of the shareholders in the ensuing Annual General Meeting, except in case of

Number of shares	Amount (₹ In Lakhs)
490,500,000	9,810
-	-
490,500,000	9,810
-	
490,500,000	9,810

Number of shares	Amount (₹ In Lakhs)
449,499,806	8,990
616,543	12
450,116,349	9,002
1,087,115	22
451,203,464	9,024

March 31, 2024 Number of shares	March 31, 2023 Number of shares
3,747,238	10,398,500
-	-
(1,105,980)	(6,651,262)
2,641,258	3,747,238

for the year ended March 31, 2024

# Note 10: Equity (Contd.)

interim dividend. In the event of liquidation, the equity shareholders are eligible to receive the remaining assets of the Company after distribution of all preferential amounts, in proportion to their shareholding.

# (iv) Details of shareholders holding more than 5% shares in the Company

	March 31, 2024		March 31, 2023		
	Number of shares	% holding	Number of shares*	% holding	
Makesense Technologies Limited	59,890,000	13.27%	59,890,000	13.31%	
New World Fund Inc	26,558,966	5.89%	-	0.00%	
Claymore Investment (Mauritius) Pte Ltd	-	0.00%	25,737,500	5.72%	
SVF India Holdings (Cayman) Limited	-	0.00%	25,940,000	5.76%	
Tencent Cloud Europe B.V.	28,248,750	6.26%	37,665,000	8.37%	
Total	114,697,716	25.42%	149,232,500	33.16%	

(v) Details of shareholding of promoters:

The Company is a professionally managed Company and it does not have any promoters in terms of section 2(69) of Companies Act, 2013.

(vi) During the five years immediately preceding the reporting date, no shares have been bought back, issued for consideration other than cash except for conversion of CCCPS into equity shares and bonus shares issued are as follows:

	March 31, 2024	March 31, 2023	March 31, 2022	March 31, 2021	March 31, 2020	March 31, 2019
Allotted as fully paid up equity shares by way of bonus	-	-	176,735,820	-	-	-
Additional equity shares allotted as fully paid up for conversion of CCCPS	-	-	233,676,211	-	-	-

Note 10 (b): Instruments entirely equity in nature (cumulative compulsorily convertible preference shares)

#### Authorised preference share capital

	Number of shares	Amount (₹ In Lakhs)
As at March 31, 2022	950,000	190
Add: Increase during the year	-	-
As at March 31, 2023	950,000	190
Add: Increase during the year	-	-
As at March 31, 2024	950,000	190

Note : As of March 31, 2024, and March 31, 2023, there are no issued, subscribed, and fully paid-up cumulative compulsorily convertible preference share capital.

# Notes forming part of the Consolidated Financial Statements

for the year ended March 31, 2024

# Note 10: Equity (Contd.)

**Other Equity** Note 10 (c): Reserves and surplus

#### Particulars

- Securities premium **Retained earnings** Equity settled share based payment reserve General reserve Foreign currency translation reserve FVOCI reserve - debt instruments Treasury shares Trust Reserve Statutory reserve Total reserves and surplus
- i) Securities premium

#### Ρ

Particulars	March 31, 2024	March 31, 2023
Opening balance	697,826	677,554
Add: Exercise of options transferred from equity settled share based payment reserve	12,901	20,272
Closing balance	710,727	697,826

ii) Retained earnings

#### Particulars

Opening balance

Profit/(loss) for the year

Less: Appropriation from current year profit to statuto reserve

Derecognition of financial liabilities incurred to the for owners of the acquired business

Items of other comprehensive income recognised dire in retained earnings

- Remeasurements of post-employment benefit obligation, net of tax

### **Closing balance**

iii) Equity settled share based payment reserve

# Particulars

Opening balance

Add: Additions for employee share-based payment exp incurred

Less: Transfer to Securities Premium for exercise of op **Closing balance** 

(₹ in Lakhs)

March 31, 2024	March 31, 2023
710,727	697,826
(233,952)	(240,333)
100,664	80,494
2	2
624	635
(7)	(2)
(0)	6
18	-
3	-
578,079	538,628

# (₹ in Lakhs)

# (₹ in Lakhs)

	March 31, 2024	March 31, 2023
	(240,333)	(192,092)
	6,698	(48,722)
ory	(3)	-
ormer	-	707
ectly		
	(314)	(226)
	(233,952)	(240,333)

# (₹ in Lakhs)

	March 31, 2024	March 31, 2023
	80,494	46,578
rpense	33,071	54,188
ptions	(12,901)	(20,272)
	100,664	80,494

for the year ended March 31, 2024

# Note 10: Equity (Contd.)

# iv) General reserve

		(₹ in Lakhs)
Particulars	March 31, 2024	March 31, 2023
Opening balance	2	2
Add : Transfer during the year from equity settled share based payment reserve	-	-
Closing balance	2	2

#### v) Foreign currency translation reserve

		(₹ in Lakhs)
Particulars	March 31, 2024	March 31, 2023
Opening balance	635	135
Add: Currency translation adjustments relating to subsidiary	(11)	500
Closing balance	624	635

#### vi) FVOCI reserve - debt instruments

	(₹ in Lakhs)		
Particulars	March 31, 2024	March 31, 2023	
Opening balance	(2)	-	
Add: Changes in the fair value of debt instruments at FVOCI	(5)	(2)	
Closing balance	(7)	(2)	

## vii) Treasury shares

		(₹ in Lakhs)
Particulars	March 31, 2024	March 31, 2023
Opening balance	6	-
Less: Transferred to trust reserve	(6)	-
Add: Exercised/sold during the year	0	-
Add: Net results of ESOP trust operations	-	6
Closing balance	(0)	6

#### viii) Trust Reserve

		(₹ in Lakhs)	
Particulars	March 31, 2024	March 31, 2023	
Opening balance	-	-	
Add: Transferred from treasury shares	6	-	
Add: Net results of ESOP trust operations	12	-	
Closing balance	18	-	

### ix) Statutory reserve

		(₹ in Lakhs)
Particulars	March 31, 2024	March 31, 2023
Opening balance	-	-
Add: Appropriation from current year profit	3	-
Closing balance	3	-

----

# Notes forming part of the Consolidated Financial Statements

for the year ended March 31, 2024

# Note 10: Equity (Contd.)

# Nature and purpose of other reserves:

a) Securities premium

Securities premium is used to record the premium on issue of shares. Securities premium is utilised in accordance with the provisions of the Companies 2013.

- b) Equity settled share based payment reserve employees of the Company and subsidiaries under ESOP scheme.
- c) Foreign currency translation reserve

Exchange differences arising on translation of the foreign operations are recognised in other comprehensive income as described in accounting policy accumulated in a separate reserve within equity. The cumulative amount is reclassified to profit or loss when the net investment is disposed off.

d) General reserve

# General Reserve created on forfeiture of ESOPs in earlier years.

# e) FVOCI reserve - debt instruments

The Group has elected to recognise changes in the fair values of certain investments in debt instruments in other comprehensive income. These changes accumulated within the FVOCI reserve within equity. The Group transfers amounts from this reserve to retained earning when relevant debt securities derecognised.

f) Treasury shares

Treasury shares represents purchase value of own shares of the Company through Etechaces Employees Stock Option Plan Trust for issuing the shares eligible employees on exercise of stock options.

# g) Trust Reserve

This represents net income of the ESOP trust.

# h) Statutory reserve

Zphin Computer Systems and Software Designing - Sole Proprietorship LLC, a subsidiary of PB Fintech FZ LLC, allocates 10% of its net profits statutory reserve in accordance with the UAE Commercial Companies Law (Federal Law No. 2 of 2015). Pursuant to this law, every limited liability company is required to set aside 10% of its annual net profits to form a legal reserve. However, partners have the discretion to discontinue this deduction the reserve reaches an amount equal to half of the company's capital

# Note 10 (d): Non-controlling interests (NCI)

Summarised balance sheet:

# Particulars

Current assets **Current liabilities** Net current assets (A) Non-current assets Non-current liabilities Net non-current assets (B) Net assets (A+B)

Accumulated NCI

Equity settled share based payment reserve is used to recognise the grant date fair value of options issued to the

(₹ in Lakhs)		
MyLoanCare Ventures Private Limited		
As at As at March 31, 2024 March 31, 2023		
1,893	3,005	
145	302	
1,748	2,703	
660	1,121	
11	206	
649	915	
2,397	3,618	
544	850	

for the year ended March 31, 2024

# Note 10: Equity (Contd.)

Summarised statement of profit and loss:

	MyLoanCare Ventu	(₹ 111 Lakhs) MyLoanCare Ventures Private Limited	
Particulars	March 31, 2024	March 31, 2023	
Income:			
Revenue from operations	812	746	
Loss for the year	(1,158)	(581)	
Other comprehensive income/(loss)	(21)	(16)	
Total comprehensive income/(loss) for the year	(1,179)	(597)	
Loss allocated to NCI	(257)	(72)	

Summarised statement of cash flows:

		(₹ in Lakhs)
	MyLoanCare Ventures Private Limited	
Particulars	March 31, 2024	March 31, 2023
Cash flows from operating activities	(962)	(1,603)
Cash flows from investing activities	628	(1,494)
Cash flows from financing activities	(40)	3,628
Net (decrease) / increase in cash and cash equivalents	(374)	531

# Note 11: Financial liabilities

# Note 11(a) : Trade Payables

		(₹ in Lakhs)
Particulars	As at March 31, 2024	As at March 31, 2023
Current		
Trade payables : micro and small enterprises*	1,670	1,423
Trade payables : others	28,175	29,187
Trade payables to related parties [refer note 28]	261	-
Total	30,106	30,610

\* includes amount of ₹ Nil (March 31, 2023 - ₹ 114 Lakhs) payable to Visit Health Private Limited which is a micro enterprise

#### Ageing of trade payables as at March 31, 2024:

							(₹ in Lakhs)
	c	outstanding f	or following	periods from	the due date	:	
Particulars	Unbilled	Not due	Less than 1 year	1-2 years	2-3 years	More than 3 years	Total
Undisputed trade payables							
Micro and small enterprises	-	1,384	286	-	-	-	1,670
Others	14,490	10,888	2,999	6	29	24	28,436
Disputed trade payables							
Micro and small enterprises	-	-	-	-	-	-	-
Others	-	-	-	-	-	-	-
Total	14,490	12,272	3,285	6	29	24	30,106

# Notes forming part of the Consolidated Financial Statements

for the year ended March 31, 2024

# Note 11: Financial liabilities (Contd.)

## Ageing of trade payables as at March 31, 2023:

						(*	₹ in Lakhs)
Outstanding for following periods from the due date							
Particulars	Unbilled	Not due	Less than 1 year	1-2 years	2-3 years	More than 3 years	Total
Undisputed trade payables							
Micro and small enterprises	54	1,069	295	2	-	3	1,423
Others	16,910	8,113	3,926	165	5	68	29,187
Disputed trade payables							
Micro and small enterprises	-	-	-	-	-	-	-
Others	-	-	-	-	-	-	-
Total	16,964	9,182	4,221	167	5	71	30,610

Note 11 (b): Other financial liabilities

Particulars	As at March 31, 2024	As at March 31, 2023
Employee related payables	13,803	11,667
Capital creditors*	310	216
Others	2	3
Total	14,115	11,886

\* includes amount of ₹ Nil (March 31, 2023 - ₹ 164 Lakhs) payable to micro and small enterprises

# Note 12: Provisions

	N	/larch 31, 202	24	March 31, 2023			
Particulars	Current	Non- current	Total	Current	Non- current	Total	
Gratuity	-	3,479	3,479	2	2,444	2,446	
Compensated absences	4,131	-	4,131	2,822	12	2,834	
Total employee benefit obligations	4,131	3,479	7,610	2,824	2,456	5,280	

### (i) Compensated absences

The leave obligations cover the Group's liability for earned leaves. The Group's liability is actuarially determined (using the Projected Unit Credit method) at the end of each year. Actuarial losses/ gains are recognised in the Statement of Profit and Loss in the year in which they arise.

The amount of the provision of ₹ 4,131 lakhs (March 31, 2023 - ₹ 2,822 lakhs) is presented as current with respect to companies in the Group which does not have an unconditional right to defer settlement for any of these obligations. However, based on past experience, the Group does not expect all employees of such companies to take the full amount of accrued leave or require payment within the next 12 months. The following amounts reflect leave that is not expected to be taken or paid within the next 12 months.

### Particulars

Leave obligations not expected to be settled within th 12 months

(₹ in Lakhs)

/∓	:	$T = 1 - h = \lambda$
(₹	ın	Lakhs)

		(₹ in Lakhs)
	March 31, 2024	March 31, 2023
he next	3,159	2,035

for the year ended March 31, 2024

# Note 12: Employee benefit obligations (Contd.)

# (ii) Defined contribution plans

### a) Provident Fund

The Group has a defined contribution plan in respect of provident fund. Contributions are made to provident fund for employees at the rate of 12% of basic salary as per regulations. The contributions are made to registered provident fund administered by the Government. The obligation of the Group is limited to the amount contributed and it has no further contractual nor any constructive obligation. The expense recognised during the year ended March 31, 2024 towards defined contribution plan is ₹ 3,665 lakhs (March 31, 2023- ₹ 2,854 Lakhs) [refer note 16]

#### b) Employee State Insurance

The Group has a defined contribution plan in respect of employee state insurance. The expense recognised during the year ended March 31, 2024 towards defined contribution plan is ₹ 433 lakhs (March 31, 2023 - ₹ 375 lakhs) [refer note 16]

# (iii) Post employment benefit plan obligations- Gratuity

The Group provides for gratuity for employees as per the Payment of Gratuity Act, 1972. Employees who are in continuous service for a period of 5 years are eligible for gratuity. The amount of gratuity payable on retirement/ termination is the employees last drawn basic salary per month computed proportionately for 15 days salary multiplied for the number of years of service. The gratuity plan is a funded plan and the Group makes contribution to recognised funds in India. The Group does not fully fund the liability and maintains a target level of funding to be maintained over a period of time based on estimations of expected gratuity payments.

# a) The amounts recognized in the balance sheet and the movements in the net defined benefit obligation over the year are as follows:

			(₹ in Lakhs)
	Present value of obligation	Fair value of plan assets	Net amount
April 01, 2022	3,222	(728)	2,494
Acquisition of subsidiary	19	-	19
	3,241	(728)	2,513
Current service cost	1,085	-	1,085
Interest Cost	218	(96)	122
Total amount recognised in profit or loss	1,303	(96)	1,207
Remeasurements			
Return on plan assets, excluding amounts included in interest expense/(income)	-	56	56
(Gain)/loss from change in demographic assumptions	(126)	-	(126)
(Gain)/loss from change in financial assumptions	(105)		(105)
Experience (gains)/losses	402	-	402
Total amount recognised in other	171	56	227
comprehensive income			
Employer contributions	-	(1,500)	(1,500)
Benefit payments	(211)	210	(1)
March 31, 2023	4,504	(2,058)	2,446
April 01, 2023	4,504	(2,058)	2,446
Current service cost	1,723	-	1,723
Interest Cost	363	(180)	183
Total amount recognised in profit or loss	2,086	(180)	1,906
Remeasurements			
Return on plan assets, excluding amounts included in interest expense/(income)	-	(85)	(85)
(Gain)/loss from change in demographic assumptions	175	-	175

# Notes forming part of the Consolidated Financial Statements

for the year ended March 31, 2024

#### Note 12: Employee benefit obligations (Contd.)

			(( III Lakii3)
	Present value of obligation	Fair value of plan assets	Net amount
(Gain)/loss from change in financial assumptions	162	-	162
Experience (gains)/losses	65	-	65
Total amount recognised in other comprehensive income	402	(85)	317
Employer contributions	-	(1,114)	(1,114)
Benefit payments	(348)	272	(76)
March 31, 2024	6,644	(3,165)	3,479

b) The net liability disclosed above relates to funded plans are as follows:

		(₹ in Lakhs)
Particulars	March 31, 2024	March 31, 2023
Present value of funded obligations	6,644	4,504
Fair value of plan assets	(3,165)	(2,058)
Deficit of funded plan	3,479	2,446

### c) The significant actuarial assumptions were as follows:

	Employees G	ratuity Fund	<b>Compensated absences</b>			
	March 31, 2024	March 31, 2023	March 31, 2024	March 31, 2023		
Discount Rate	7.00% - 7.27%	7.00% - 7.50%	7.00%- 7.27%	7.00% - 7.50%		
Salary growth rate	7.50% - 10.00%	7.50% - 10.00%	7.50% - 10.00%	7.50% - 10.00%		
Attrition Rate						
18 years to 30 years	2.00% - 52.00%	8.00% - 47.00%	2.00% - 52.00%	8.00% - 47.00%		
31 years to 44 years	2.00% - 9.00%	4.00% - 11.00%	2.00% - 9.00%	4.00% - 11.00%		
45 years to 58 years	1.00%	1.00% - 2.00%	1.00%	1.00% - 2.00%		
Expected average remaining working lives of employees (years)	23.34 - 32.09	24.33 - 32.70	23.34 - 32.09	24.33 - 32.70		
Mortality Table	IALM (2006-08) and IALM 2012-14 Ult.	IALM (2006-08) Ult.	IALM (2006-08) and IALM 2012-14 Ult.	IALM (2006-08) Ult.		

Assumptions regarding future mortality for pension are set based on actuarial advice in accordance with published statistics and experience. The discount rate assumed is determined by reference to market yield at the balance sheet date on government bonds. The estimates of future salary increase, considered in actuarial valuation, takes account of inflation, seniority, promotion and other relevant factors such as demand and supply in the employment market.

# d) Sensitivity analysis:

Impact on defined benefit obligation

			Impact on defined benefit obligation (%)				
	Change in a	ssumption	Increase in a	assumption	Decrease in	assumption	
	March 31, 2024	March 31, 2023	March 31, 2024	March 31, 2023	March 31, 2024	March 31, 2023	
Discount rate	1%	1%	(10.37)%	(9.73)%	12.51%	11.60%	
Salary growth rate	1%	1%	8.17%	7.84%	(7.61)%	(7.40)%	

#### (₹ in Lakhs)

# The sensitivity of the defined benefit obligation to changes in the weighted principal assumptions is:

for the year ended March 31, 2024

# Note 12: Employee benefit obligations (Contd.)

The above sensitivity analysis are based on a change in an assumption while holding all other assumptions constant. In practice, this is unlikely to occur, and changes in some of the assumptions may be correlated. When calculating the sensitivity of the defined benefit obligation to significant actuarial assumptions the same method (present value of the defined benefit obligation calculated with the projected unit credit method at the end of the reporting period) has been applied as when calculating the defined benefit liability recognised in the balance sheet. Assumptions other than discount rate and salary growth rate are not material for the Company.

#### The major categories of plans assets are as follows: e)

#### Funds Managed by Insurers\* - 100%

\*The Funds are managed by Life Insurance Corporation of India (LIC) and Kotak Mahindra Life Insurance Company Limited (insurers) and TATA AIA Life Insurance Company Limited. They do not provide breakup of plan assets by investment type.

#### f) Risk exposure

Through its defined benefit plans, the Company is exposed to a number of risks, the most significant of which are detailed below:

#### Asset volatility:

The plan liabilities are calculated using a discount rate set with reference to bond yields; if plan assets underperform this yield, this will create a deficit. The gratuity fund is administered through Life Insurance Corporation of India and Kotak Mahindra Life Insurance Company Limited (insurers) under its group gratuity scheme. Accordingly almost the entire plan asset investments is maintained by the insurers. These are subject to interest rate risk which is managed by the insurers.

#### Changes in bond yields:

A decrease in bond yields will increase plan liabilities, although this will be partially offset by an increase in the value of the plans' assets maintained by the insurers. The gratuity fund is administered through LIC & Kotak Mahindra Life Insurance Company Limited TATA AIA Life Insurance Company Limited under its group gratuity scheme.

#### Defined benefit liability and employer contributions g)

The weighted average duration of the defined benefit obligation is (8.93 - 27 years) [March 31, 2023: (8.4 - 25 years)].

					(₹ in Lakhs)
	Less than a year	Between 1 - 2 years	Between 2 - 5 years	Over 5 years	Total
March 31, 2024					
Post employment defined benefit obligation (Gratuity)	562	539	2,441	8,489	12,031
Total	562	539	2,441	8,489	12,031
March 31, 2023					
Post employment defined benefit obligation (Gratuity)	463	515	1,834	4,527	7,339
Total	463	515	1,834	4,527	7,339

# Note 13: Other current liabilities

		(₹ in Lakhs)
Particulars	As at March 31, 2024	As at March 31, 2023
Statutory dues payable	7,908	6,376
Advance from customers	-	58
Deferred revenue	94	-
Others	38	54
Total	8,040	6,488

~· · · · · ·

# Notes forming part of the Consolidated Financial Statements

for the year ended March 31, 2024

### Note 14: Revenue from operations

#### Sale of services (net of applicable taxes):

Insurance commission and rewards Outsourcing services Commission from online aggregation of financial proc Online marketing and consulting Sale of leads IT support services Human health services Interest & fees income - lending operations Total

## Note 15: Other income

# Particulars

### Interest income

- On bank deposits- measured at amortised cost
- On income tax refund
- On unwinding of discount on security deposit mea at amortised cost
- On Corporate bonds- measured at amortised cost
- On other financial assets

Net gain on sale on financial assets mandatorily meas at fair value through profit or loss

Net fair value gains on financial assets mandatorily measured at fair value through profit or loss

- Gain on termination of leases
- Net gain foreign exchange differences
- Profit on sale of property, plant and equipment
- Liabilities no longer required written back
- Loss allowances loans and other financials assets no longer required written back
- Loss allowances- other assets no longer required write back
- Miscellaneous income

Total

## Note 16: Employee benefit expense

## Particulars

Salaries, wages and bonus Contributions to provident and other funds [refer note Compensated absences

		(₹ in Lakhs)
	Year ended March 31, 2024	Year ended March 31, 2023
	239,295	71,869
	35,731	54,916
ducts	54,618	38,421
	4,263	83,949
	8,724	5,474
	761	912
	-	23
	376	221
	343,768	255,785

	Year ended	(₹ in Lakhs) Year ended
	March 31, 2024	March 31, 2023
	32,519	21,589
	51	372
easured	240	125
	1,477	10
	30	-
asured	1,983	2,866
	1,011	632
	715	38
		2
	4	-
	-	265
10	13	-
tten	7	-
	7	0
	38,057	25,899

		(₹ in Lakhs)
	Year ended March 31, 2024	Year ended March 31, 2023
	121,004	92,112
e 12]	4,098	3,229
	2,075	1,414

for the year ended March 31, 2024

# Note 16: Employee benefit expense (Contd.)

		(₹ in Lakhs)
Particulars	Year ended March 31, 2024	Year ended March 31, 2023
Gratuity [refer note 12]	1,906	1,207
Staff welfare expenses	2,301	1,758
Employee share-based payment expense [refer note 25(b)]	33,028	54,240
Total	164,412	153,960

# Note 17: Finance costs

		(₹ in Lakhs)
Particulars	Year ended March 31, 2024	Year ended March 31, 2023
Interest expenses - lease liabilities measured at amortised cost	2,599	2,083
Interest expenses - others	47	53
Total	2,646	2,136

# Note 18: Depreciation and amortisation expense

		(₹ in Lakhs)
Particulars	Year ended March 31, 2024	Year ended March 31, 2023
Depreciation of property, plant and equipment	4,011	2,519
Depreciation of right-of-use assets	4,538	3,568
Amortisation of intangible assets	323	295
Total	8,872	6,382

# Note 19: Advertising and promotion expenses

		(₹ in Lakhs)
Particulars	Year ended March 31, 2024	Year ended March 31, 2023
Advertisement expenses	87,235	134,751
Business promotion expenses	2,666	974
Total	89,901	1,35,725

## Note 20: Network and internet expenses

		(₹ in Lakhs)
Particulars	Year ended March 31, 2024	Year ended March 31, 2023
Internet and server charges	7,594	6,436
Computer and equipment rental	7	11
IT consultancy charges	296	355
Communication expenses	3,517	2,852
Others	64	32
Total	11,478	9,686

# Notes forming part of the Consolidated Financial Statements

for the year ended March 31, 2024

### Note 21: Other expenses

# Particulars Electricity and water expenses Rent Repairs and maintenance Insurance Rates and taxes Legal and professional charges # Security and housekeeping expenses Office expense Travel and conveyance Recruitment expenses Printing and stationery Postage and courier expense Payment gateway charges Bank charges Contract staff Training and seminar Corporate social responsibility expenditure Loss allowance - trade receivables (net adjustment debts)\* Loss allowance - loans for financial activities (net adjus of loan written off)\*\* Loss allowances- other assets Property, plant and equipment written off Loss on sale of property, plant and equipment Net loss - foreign exchange differences Membership fee and subscription charges Commission to point-of-sale person Miscellaneous expenses Total

parent company.

\*includes bad debts of ₹ 385 Lakhs (March 31, 2023: ₹ 127 Lakhs) \*\*includes loan written off of ₹ 7 Lakhs (March 31, 2023: ₹ 2 Lakhs)

# Note : 22(a) Income tax expense

(i) Income tax expense

#### Particulars

# Current tax

Current tax on profits for the year Tax expenses related to earlier years Total current tax expense Deferred tax Decrease / (increase) in deferred tax assets Total deferred tax expense/(benefit) Income tax expense

	Year ended March 31, 2024	(₹ in Lakhs) Year ended March 31, 2023
	1,630	1,200
	306	294
	735	608
	990	525
	359	296
	1,555	1,490
	1,158	682
	471	271
	2,106	1,853
	669	486
	240	192
	214	117
	9,696	6,868
	26	24
	4,298	1,947
	722	510
	6	4
of bad	708	397
stment	373	12
	427	7
	-	5
	-	0
	3	
	89	71
	69,456	4,205
	366	510
	96,603	22,574

# includes ₹ 189 Lakhs (March 31, 2023: ₹ 197 Lakhs) as sitting fees and remuneration to independent directors of

	(₹ in Lakhs)
Year ended March 31, 2024	Year ended March 31, 2023
1,270	8
-	(0)
1,270	8
	(10)
	(10)
1,270	(2)

for the year ended March 31, 2024

# Note : 22(a) Income tax expense (Contd.)

(ii) Reconciliation of tax expense and the accounting profit multiplied by India's tax rate:

		(₹ in Lakhs)
Particulars	Year ended March 31, 2024	Year ended March 31, 2023
Loss before tax	7,913	(48,779)
Tax at the Indian tax rate of 35.26% (March 31, 2023 - 23.04%)	2,790	(11,239)
Tax losses and temporary differences for which no deferred tax assets/(liability) recognised	(1,768)	11,124
others	248	113
Income tax expense	1,270	(2)

# Note : 22(b) Deferred Tax Assets (net)

## (a) Deferred tax assets (net)

		(₹ in Lakhs)
Particulars	As at March 31, 2024	As at March 31, 2023
Deferred tax liabilities	(6,208)	(5,022)
Deferred tax assets *	6,208	5,023
Net deferred tax asset / (liability)	-	1

\* Deferred tax assets has been recognised only to the extent of deferred tax liability. However at March 31, 2023, ₹ 1 lakhs pertains to MyLoanCare Ventures Private Limited acquired by the Parent entity duing the previous year.

#### (b) Components of deferred tax assets

		(₹ in Lakhs)
Particulars	As at March 31, 2024	As at March 31, 2023
Property, plant and equipment an intangible assets	719	492
Employee benefit obligations	1,888	1,308
Unwinding of discount on security deposit - measured at amortised cost	178	
Loss allowance - trade receivables	324	225
Provision for doubtful advances	6	8
Lease liabilities	6,380	5,656
Tax losses	51,136	53,652
Others	352	224
Total	60,983	61,565

#### (c) Components of deferred tax liabilities

		(₹ in Lakhs)
Particulars	As at March 31, 2024	As at March 31, 2023
Right of use assets	5,653	5,022
Net gain on financial assets carried at fair value through profit or loss	255	-
Unrealised income on corporate bonds measured at amortised cost	300	-
Total	6,208	5,022

# Notes forming part of the Consolidated Financial Statements

for the year ended March 31, 2024

# Note : 22(b) Deferred Tax Assets (net) (Contd.) (d) Unused tax losses and unrecognised temporary differences:

Particulars
Unused tax losses
Other tax credits #
Deductible temporary differences
Total
Potential tax benefit @ 25.168%
Expiry dates for unused tax losses
- March 31, 2024
- March 31, 2025
- March 31, 2026
- March 31, 2027
- March 31, 2028
- March 31, 2029
- March 31, 2030
- March 31, 2031
- March 31, 2032
# It includes unabsorbed depreciation which can be
Note: The Group has accumulated business losses

No of ₹ 203,180 lakhs (Previous year - ₹ 213,176 lakhs) [including accumulated unabsorbed depreciation of ₹ 2,432 lakhs (Previous Year - ₹ 8,133 lakhs)] as per the provisions of the Income Tax Act, 1961. The unabsorbed business losses amounting to ₹ 200,748 lakhs (Previous Year ₹ 205,043 lakhs) are available for offset for maximum period of eight years from the incurrence of loss. As at the year ended March 31, 2024 and March 31, 2023, the Group has net deferred tax assets comprising of deductible temporary differences, brought forward losses and unabsorbed depreciation under tax laws. In the absence of reasonable certainty as to its realization of Deferred Tax Assets (DTA), the same has not been recognised in respect of some of the entities.

# Note 23: Tax Collected at Source under Goods and Services Tax

Policybazaar Insurance Brokers Private Limited (the "Wholly owned subsidiary" or "Policybazaar") is an electronic commerce operator ("operator") under the Central Goods and Services Tax Act, 2017 ("CGST Act"). The said Act requires every operator, not being an agent, to collect an amount, calculated at the prescribed rate, on the value of taxable supplies made through it where the consideration for such supplies is collected by the operator.

In the assessment of the management supported by legal advice, the aforesaid requirement of collecting tax at source is not applicable to Policybazaar as Policybazaar is not engaged in collecting money on behalf of the insurers and the money flows directly from the customers to the insurance company through a nodal bank account. In view of the management, Policybazaar merely facilitates transfer of insurance premium to the insurance companies and is required to ensure transfer of the full amount of such premium, without the ability to deduct any amounts paid by the customers. Accordingly, the above matter is not likely to have any impact and accordingly, no provision has been made in these financial statements.

Policybazaar also made representation to the Government authorities and the Principal Regulator ("IRDAI") in the earlier years, seeking clarification and exemption from applicability of the above section on insurance intermediaries.

(₹ in Lakhs)

As at March 31, 2024	As at March 31, 2023
200,748	205,043
2,432	8,133
14,459	11,487
217,639	224,663
54,775	56,543
5,269	8,460
1,794	5,728
1,710	2,179
26,028	30,312
29,523	29,523
14,862	14,862
75,132	75,112
39,675	38,867
6,755	-

e carried forward indefinitely and have no expiry date.

for the year ended March 31, 2024

# Note 24: Contingent liabilities and Commitments

(i) Contingent liabilities

### (a) Claims against the Group not acknowledged as debts :

		(₹ in Lakhs)
Particulars	As at March 31, 2024	As at March 31, 2023
Income tax matters (including interest and penalties)	8,922	6,845
	8,922	6,845

\*Matter pertains to the addition of share premium received by the company against the issue of share capital for AY 2016-17. These matters are pending before various Appellate Authorities and the management expects its position will likely be upheld on ultimate resolution and will not have a material adverse effect on the Company's financial position and results of operations.

### (ii) Capital commitments

Capital expenditure contracted for at the end of the reporting period but not recognised as liabilities is as follows:

		(₹ in Lakhs)
Particulars	As at March 31, 2024	As at March 31, 2023
Property, plant and equipment	80	510
	80	510

# Note 25: Share based payments

### (a) Employee option plan

The Company instituted the Employee Stock Option Plan(s) to grant equity based incentives to eligible employees of the Company and its subsidiaries. The Company has three ESOP schemes, namely, Employee Stock Option Plan 2014 ("ESOP-2014"), Employee Stock Option Plan 2020 ("ESOP - 2020") and Employees Stock Option Plan - 2021 ("ESOP - 2021"). With an objective to implement the ESOP - 2014 and ESOP - 2020, the Company formed the Etechaces Employees Stock Option Plan Trust (the "ESOP Trust") to hold or possess Equity Shares and subsequently allot or transfer them to employees in accordance with the terms of the ESOP Schemes, as applicable. ESOP - 2021 scheme is implemented and administered directly by the Company.

The options granted till March 31, 2024 have minimum vesting period of 1 year and maximum 5 years from the date of grant (March 31, 2023: 1-5 years).

### (i) Summary of options granted under plan:

	March 31, 2024		March 31, 2023	
	Weighted Average exercise price per share option (₹)	Number of options [refer note (ii)]	Weighted Average exercise price per share option (₹)	Number of options [Refer note (ii)]
Opening Balance	2	20,066,844	2	26,390,202
Granted during the year	2	544,929	2	1,458,364
Exercised during the year	2	(2,228,115)	2	(7,262,805)
Forfeited/lapsed during the year	2	(363,622)	2	(518,917)
Options grant pursuant to bonus issued during the year	2	-	2	-
Closing Balance		18,020,036		20,066,844
Vested and exercisable	2	172,548	2	278,324

# Notes forming part of the Consolidated Financial Statements

for the year ended March 31, 2024

### Note 25: Share based payments (Contd.)

#### (ii) Share options outstanding at the end of year have following expiry date and exercise prices :

Grant	Grant date	Expiry date	ESOP Scheme	Exercise price	Share options March 31, 2024	Share options March 31, 2023
Grant 14	December 01, 2020	March 31, 2030	ESOP- 2020	2	1,120,500	1,892,500
Grant 15	October 05, 2021	March 31, 2030	ESOP- 2020	2	1,211,348	1,676,664
Grant 16	October 05, 2021	March 31, 2030	ESOP-2021	2	2,053,453	2,994,236
Grant 17	October 05, 2021	March 31, 2030	ESOP- 2021	2	12,065,863	12,065,863
Grant 18	November 16, 2022	March 31, 2030	ESOP- 2021	2	1,057,821	1,437,581
Grant 19	July 31, 2023	March 31, 2030	ESOP- 2021	2	368,251	-
Grant 20	July 31, 2023	March 31, 2030	ESOP- 2020	2	142,800	-
	Total				18,020,036	20,066,844
	Weighted average remaining contractual life of options outstanding at end of year				6.01 Years	7.01 Years

### (iii) Fair value of options granted :

The fair value at grant date of options granted during the year ended March 31, 2024 were as given below: Grant 19 & 20 (Time based vesting) – ₹ 730.51 to ₹ 730.92 The fair value at grant date of options granted during the year ended March 31, 2023 were as given below: Grant 18 (Time based vesting) – ₹ 376.21 to ₹ 376.40 For Grant 19 & 20 (being time-based vesting Grant), the fair value at grant date is determined using the Black-Scholes-Merton model. The model takes into account the exercise price, the term of the option, the share price at grant date and expected price volatility of the underlying share, the expected dividend yield and the risk free interest rate for the term of the option.

- The model inputs for options granted during the year ended March 31, 2024 included:
- 1-5 years) Vested options are exercisable till March 31, 2030.
- b) Exercise price: ₹ 2 (March 31, 2023: ₹ 2)
- c) Grant date: July 31, 2023 (March 31, 2023: November 16, 2022)
- d) Expiry date: March 31, 2030 (March 31, 2023: March 31, 2030)
- e) Expected price volatility of the company's shares:50.06% (March 31, 2023: 69.39%)
- f) Expected dividend yield: 0% (March 31, 2023: 0%)

The expected price volatility is based on the historic volatility (based on the remaining life of the options), adjusted for any expected changes to future volatility due to publicly available information.

## (b) Expense arising from share based payment transaction:

Total expenses arising from share-based payment transactions recognised in profit or loss as part of employee benefit expense were as follows:

#### Particulars

#### Employee option plan

Total employee share based payment expense [re note 16]

a) Options are granted at face value and vest upon completion of service for a period 1-5 years (March 31, 2023:

g) Risk-free interest rate: 6.73% to 6.84% (March 31, 2023: 6.92% to 6.99% for Grant 18).

		(₹ in Lakhs)
	Year ended March 31, 2024	Year ended March 31, 2023
	33,028	54,240
efer	33,028	54,240

for the year ended March 31, 2024

# Note 26: Earnings/(Loss) per share

Particulars		Year ended March 31, 2024	Year ended March 31, 2023
a) Basic earnings per share			
Profit/(loss) attributable to equity shareholders (₹ In lakhs)	A	6,698	(48,722)
Weighted average number of equity shares used as the denominator in calculating basic earnings per share [refer note 1 below]	В	447,063,126	444,921,010
Weighted average number of equity shares and potential equity shares used as the denominator in calculating diluted earnings per share [refer note 2 below]	С	461,863,779	444,921,010
Basic earnings/(loss) per share $(\bar{\mathbf{T}})$	A/B	1.50	(10.97)
Diluted earnings/(loss) per share (₹)	A/C	1.45	(10.97)
Note 1: Number of equity shares outstanding durin	g the ye	ar used for computing earn	ings per share
Number of equity shares outstanding at the end of the year		451,203,464	450,116,349
Less : Equity shares held by ESOP trust as treasury shares (refer note 3)		(2,641,258)	(3,747,238)
Number of equity shares outstanding at the end of year used for computing earnings per share		448,562,206	446,369,111
Weighted number of equity shares used for computing basic earnings per share		447,063,126	444,921,010
Note 2: Weighted number of equity shares used for co	omputin	g diluted earnings per shar	e:
Weighted number of equity shares used for computing basic earnings per share		447,063,126	444,921,010
Add: Weighted average number of potential equity shares on account of employee stock options (refer note 4)		14,800,653	-
Weighted average number of equity shares used as the denominator in calculating basic/diluted earnings per share		461,863,779	444,921,010

Note 3: Treasury shares are excluded from weighted-average numbers of Equity Shares used as a denominator in the calculation of basic and diluted EPS.

Note 4: Stock options granted to the employees under various ESOP schemes are considered to be potential equity shares. In view of losses during the previous year, the potential equity shares which are anti-dilutive have been ignored in the calculation of diluted earnings per share. For details relating to stock options, refer note 25.

# Note 27: Interests in other entities

# (a) Subsidiaries

The subsidiaries in the Groups at March 31, 2024 are set out below. Unless otherwise stated, they have share capital consisting solely of equity shares that are held directly by the Parent entity, and the proportion of ownership interests held equals the voting rights held by the Parent entity. The Country of incorporation or registration is also their principal place of business.

# Notes forming part of the Consolidated Financial Statements

for the year ended March 31, 2024

# Note 27: Interests in other entities (Contd.)

Name of Entity	Place of Business/	Ownership interests held by the group		Ownership interest held by noncontrolling interests		Principal Activities	
	Country of Incorporation	2024	2023	March 31, 2024	2023		
	T 1'	%	%	%	%	<b>T</b>	
Policybazaar Insurance Brokers Private Limited	India	100	100	-	-	Licensed insurance broker, engaged in providing insurance broker services	
Paisabazaar Marketing and Consulting Private Limited	India	100	100	-	-	Online comparison and sales of financial products	
call Support Services Private Limited	India	100	100	-	-	Call centre operations	
accurex Marketing and ionsulting Private Limited	India	100	100	-	-	Support services in motor vehicle claims and related assistance	
PB Marketing and Consulting Private Limited	India	100	100	-	-	Online, offline and direct marketing of Insurance products	
Docprime Technologies Private Limited	India	100	100	-	-	Engaged in online healthcare related services	
PB Financial Account Aggregators Private Limited	India	100	100	-	-	Business of account aggregation	
Visit Internet Services Private Limited (Subsidiary of Docprime Technologies Private Limited)	India	100	100	-	-	Engaged in integrated health care, medical and related services	
MyLoanCare Ventures Private Limited (w.e.f June 8, 2022)	India	70.10	70.10	29.90	29.90	Engaged in lending business and online comparison and sales of financial products	
MLC Finotech Private Limited (Subsidiary of Myloancare Ventures Private Limited) (w.e.f. October 11, 2022)	India	70.10	70.10	29.90	29.90	Online comparison and sales of financial products	
PB Fintech FZ-LLC	UAE	100	100	-	-	Online, offline and direct marketing of Insurance products	
ZPHIN Computer Systems and Software Designing – Sole Proprietorship L.L.C. (Subsidiary of PB Fintech FZ LLC) (w.e.f. November 23, 2022)	UAE	100	100	-	-	Engaged in business of Information technology and related services	

# (b) Interests in associates - individually immaterial associates

The Group has two associates (namely, Visit Health Private Limited and YKNP Marketing Management LLC as at March 31, 2024 & March 31, 2023) which, in the opinion of the directors, are not material to the group. These individually immaterial associates are accounted for using the equity method.

for the year ended March 31, 2024

# Note 27: Interests in other entities (Contd.)

		(₹ in Lakhs)
Particulars	March 31, 2024	March 31, 2023
Aggregate carrying amount of individually immaterial associates	4,544	4,746
Aggregate amounts of the group's share of:		
Loss from continuing operations	(202)	(17)
Post-tax profit/loss from discontinued operations	-	-
Other comprehensive income	-	-
Total comprehensive loss	(202)	(17)

# Note 28: Related Party Disclosures:

Disclosures in accordance with the requirements of IND AS - 24 on Related Party Disclosures, as identified by the management are set out as below:

# (a) Names of Related Parties and nature of relationship:

i) Entities where control exists - direct and indirect subsidiaries:

		Principal place of		% Shareholding / Voting Power		
S.No.	Name of the entity	operation / Country of Incorporation	Principal Activities	As at March 31, 2024	As at March 31, 2023	
	Direct Subsidiaries					
1	Policybazaar Insurance Brokers Private Limited.	India	Licensed insurance broker, engaged in providing insurance broker services	100%	100%	
2	Paisabazaar Marketing and Consulting Private Limited	India	Online comparison and sales of financial products	100%	100%	
3	Icall Support Services Private Limited	India	Call centre operations	100%	100%	
4	Accurex Marketing and Consulting Private Limited	India	Support services in motor vehicle claims and related assistance	100%	100%	
5	PB Marketing and Consulting Private Limited	India	Online, offline and direct marketing of Insurance products	100%	100%	
6	Docprime Technologies Private Limited	India	Engaged in online healthcare related services	100%	100%	
7	PB Financial Account Aggregators Private Limited	India	Business of account aggregation	100%	100%	
8	PB Fintech FZ-LLC	UAE	Online, offline and direct marketing of Insurance products	100%	100%	
9	MyLoanCare Ventures Private Limited (w.e.f June 8, 2022)	India	Engaged in lending business and online comparison and sales of financial products	70.10%	70.10%	

# Notes forming part of the Consolidated Financial Statements

for the year ended March 31, 2024

		Principal place of				% Shareholding / Voting Power	
S.No.	Name of the entity	operation / Country of Incorporation	Principal Activities		As at March 31, 2024	As at March 31 2023	
	Indirect Subsidiaries						
1	Visit Internet Services Private Limited (Subsidiary of Docprime Technologies Private Limited)	India	Engaged in integrated based health care, medical and related services		100%	1009	
2	MLC Finotech Private Limited (Subsidiary of Myloancare Ventures Private Limited) (w.e.f. October 11, 2022)	India	Online comparison and sales of financial products		70.10%	70.109	
3	ZPHIN Computer Systems and Software Designing – Sole Proprietorship L.L.C. (Subsidiary of PB Fintech FZ LLC) (w.e.f. November 23, 2022)	UAE	Information technology and related services		100%	1009	
Assoc	tiates						
		Principal place of operation /			% Shareholding / Voting Power		
S.No.	Name of the entity	Country of Incorporation	Principal Activities		As at March 31, 2024	As at March 31 2023	
	Direct Associates						
1	MyLoanCare Ventures Private Limited (subsidiary w.e.f June 8, 2022)	India	Engaged in lending business and online comparison and sales of financial products		-	Ν	
1	Indirect Associates YKNP Marketing Management LLC (Associate of PB Fintech FZ LLC w.e.f November 10, 2022)	UAE	Engaged in online marketing and sales consulting		26.72%	26.72	
2	Visit Health Private Limited (Associate of Docprime Technologies Private Limited)	India	Engaged in online healthcare related services		41.50%	31.62	
Key M	lanagement Personnel (KMP):						
S.No	Name		1	Designation			
1	Mr. Yashish Dahiya			Director, Chairman and Chief Executive Officer			
				Whole Time Director and Vice Chairman			
	Mr. Alok Bansal		1	Chief Financial Officer (w.e.f. May 02, 2022)			
2	Mr. Alok Bansal Mr. Mandeen Mehta				wef Mav 02	2022)	
2 3	Mr. Mandeep Mehta		(	Chief Financial Officer (			
2			(	Chief Financial Officer ( Whole Time Director an	d (appointed	as Chief	
2 3	Mr. Mandeep Mehta Mr. Sarbvir Singh		(   	Chief Financial Officer ( Whole Time Director an Executive Officer w.e.f.	d (appointed	as Chief	
2 3 4	Mr. Mandeep Mehta		1	Chief Financial Officer ( Whole Time Director an	d (appointed	as Chief	
2 3 4 5	Mr. Mandeep Mehta Mr. Sarbvir Singh Ms. Kitty Agarwal		( ] ] ]	Chief Financial Officer ( Whole Time Director an Executive Officer w.e.f. Independent Director	d (appointed	as Chief	
2 3 4 5 6	Mr. Mandeep Mehta Mr. Sarbvir Singh Ms. Kitty Agarwal Mr. Kaushik Dutta			Chief Financial Officer ( Whole Time Director an Executive Officer w.e.f. Independent Director Nominee Director	d (appointed	as Chief	
2 3 4 5 6 7	Mr. Mandeep Mehta Mr. Sarbvir Singh Ms. Kitty Agarwal Mr. Kaushik Dutta Mr. Nilesh Bhaskar Sathe			Chief Financial Officer ( Whole Time Director an Executive Officer w.e.f. Independent Director Nominee Director Independent Director	d (appointed	as Chief	

given under IND AS 24- Related Party Disclosures.

for the year ended March 31, 2024

#### Note 28: Related Party Disclosures (Contd.)

iv) Relatives of key management personnel where transactions have taken place:

S.No	Name of Relatives	Relationship
1	Mrs. Swatee Agrawal	Spouse of Director

#### b) Transactions with related parties

(₹ in Lakhs)

					(( III Luitilo)	
S. No		Associates / 1 control of an o significant in the G	entity having fluence over	Key Management Personnel (KMP) /Relatives of KMP		
		March 31, 2024	March 31, 2023	March 31, 2024	March 31, 2023	
	Transactions					
1	Medical Teleservices received from associate company					
	Visit Health Private Limited	9	19	-	-	
2	Business Promotion Services received from associate company					
	Visit Health Private Limited	100	622	-	-	
3	Sale of Leads to Associate					
	YKNP Marketing Management LLLC	293	-	-	-	
4	Amount reimbursed to Associate for other expenses					
	YKNP Marketing Management LLLC	205	-	-	-	
5	Remuneration (Gross of Tax)					
	Mr. Yashish Dahiya*	-	-	12,406	21,314	
	Mr. Mandeep Mehta	-	-	594	356	
	Mr. Alok Bansal	-	-	5,343	9,190	
	Mr. Sarbvir Singh**	-	-	2,090	3,430	
	Others (Independent Directors)		-	189	197	
6	IT consultancy charges					
	Swatee Agrawal	-	-	-	2	

#### (c) Related parties balances as at year end

					(₹ in Lakhs)
S. No	Particulars	Associates / 1 control of an o significant in the G	entity having fluence over	Key Managen (KMP) / Rela	ent Personnel tives of KMP
		March 31,	March 31,	March 31,	March 31,
		2024	2023	2024	2023
1	Trade Payables [refer note 11(a)]				
	Visit Health Private Limited	108	114	-	-
	YKNP Marketing Management LLLC	153	-	-	-
2	Trade receivables [refer note 6(d)]				
	YKNP Marketing Management LLLC	303	-	-	-

## Notes forming part of the Consolidated Financial Statements

for the year ended March 31, 2024

#### Note 28: Related Party Disclosures (Contd.)

Note 1: Amounts are exclusive of applicable taxes.

Note 2: All related party transactions entered during the year were in ordinary course of the business and are on arm length basis. All outstanding receivable balances are unsecured and repayable in cash.

\*includes ₹ 270 lakhs remuneration paid to Mr. Yashish dahiya from PB Fintech FZ LLC (wholly owned subsidiary of PB Fintech Limited).

\*\*Mr. Sarbvir Singh is taking remuneration from Policybazaar Insurance Brokers Private Limited (wholly owned subsidiary of PB Fintech Limited).

(d) Key management personnel compensation

#### Particulars

### Short-term employee benefits\* Post-employment benefits Other Long-term employee benefits Employee share based payments **Total compensation**

\* including sitting fees and remuneration to independent directors of the Company

#### Note 29: Segment Reporting

The Group is primarily engaged in the business of insurance broking and providing online marketing, consulting and support services through its online portal policybazaar.com and paisabazaar.com largely for the financial services industry. The Group earns its revenue majorly within India only.

Operating segments are reported in a manner consistent with the internal reporting provided to the Chief Operating Decision Maker (CODM). All operating segments' results are reviewed regularly by the Company's Chief Executive Officer and Chief Financial Officer, who have been identified as the CODM, to assess the financial performance and position of the Group and makes strategic decisions.

Based on nature of services rendered, the risk and returns, internal organization and management structure, nature of the regulatory environment and the internal performance reporting systems, the management considers that the Group is organized into two reportable segments:

- marketing, consulting and support services provided largely to the financial services industry.

#### Particulars

1	Segment Revenue:
	Insurance services
	Other Services
	Total Revenue
2	Segment Profit:
	Profit/(loss) (before finance cost and tax)
	Insurance services
	Other services
	Total Profit

	(₹ in Lakhs)
Year ended March 31, 2024	Year ended March 31, 2023
962	960
4	10
2	5
19,654	33,512
20,622	34,487

a) Insurance services : This Segment consists of Insurance Broker services provided by the Group. Insurance broker services are regulated by the Insurance Regulatory Development Authority (Insurance Brokers) Regulations, 2018.

b) Other services: This Segment consists of commission from online financial products aggregation service, online

	(₹ in Lakhs)
Year ended March 31, 2024	Year ended March 31, 2023
275,026	126,785
68,742	129,000
343,768	255,785
25,936	(23,803)
(15,579)	(22,857)
10,357	(46,660)

for the year ended March 31, 2024

#### Note 29: Segment Reporting (Contd.)

3	Interest Income		
	Insurance services	6,477	2,686
	Other Services	27,600	19,285
4	Depreciation & amortization		
	Insurance services	5,750	4,477
	Other Services	3,122	1,905
5	Income tax expense		
	Insurance services	333	-
	Other Services	937	(2)

(**x** :... **r** . 1.1. .)

			(₹ in Lakhs)
Part	iculars	As at	As at
		March 31, 2024	March 31, 2023
1	Segment Assets		
	Insurance services	235,048	159,889
	Other Services	437,803	465,514
	Total Assets	672,851	625,403
2	Segment liabilities		
	Insurance services	55,199	42,863
	Other Services	30,005	34,060
	Total liabilities	85,204	76,923
3	Additions to non-current assets		
	Insurance services	8,961	9,696
	Other Services	7,767	6,940
4	Other disclosures		
	Investments in an associate		
	Insurance services	-	-
	Other Services	4,544	4,746

Note:

Segment revenue is measured in the same way as in the Statement of Profit and Loss. There are no inter-segment sales. 1

Segment profit is before finance cost and income tax. 2

- 3 Interest income includes interest income on bank deposits, corporate bonds- measured at amortised cost, other financial assets and income tax refund.
- Segment assets includes fixed assets, trade receivables, cash and bank balances and other current assets and are 4 measured in the same way as in the financial statements. These assets are allocated based on the operations of the segment of the assets. Intragroup receivables and payables have been eliminated.
- 5 Non-current assets includes Property, plant and equipment, Right-of-use assets, and Intangible assets. These non current assets are allocated based on the operations of the segment. Intragroup sales, purchases of property, plant, and equipment, and intangible assets have been eliminated, including their associated profits and losses.
- The Revenue of ₹ 53,865 Lakhs attributable to the "Insurance Broker services" segment are derived from two external 6 customers (March 31, 2023 - ₹ 43,307 Lakhs from a single external customer and attributable to "Insurance Broker services" Segment).
- 7 The Revenue of ₹ 12,929 Lakhs attributable to the "Other Services" segment are derived from two external customers (March 31, 2023 - ₹ 24,710 Lakhs from a single external customer and attributable to "Other Services" Segment).

## Notes forming part of the Consolidated Financial Statements

for the year ended March 31, 2024

#### Note 30 : Fair value measurements

#### a) Financial instruments by category

their levels in the fair value hierarchy.

	N	/larch 31, 2024	1	ľ	March 31, 2023		
	FVTPL	FVOCI	Amortised cost	FVTPL	FVOCI	Amortised cost	
Financial assetst							
Investments*							
- Mutual funds	41,751	-	-	55,538	-	-	
- Equity instruments	609	-	-	581	-	-	
- Corporate Bonds	-	102	88,020	-	111	-	
- Others	821	-	-	1,234	-	-	
Trade receivables	-	-	65,052	-	-	67,731	
Cash and cash equivalents	-	-	32,486	-	-	7,234	
Other bank balances	-	-	41,011	-	-	69,038	
Loan to employees	-	-	71	-	-	67	
Loans towards financing	-	-	973	-	-	1,227	
activities							
Other financial assets	-	-	324,871	-	-	369,541	
Total financial assets	43,181	102	552,484	57,353	111	514,838	

\* Excluding Investment in associates measured as per equity method in accordance with Ind AS 28

	March 31, 2024			I	March 31, 2023	3
	FVTPL FVOCI Amortised cost			FVTPL	FVOCI	Amortised cost
Financial liabilities						
Trade payables	-	-	30,106	-	-	30,610
Other financial liabilities	-	-	14,115	-	-	11,886
Total financial liabilities	-	-	44,221	-	-	42,496

#### b) Fair value hierarchy

This section explains the judgments and estimates made in determining the fair values of the financial instruments that are (a) recognised and measured at fair value and (b) measured at amortised cost and for which fair values are disclosed in the financial statements. To provide an indication about the reliability of the inputs used in determining fair value, the Group has classified its financial instruments into the three levels prescribed under the accounting standard. An explanation of each level follows underneath the table.

#### Financial assets measured at fair value :

				(	(₹ in Lakhs)
As at March 31, 2024	Notes	Level 1	Level 2	Level 3	Total
Financial assets					
Financial Investments at FVTPL:					
Investments in mutual funds	6(a)	41,751	-	-	41,751
Investments in equity insutruments	6(a), 6(b)	604	-	5	609
Investments in others	6(b)	821	-	-	821
Financial investments at FVOCI					
Investments in corporate bonds	6(a)	102	-	-	102
Total financial assets		43,278	-	5	43,283

#### The following table shows the carrying amounts and fair value of financial assets and financial liabilities, including

#### (₹ in Lakhs)

(₹ in Lakhs)

for the year ended March 31, 2024

#### Note 30 : Fair value measurements (Contd.)

				(	(₹ in Lakhs)
As at March 31, 2023	Notes	Level 1	Level 2	Level 3	Total
Financial assets					
Financial Investments at FVTPL:					
Investments in mutual funds	6(a)	55,538	-	-	55,538
Investments in equity insutruments	6(a), 6(b)	576	-	5	581
Investments in others	6(b)	1,234	-	-	1,234
Financial investments at FVOCI					
Investments in corporate bonds	6(a)	111	-	-	111
Total financial assets		57,459	-	5	57,464

The Group uses the following hierarchy for determining and disclosing the fair value of financial instruments:

Level 1 : Level 1 hierarchy includes financial instruments measured using quoted prices (unadjusted) in the active market for identical assets that the entity can access at the measurement date. Mutual funds that have price quoted by the respective mutual fund houses and are valued using the closing Net asset value (NAV).

Level 2: The fair value of financial instruments that are not traded in an active market (for example, over-the-counter derivatives) is determined using valuation techniques which maximise the use of observable market data and rely as little as possible on entity-specific estimates. If all significant inputs required to fair value an instrument are observable, the instrument is included in level 2.

Level 3: If one or more of the significant inputs is not based on observable market data, the instrument is included in level 3. For example, unlisted equity securities, etc.

There are no transfers between levels 1 and 2 during the year.

The group's policy is to recognise transfers into and transfers out of fair value hierarchy levels as at the end of the reporting period.

#### c) Valuation technique used to determine fair value

Specific valuation techniques used to value financial instruments include:

the use of quoted market prices or mutual fund houses quotes (NAV) for such instruments. This is included in Level 1.

#### d) Fair value of financial assets and liabilities measured at amortised cost

The carrying amounts of loans, trade receivables, cash and cash equivalents, other bank balances, other financial assets, trade payables and other financial liabilities are considered to be the same as their fair values due to their short term nature. Further, the carrying amount of investment made in corporate bonds measured at amortised cost in the financial statements are a reasonable approximation of ther fair values since the Group does not anticipate that the carrying amount would be significantly different from the fair value.

#### Note 31: Financial risk and Capital management

#### A) Financial risk management framework

The Group's activities expose it to market risk, liquidity risk and credit risk.

This note explains the sources of risk which the entity is exposed to and how the entity manages the risk.

Risk	Exposure arising from	Measurement	Management
Credit risk	Cash and cash equivalents, trade receivables, loans and other financial assets measured at amortised cost	Aging analysis	Diversification of bank deposits and investments
Liquidity risk	Trade payables, other financial liabilities and lease liabilities	Rolling cash flow forecasts	Availability of surplus cash
Market Risk	Investments in mutual funds, equity investments and corporate bonds and debentures	Credit rating	Portfolio diversification and regular monitoring

## Notes forming part of the Consolidated Financial Statements

for the year ended March 31, 2024

#### Note 31: Financial risk and Capital management (Contd.)

#### (a) Credit risk

Credit risk is the risk of financial loss to the group if a customer or counterparty to a financial instrument fails to meet its contractual obligations, and arises principally from the Group's receivables from customers.

### Trade receivables related credit risk

The Group's exposure to credit risk is influenced mainly by the individual characteristics of each customer. However, management also considers the factors that may influence the credit risk of its customer base, including the default risk of the industry. A default on a financial asset is when the counterparty fails to make contractual payments within 90 days of when they fall due. This definition of default is determined by considering the business environment in which Group operates and other macro-economic factors.

Credit quality of a customer is assessed based on its credit worthiness and historical dealings with the Group, market intelligence and goodwill. Outstanding customer receivables are regularly monitored.

The group has established an allowance for impairment that represents its expected credit losses in respect of trade and other receivables. The management uses a simplified approach for the purpose of computation of expected credit loss for trade receivables and 12-month expected credit loss for other receivables. An impairment analysis is performed at each reporting date on an individual basis for major parties. The calculation is based on historical data of actual losses. The Group evaluates the concentration of risk with respect to trade receivables as low.

Trade receivables are written off when there is no reasonable expectation of recovery.

#### **Provision for expected credit losses**

The Group provides for expected credit loss based on the following:

		Basis for r	ecognition of ex	pected credit los	s provision
Category	Description of category	Security deposits	Loans to employees	Loans towards financing activities	Trade receivables
High quality assets, negligible credit risk	Assets where the counter-party has strong capacity to meet the obligations and where the risk of default is negligible or nil				
Quality assets, low credit risk	Assets where there is low risk of default and where the counterparty has sufficient capacity to meet the obligations and where there has been low frequency of defaults in the past	12-month expected credit loss	12-month expected credit loss	12-month expected credit loss	Lifetime expected credit losses

#### Year ended March 31, 2024:

(a) Expected credit loss for security deposits, loans to employees and loans towards financing activities:

							(₹ in Lakhs)
Particulars	Category	Description of category	Asset group	Estimated gross carrying amount at default	Expected probability of default	Expected credit losses	Carrying amount net of impairment provision
Loss allowance	High quality assets,	Assets where the counterparty	Security deposits	1,949	0.00%		1949
measured at 12 month expected	negligible credit risk	has strong capacity to meet the obligations	Loans to employees	71	0.00%		71
credit losses		and where the risk of default is negligible or nil	Loans towards financing activities	1,350	27.93%	(377)	973

for the year ended March 31, 2024

#### (b) Lifetime expected credit loss for trade receivables under simplified approach:

							(₹ in Lakhs)
Particulars/Ageing	Not Due	0-90 days past due	91-180 days past due	181-270 days past due	271-360 days past due	More than 360 days past due	Total
Gross carrying amount- trade receivables - billed	9,677	6,387	188	116	12	86	16,466
Gross carrying amount- trade receivable - unbilled	49,839	-	-	-	-	-	49,839
Expected loss rate	1.03%	8.24%	22.34%	17.24%	83.33%	46.51%	
Expected credit losses (Loss allowance - trade receivables)	615	526	42	20	10	40	1,253
Carrying amount of trade receivables (net of impairment)	58,901	5,861	146	96	2	46	65,052

Year ended March 31, 2023:

(a) Expected credit loss for security deposits, loans to employees and loans towards financing activities:

Particulars	Category	Description of category	Asset group	Estimated gross carrying amount at default	Expected probability of default	Expected credit losses	(₹ in Lakhs) Carrying amount net of impairment provision
Loss allowance measured at 12	High quality	Assets where the counterparty	Security deposits	1,936	0.00%	-	1,936
month expected credit losses	assets, negligible	has strong capacity to meet	Loans to employees	67	0.00%	-	67
	credit risk	the obligations and where the risk of default is negligible or nil	Loans towards financing activities	1,238	0.89%	(11)	1,227

(-· · · · · ·

(b) Lifetime expected credit loss for trade receivables under simplified approach:

							(₹ in Lakhs)
Particulars/Ageing	Not Due	0-90 days past due	91-180 days past due	181-270 day s past due	271-360 days past due	More than 360 days past due	Total
Gross carrying amount- trade receivables - billed	23,295	4,239	339	129	423	46	28,471
Gross carrying amount- trade receivable - unbilled	40,190	-	-	-	-	-	40,190
Expected loss rate	0%	3%	9%	53%	86%	98%	
Expected credit losses (Loss allowance - trade receivables)	281	141	29	69	365	45	930
Carrying amount of trade receivables (net of impairment)	63,204	4,098	310	60	58	1	67,731

The following table summarizes the change in loss allowance measured using the life time expected credit loss model:

Particulars	₹ in Lakhs
Loss allowance on March 31, 2022	628
Changes in loss allowance	302
Loss allowance on March 31, 2023	930
Changes in loss allowance	323
Loss allowance on March 31, 2024	1,253

## Notes forming part of the Consolidated Financial Statements

for the year ended March 31, 2024

#### **Treasury related credit risk**

Credit risk on cash and cash equivalents and other deposits with banks is limited as the Group generally invest in deposits with banks with high credit ratings assigned by external credit rating agencies, accordingly the Group considers that the related credit risk is low. Impairment on these items are measured on the 12-month expected credit loss basis.

#### (b) Liquidity risk

Liquidity risk is the risk that the group will encounter difficulty in meeting the obligations associated with its financial liabilities that are settled by delivering cash or another financial asset. The Group's approach to managing liquidity is to ensure, as far as possible, that it will have sufficient liquidity to meet its liabilities when they are due, under both normal and stressed conditions, without incurring unacceptable losses or risking damage to the group's reputation.

The Group's treasury maintains flexibility in funding by maintaining liquidity through investments in liquid funds. Management monitors rolling forecasts of the Group's liquidity position and cash and cash equivalents on the basis of expected cash flows.

### **Maturities of financial liabilities**

The amounts disclosed in the table are the contractual undiscounted cash flows. Balances due within 12 months equal their carrying balances as the impact of discounting is not significant. Contractual maturities of financial liabilities:

March 31, 2024				(₹ in Lakhs)
	0 to 1 year	1 to 5 years	More than 5 years	Total
Non-derivatives				
Trade payables	30,106	-	-	30,106
Other financial liabilities	14,115	-	-	14,115
Lease liabilities	6,226	19,711	7,610	33,547
Total non-derivative liabilities	50,447	19,711	7,610	77,768
March 31, 2023				(₹ in Lakhs)
	0 to 1 year	1 to 5 years	More than 5 years	Total
Non-derivatives				

	0 to 1 year	
Non-derivatives		
Trade payables	30,610	
Other financial liabilities	11,886	
Lease liabilities	5,297	
Total non-derivative liabilities	47,793	

(c) Market risk

Market risk is the risk that the fair value of future cash flows of a financial instrument will fluctuate because of changes in market prices.

18,807

Price risk: The Group's exposure to securities price risk arises from investments held in mutual funds and classified in the balance sheet at fair value through profit or loss. To manage its price risk arising from such investments, the Group diversifies its portfolio. Quotes/NAV of these investments are available from the mutual fund houses.

Profit/losses for the year would increase/decrease as a result of gains/losses on these securities classified as at fair value through profit or loss.

Interest rate risk: The Group does not have any exposure to any floating-interest bearing assets, or any significant long term fixed bearing interest assets, its interest income and related cash inflows are not affected by changes in market interest rates, further there is no borrowing taken by the Group hence there is no exposure to interest rate risk. Currency risk: Foreign currency risk is the risk that the fair value or future cash flows of an exposure will fluctuate

beacuse of changes in foreign exchange rates. There is no outstanding forward contract and unhedged foreign currency exposure at the year end.

### B) Capital management

The Group's objectives when managing capital is to safeguard its ability to continue as a going concern, so that Group can continue to provide returns for shareholders and benefits for other stakeholders. The capital of the Group consist of equity capital and accumulated profits/losses. As at March 31, 2024 and March 31, 2023 the Group has no debt and the funding requirements are met through operating cash flows generated and equity.

18,807 5,207 71,807

5,207

30.610

11,886

29,311

for the year ended March 31, 2024

Note 32: Disclosure of additional information pertaining to the parent company, subsidiaries and associates as per Schedule III of Companies Act, 2013 (Division II) :	ation pertair	iing to the J	parent compa	ny, subsidiar	ies and associ	ates as per S	chedule III of (	Companies
	Net Assets i.e. total asse minus total liabilities	i.e. total assets tal liabilities	Share in Profit or (loss)	ofit or (loss)	Share in other comprehensive income/(loss)	ı other income/(loss)	Share in total comprehensive income/(loss)	total income/(loss)
Name of the entity in the Group	As % of consolidated net Assets	Amount (₹ in Lakhs)	As % of consolidated profit / (loss)	Amount (₹ in Lakhs)	As % of consolidated other comprehensive income/(loss)	Amount (₹ in Lakhs)	As % of consolidated total comprehensive income/(loss)	Amount (₹ in Lakhs)
Parent Company:								
PB Fintech Limited								
March 31, 2024	131.53%	772,937	56.19%	3,619	14.65%	(49)	58.47%	3,570
March 31, 2023	134.24%	736,270	15.20%	(7,415)	7.05%	19	15.24%	(2,396)
Subsidiaries:								
Indian								
Policybazaar Insurance Brokers Private Limited								
March 31, 2024	29.12%	171,134	245.68%	15,824	82.47%	(276)	254.64%	15,548
March 31, 2023	20.15%	110,499	64.69%	(31,566)	(92.30)%	(251)	65.57%	(31,817)
Paisabazaar Marketing and Consulting Private Limited								
March 31, 2024	9.77%	57,399	(139.30)%	(8,973)	(8.40)%	28	(146.50)%	(8,945)
March 31, 2023	11.59%	63,582	10.26%	(5,008)	4.94%	13	10.29%	(4,995)
Icall Support Services Private Limited								
March 31, 2024	0.26%	1,499	3.63%	234	1.85%	(9)	3.73%	228
March 31, 2023	0.24%	1,290	(0.53)%	256	2.36%	9	(0.54)%	262
PB Marketing and Consulting Private Limited								
March 31, 2024	0.09%	556	(0.15)%	(10)	0.00%	I	(0.16)%	(10)
March 31, 2023	0.10%	566	0.01%	(2)	%00.0		0.01%	(2)
Docprime Technologies Private Limited (including step down subsidiary)								
March 31, 2024	1.07%	6,264	0.45%	29	0.00%	ı	0.48%	29
March 31, 2023	1.14%	6,235	0.08%	(41)	0.00%		%60.0	(41)

## Notes forming part of the Consolidated Financial Statements

for the year ended March 31, 2024

Net Assets i e	i.e. total assets	ĩ		1		Share in total	
minus total liabilities	liabilities	Share in Pro	Share in Profit or (loss)	Share in other comprehensive income/(loss)	л оциел : income/(loss)	comprehensive income/(loss)	ı total income/(loss)
As % of consolidated net Assets	Amount (₹ in Lakhs)	As % of consolidated profit / (loss)	Amount (₹ in Lakhs)	As % of consolidated other comprehensive income/(loss)	Amount (₹ in Lakhs)	As % of consolidated total comprehensive income/(loss)	Amount (₹ in Lakhs)
0.00%	6	(0.04)%	(2)	0.00%		(0.04)%	(2)
0.00%	12	0.00%	1	0.00%		0.00%	1
%60.0	501	(0.12)%	(8)	%00.0		(0.12)%	(8)
%60.0	508	(0.02)%	11	%00.0		(0.02)%	11
0.41%	2,397	(13.98)%	(106)	4.83%	(16)	(15.01)%	(216)
0.66%	3,618	0.84%	(410)	(4.76)%	(13)	0.87%	(423)
40.80%	239,759	96.17%	6,193	80.75%	(270)	800.76	5,923
33.97%	186,310	75.34%	(36,764)	(89.75)%	(245)	76.27%	(37,009)
0.95%	5,586	(49.25)%	(3,172)	(27.43)%	92	(50.44)%	(3,080)
0.73%	4,022	8.45%	(4,122)	194.22%	528	7.41%	(3,594)
%60.0	544	(3.99)%	(257)	1.38%	(5)	(4.28)%	(262)
0.15%	850	0.15%	(72)	(1.08)%	(3)	0.15%	(75)
	As % of solidated t Assets 0.00% 0.09% 0.09% <b>40.80%</b> 33.97% 33.97% 0.55% 0.73% 0.73%	Amo (₹ in La 18 18	Amount (7 in Lakhs)         As % consoli profit/           b         (7 in Lakhs)         profit/           b         501         profit/           c         501         (1)           b         501         (1)           c         501         (1)           b         501         (1)           c         501         (1)           c         3,618         (1)           c         3,618         (1)           b         3,618         (1)           c         233,759         (1)           c         186,310         (1)           c         186,310         (1)           c         5586         (1)           c         5586         (1)           c         544         (1)           c         544         (1)	Amount (Fin Lakhs)         As % of consolidated profit / (loss)         Amou (Fin Lakhs)           > <td< td=""><td>Amount (<math>\chi</math> in Lakhs)As % of notit/(loss)Amount (<math>\chi</math> in Lakhs)Amount consolidated oth profit/(loss)Amount consolidated profit/(loss)Amount consolidated profit/(loss)1<math>\gamma</math><math>\gamma</math><math>\gamma</math><math>\gamma</math><math>\gamma</math>1<math>\gamma</math><math>\gamma</math><math>\gamma</math><math>\gamma</math><math>\gamma</math>1<math>\gamma</math><math>\gamma</math><math>\gamma</math><math>\gamma</math><math>\gamma</math>1<math>\gamma</math><math>\gamma</math><math>\gamma</math><math>\gamma</math><math>\gamma</math>1<math>\gamma</math><math>\gamma</math><math>\gamma</math><math>\gamma</math><math>\gamma</math>1<math>\gamma</math><math>\gamma</math><math>\gamma</math><math>\gamma</math><math>\gamma</math>1<math>\gamma</math><math>\gamma</math><math>\gamma</math><math>\gamma</math><math>\gamma</math>1<math>\gamma</math><math>\gamma</math><math>\gamma</math><math>\gamma</math><math>\gamma</math>1<math>\gamma</math><math>\gamma</math><math>\gamma</math><math>\gamma</math><math>\gamma</math>1<math>\gamma</math><math>\gamma</math><math>\gamma</math><math>\gamma</math><math>\gamma</math>1<math>\gamma</math><math>\gamma</math><math>\gamma</math><math>\gamma</math><math>\gamma</math>1<math>\gamma</math><math>\gamma</math><math>\gamma</math><math>\gamma</math><math>\gamma</math>1<math>\gamma</math><math>\gamma</math><math>\gamma</math><math>\gamma</math><math>\gamma</math>1<math>\gamma</math><math>\gamma</math><math>\gamma</math><math>\gamma</math><math>\gamma</math>1<math>\gamma</math><math>\gamma</math><math>\gamma</math><math>\gamma</math><math>\gamma</math>1<math>\gamma</math><math>\gamma</math><math>\gamma</math><math>\gamma</math><math>\gamma</math>1<math>\gamma</math><math>\gamma</math><math>\gamma</math><math>\gamma</math><math>\gamma</math>1<math>\gamma</math><math>\gamma</math><math>\gamma</math><math>\gamma</math><math>\gamma</math>1<math>\gamma</math><math>\gamma</math><math>\gamma</math><math>\gamma</math><math>\gamma</math>1<math>\gamma</math><math>\gamma</math><math>\gamma</math><math>\gamma</math><math>\gamma</math>1<math>\gamma</math><math>\gamma</math><math>\gamma</math><math>\gamma</math><math>\gamma</math>1<math>\gamma</math><math>\gamma</math><math>\gamma</math><math>\gamma</math><math>\gamma</math>1<math>\gamma</math></td><td>Amount (7 in Latkin) profit / (1058)Amount Amount (7 in Latkin) profit / (1058)Amount Amount (7 in Latkin)As % of Amount competensive income/(1058)Amount competensive income/(1058)Amount competensive income/(1058)Amount competensive income/(1058)Amount competensive income/(1058)Amount competensive income/(1058)Amount competensive to 0.00%Anount competensive income/(1058)Amount competensive to 0.00%Amount competensive to 0.00%Amount competensive to 0.00%1<math>= 1000000000000000000000000000000000000</math></td><td>Amount Amount (<math>i n i akis)</math>As % of Amount (<math>i n i akis)</math>As % of Amount (<math>i n i akis)</math>Amount Amount (<math>i n i akis)</math>Anount Amount (<math>i n i akis)</math>Anount (<math>i n i akis)</math>Anount (<math>i</math></td></td<>	Amount ( $\chi$ in Lakhs)As % of notit/(loss)Amount ( $\chi$ in Lakhs)Amount consolidated oth profit/(loss)Amount consolidated profit/(loss)Amount consolidated profit/(loss)1 $\gamma$ $\gamma$ $\gamma$ $\gamma$ $\gamma$ 1 $\gamma$	Amount (7 in Latkin) profit / (1058)Amount Amount (7 in Latkin) profit / (1058)Amount Amount (7 in Latkin)As % of Amount competensive income/(1058)Amount competensive income/(1058)Amount competensive income/(1058)Amount competensive income/(1058)Amount competensive income/(1058)Amount competensive income/(1058)Amount competensive to 0.00%Anount competensive income/(1058)Amount competensive to 0.00%Amount competensive to 0.00%Amount competensive to 0.00%1 $= 1000000000000000000000000000000000000$	Amount Amount ( $i n i akis)$ As % of Amount ( $i n i akis)$ As % of Amount ( $i n i akis)$ Amount Amount ( $i n i akis)$ Anount Amount ( $i n i akis)$ Anount ( $i$

for the year ended March 31, 2024

Net Assets i minus toti minus tot	Net Assets i.e. total assets							
	minus total liabilities	al assets vilities	Share in Profit or (loss)	fit or (loss)	Share in other comprehensive income/(loss)	a other income/(loss)	Share in total comprehensive income/(loss)	ı total income/(loss)
		Amount (₹ in Lakhs)	As % of consolidated profit / (loss)	Amount (₹ in Lakhs)	As % of consolidated other comprehensive income/(loss)	Amount (₹ in Lakhs)	As % of consolidated total comprehensive income/(loss)	Amount (₹ in Lakhs)
Interests in Associates (Investment as per equity method)								
Indian								
Myloancare Ventures Private Limited								
March 31, 2024 0.0	0.00%	'	0.00%	I	00.00%	I	0.00%	
March 31, 2023 0.0	0.00%		0.05%	(25)	0.00%	I	0.05%	(25)
Visit Health Private Limited								
March 31, 2024 0.5	0.52%	3,073	0.10%	9	0.00%	I	0.11%	9
March 31, 2023 0.5	0.56%	3,066	0.07%	(36)	00.00%	I	0.07%	(36)
Foreign								
YKNP Marketing Management LLC								
March 31, 2024 0.2	0.25%	1,471	(3.23)%	(208)	0.00%	I	(3.40)%	(208)
March 31, 2023 0.3	0.31%	1,679	%(60.0)	44	0.00%	I	%(60.0)	44
Adjustment due to consolidation								
March 31, 2024 (74.1)	(74.15)%	(435,723)	4.02%	259	30.67%	(103)	2.55%	156
March 31, 2023 (69.96	%(96.69)	(383,718)	0.83%	(405)	(10.43)%	(28)	0.89%	(433)
Total								
March 31, 2024 10	100%	587,647	100%	6,441	100.00%	(335)	100%	6,106
March 31, 2023 10	100%	548,480	100%	(48,794)	100.00%	272	100%	(48,522)

for the year ended March 31, 2024

#### Note 33: Business combinations

#### (I) Acquisition during the year ended March 31, 2023:

#### (a) Summary of acquisition

During the year ended March 31, 2023, the Parent entity has increased its stake in MyLoanCare Ventures Private Limited ("MyLoanCare") to 70.10% on June 08, 2022 for ₹ 3,658 lakhs, thereby making MyLoanCare a subsidiary of the Group (refer note 27). This acquisition will enable the Group to explore the lending business in India. Details of the purchase consideration, the net assets acquired and goodwill are as follows:

(i) Purchase consideration

### Particulars Cash paid Total purchase consideration

#### Particulars

### Assets Property, Plant & Equipment Intangible assets Investments Non-current financial assets (loans) Trade receivables Cash and cash equivalents Loans Income tax assets (net) Other current assets Liabilities Trade payables Other current liabilities Net identifiable assets acquired (iii) Calculation of Goodwill

### Particulars

Consideration transferred

Financial liabilities incurred to the former owner Acquisition date fair value of previously held equi Less: Net identifiable assets acquired

Goodwill

The Parent entity previously held 24.93% interest in MyLoanCare. The acquisition date fair value of previously held equity interest is ₹ 383 Lakhs and the gain of ₹ 24 lakhs has been recognised in other income as a result of the remeasuring the previously held equity interest.

The goodwill is attributable to the value of expected synergies arising from the acquisition. It will not be deductible for tax purposes.

### Significant judgement

(i) Acquired receivables

The fair value of acquired receivables is ₹ 25 Lakhs with respect of MyLoanCare. The gross contractual amount for trade receivables due is ₹ 25 Lakhs in respect of MyLoanCare with a loss allowance of ₹ Nil.

### (ii) Revenue and profit contribution

The acquired business contributed revenues of ₹ 536 Lakhs and loss of ₹ 482 Lakhs to the group for the period March 31, 2023. If the acquisitions had occurred on April 01, 2022, consolidated pro-forma revenue and loss for the year ended March 31, 2023 would have been ₹ 255,862 and ₹ 48,893 Lakhs respectively.

## Notes forming part of the Consolidated Financial Statements

	4,041
	4,041
	MyLoanCare
	(₹ in Lakhs)

(ii) The assets and liabilities recognised as a result of the acquisition are as follows:

(₹ in Lakhs)
MyLoanCare
(Fair Value)
10
1
106
116
25
3672
94
71
43
(19)
(50)
4,069

	(₹ in Lakhs)
	MyLoanCare
	3,658
rs of the acquired business	1,581
uity interest	383
	(4,069)
	1,553

for the year ended March 31, 2024

#### Note 33: Business combinations (Contd.)

#### (b) Purchase consideration - cash outflow

	(₹ in Lakhs)
Particulars	MyLoanCare
Outflow of cash to acquire subsidiaries, net of cash acquired	
Cash consideration	4,041
Less: Cash and other bank balances acquired	3,672
Net cash flow on acquistion	369

Note: The Parent entity has not incurred any acquisition related costs with respect to above.

#### Note 34 : Additional regulatory information required by Schedule III

#### (i) Details of Benami Property held

No proceedings have been initiated on or are pending against the Group for holding benami property under the Benami Transactions (Prohibition) Act, 1988 (45 of 1988) and Rules made thereunder. However, company has received summon under section 19 of Prohibition of Benami Property Transactions Act, 1988 requisiting certain information about the customers of the company. The company has duly furnished all the documents and information on February 09, 2024. No further communication received from the department since its last submission.

#### (ii) Borrowing secured against current assets

The group has no borrowings from banks or financial institutions on the basis of security of current assets during the current or previous financial year.

#### (iii) Wilful defaulter

None of the entities in the group have been declared wilful defaulter by any bank or financial institution or government or any government authority.

#### (iv) Relationship with struck off companies

						(₹ in Lakhs)
Name of the struck off company	Nature of transactions with struck off company	Relationship with the struck off company, if any, to be disclosed	Transaction for the year ended March 31, 2024	Transaction for the year ended March 31, 2023	Balance outstanding as at March 31, 2024	Balance outstanding as at March 31, 2023
Mac Realty Services Private Limited*	Other expenses	None	-	2	-	-
Sanriya Insurance Marketing Private Limited**	Marketing Expense	None	0	1	-	-
Swechha Development Private Limited**	Online marketing expense	None	-	0	-	-

\* Relates to Policybazaar Insurance Brokers Private Limited, subsidiary of the Holding Company

\*\* Relates to Paisabazaar Marketing and Consulting Private Limited, subsidiary of the Holding Company

#### (v) Compliance with number of layers of companies

The group has complied with the number of layers prescribed under the Companies Act, 2013.

#### (vi) Compliance with approved scheme(s) of arrangements

The Company has in its board meeting held on April 26, 2022 approved merger of Makesense Technologies Limited with the Company pursuant to section 230 to 232 of the Companies Act, 2013 read with the Companies (Compromises, arrangements and amalgamations) rules, 2016. The Merger application was filed with National Stock Exchange of India Limited and Bombay Stock Exchange Limited on May 18, 2022 . The National Stock Exchange of India Limited and Bombay Stock Exchange Limited issued no observation letters to the Company on January 06, 2023.

The Joint Application before the Hon'ble National Company Law Tribunal (Hon'ble Tribunal), Chandigarh Bench, under the provisions of Sections 230 to 232 of the Act was filed on May 03, As per order dated July 05, 2022 passed by Hon'ble Tribunal, meetings of Equity Shareholders and Unsecured Creditors of the Company were held on Saturday,

## Notes forming part of the Consolidated Financial Statements

for the year ended March 31, 2024

September 02, 2023 to approve Scheme of Amalgamation of Makesense Technologies Limited with the Company and other connected matters.

The second motion joint application was filed before Hon'ble Tribunal on September 14, 2023. The Approval of Hon'ble Tribunal is awaited.

#### (vii) Undisclosed income

There is no income surrendered or disclosed as income during the current or previous year in the tax assessments under the Income Tax Act, 1961, that has not been recorded in the books of account.

#### (viii)Details of crypto currency or virtual currency

The group has not traded or invested in crypto currency or virtual currency during the current or previous year.

- (ix) Valuation of property plant and equipment, intangible asset and investment property both during the current or previous year.
- (x) The Group do not hold any immovable property (other than properties where the Company is the lessee and the lease agreements are duly executed in favour of the lessee).
- demand or without specifying any terms of repayment.
- entities (Intermediaries) with the understanding that the Intermediary shall:
  - behalf of the group (Ultimate Beneficiaries) or

(ii) provide any guarantee, security or the like to or on behalf of the ultimate beneficiaries

- with the understanding (whether recorded in writing or otherwise) that Company shall:
- behalf of the Funding Party (Ultimate Beneficiaries) or
- (ii) provide any guarantee, security or the like on behalf of the ultimate beneficiaries

### Note 35 : Utilisation of the IPO proceeds:

The Company, in the financial year ended March 31, 2022, completed the Initial Public Offering (IPO) of 58,262,397 equity shares of face value of ₹2 each for cash at a price of ₹980 per equity aggregating to ₹570,971 lakhs comprising a fresh issue of 38,265,306 equity shares aggregating to ₹ 375,000 lakhs and on offer for sale of 19,997,091 equity shares aggregating to ₹ 195,971 Pursuant to the IPO, the equity shares of the Company got listed on National Stock Exchange (NSE) and Bombay Stock Exchange (BSE) on November 15, 2021. Out of the proceeds of offer for sale, 174,181 lakhs (net of selling shareholders share of IPO related expenses and applicable taxes) was remitted to selling shareholders.

The Company incurred ₹ 17,911 lakhs as IPO related expenses which were proportionately allocated between the selling shareholder and the Company. The Company's share of expenses was ₹ 11,749 lakhs, out of which ₹ 10,466 lakhs was adjusted against securities premium and ₹ 1,229 lakhs was charged to statement of profit & loss in the previous financial year. The Company charged ₹ 6,162 lakhs from the selling shareholder towards their share of IPO expenses. The utilisation of the net IPO proceeds is summarised as below:

				(₹ in lakhs)
Objects of the offer	Original amount (as per offer document)	Revised Amount	Amount utilised upto March 31, 2024	Unutilised amount as at March 31, 2024 #
Enhancing visibility and awareness of our brands, including but not limited to "Policybazaar" and "Paisabazaar"	150,000	150,000	117,304	32,696
New opportunities to expand growth initiatives to increase our Consumer base including offline presence	37,500	37,500	22,555	14,945

The group has not revalued its property, plant and equipment (including right-of-use assets) or intangible assets or

(xi) The Group has not granted any loans or advances in the nature of loans to promoters, directors, KMPs and the related parties (as defined under Companies Act 2013), either severally or jointly any other person which are repayable on

(xii) The Company has not advanced or loaned or invested funds to any other person(s) or entity(ies), including foreign

(i) directly or indirectly lend or invest in other persons or entities identified in any manner whatsoever by or on

(xiii) The Company has not received any fund from any person(s) or entity(ies), including foreign entities (Funding Party)

(i) directly or indirectly lend or invest in other persons or entities identified in any manner whatsoever by or on

for the year ended March 31, 2024

#### Note 35: Utilisation of the IPO proceeds: (Contd.)

Funding Strategic investments and acquisitions	60,000	60,000	4,040	55,960
Expanding our presence outside India	37,500	37,500	4,000	33,500
General corporate purposes*	76,309	76,269	76,269	-
Total	361,309	361,269	224,168	137,101

\* On finalization of offer expenses, the amount proposed to be utilized for General Corporate purposes was revised to ₹76,269 lakhs as compared to original amount of ₹ 76,309 lakhs.

# The unutilized amount of Net IPO proceeds as at March 31, 2024 and as at March 31, 2023 were invested in fixed deposits and other bank accounts maintained with scheduled commercial banks.

#### Note 36:

The Insurance Regulatory and Development Authority of India ("IRDAI") had carried out certain inspections of the books of account and records of the Policybazaar Insurance Brokers Private Limited (the "Wholly owned subsidiary" or "Policybazaar") to examine compliance with relevant laws and regulations for various financial years and issued its reports, requesting for responses to the observations stated therein. Policybazaar submitted its responses to the IRDAI subsequent to which IRDAI issued show cause notices in respect of the above inspection reports and certain other matters.

In the assessment of the management, supported by legal advice, as applicable, the above matters are not likely to have a material impact on the continuing operations of the Policybazaar as well as these financial statements. Policybazaar also reviewed the same in the light of IND AS 37 and concluded that at this stage a reliable estimate cannot be made of the possible obligation and the exact impact will be known on the conclusion of the proceedings by the IRDAI.

#### Note 37:

- (a) Deputy Director of Income Tax (DDIT) Delhi, has visited the premises of Paisabazaar Marketing and Consulting Private Limited (wholly owned subsidiary of Company) on 13th & 14th December, 2023 and enquired about certain vendors. Paisabazaar has provided all the information required and shall continue to provide any further details/information that might be required by the department in future. The business operations of the Paisabazaar continue as usual and have not been impacted due to the survey proceedings. In relation to this, Group has also received summon from the DDIT seeking various information/details. The Group has duly furnished all the documents and information.
- (b) In connection with the communication with Directorate General of GST (DGGI) relating to input credit availed by certain vendors of Paisabazaar Marketing and Consulting Private Limited (the "Wholly owned subsidiary" or "Paisabazaar"), Paisabazaar has provided necessary information / clarifications and made an initial deposit as agreed with DGGI. As per management assessment supported by tax counsel opinion no liability is likely to accrue on this matter and no adjustments on the financial statements is required. The Group has also received certain summons from the taxation authorities seeking various information/details. The Group has duly furnished all the documents and information.

Note: The Group engages reputed professional advisors to protect its interests and has been advised that it has strong legal positions against above disputes. It is not practicable for the Group to estimate the timings of cash outflows, if any, in respect of above pending resolution of the respective proceedings.

#### Note 38 : Transfer pricing

The Company has established a comprehensive system of maintenance of information and documents as required by the transfer pricing legislation under sections 92-92F of the Income Tax Act, 1961. For this purpose, the Company has appointed an independent consultant for conducting a Transfer Pricing study (the 'study') for the Assessment Year 2024-25. In the unlikely event that any adjustment is required consequent to completion of the study for the year ended March 31, 2024, the same would be made in the subsequent year. However, management is of the opinion that its international transactions are at arm's length so that the aforesaid legislation will not have any impact on the financial statements, particularly on the amount of tax expense and that of provision for taxation.

## Notes forming part of the Consolidated Financial Statements

for the year ended March 31, 2024

#### Note 39 : Events occurring after the reporting period

- shares at a price of ₹ 10 per share on April 09, 2024.
- businesses:

  - AED 3.877.400.

The above transations has no impact on the Consolidated financial statement for the year ended March 31, 2024. d) These financial statements were approved and adopted by Board of Directors of the Company in their meeting held on

May 07, 2024.

#### For Walker Chandiok & Co LLP

Chartered Accountants Firm Registration Number: 001076N/N500013

#### Ankit Mehra

Partner Membership No. 507429 Place: Gurugram Date: May 07, 2024

a) The Company, subsequent to the year ended March 31, 2024, incorporated a wholly-owned subsidiary named "PB Pay Private Limited" vide Certificate of Incorporation issued by Registrar of Companies, Central Registration Centre, Ministry of Corporate Affairs dated April 09, 2024, having Corporate Identity Number U66190HR2024PTC120573.

b) The Company, subsequent to the year ended March 31, 2024, has invested funds amounting to ₹ 2700 Lakhs in equity shares of PB Pay Private Limited (a "wholly owned subsidiary Company"). The Company has subscribed 2,70,00,000

c) The company subsequent to the year ended March 31, 2024, the board has considered and approved the following

(i) Divestment of 293,210 equity shares constituting 29.30% of the share capital of Visit Health Private Limited ("VHPL") held by Docprime Technologies Private Limited ("DTPL"), a wholly owned subsidiary of the Company for ₹7,600 lakhs. The Company will continue to retain and hold a shareholding of 1,22,083 equity shares.

(ii) Divestment of entire (100%) shareholding constituting 4,50,000 equity shares of Rs. 10 each and 82,759 Compulsorily Convertible Preference Shares ("CCPS") of ₹ 10 each of Visit Internet Services Private Limited ("VISPL") held by Docprime Technologies Private Limited ("DTPL"), a wholly owned subsidiary of the Company for ₹ 200 lakhs;

(iii) Acquisition of 100% shares of Genesis Group Limited, which holds 49% of Genesis Insurance Brokers LLC by Icall Support Services Private Limited, a wholly owned subsidiary of the Company at an aggregate consideration of

### For and on behalf of the Board of Directors

Yashish Dahiya Chairman and Chief Executive Officer DIN: 00706336 Place: Gurugram Date: May 07, 2024

Mandeep Mehta **Chief Financial Officer** 

Place: Gurugram Date: May 07, 2024 **Alok Bansal** Vice Chairman and Whole Time Director DIN: 01653526 Place: Gurugram Date: May 07, 2024

Bhasker Joshi **Company Secretary** M. No. F8032 Place: Gurugram Date: May 07, 2024

## Independent Auditor's Report

#### To the Members of PB Fintech Limited

### **Report on the Audit of the Standalone Financial Statements**

#### Opinion

- 1. We have audited the accompanying standalone financial statements of PB Fintech Limited ('the Company'), which comprise the Balance Sheet as at March 31, 2024 the Statement of Profit and Loss (including Other Comprehensive Income), the Statement of Cash Flow and the Statement of Changes in Equity for the year then ended, and notes to the standalone financial statements, including material accounting policy information and other explanatory information.
- 2. In our opinion and to the best of our information and according to the explanations given to us, the aforesaid standalone financial statements give the information required by the Companies Act, 2013 ('the Act') in the manner so required and give a true and fair view in conformity with the Indian Accounting Standards ('Ind AS') specified under section 133 of the Act read with the Companies (Indian Accounting Standards) Rules, 2015 and other accounting principles generally accepted in India, of the state of affairs of the Company as at March 31, 2024 and its profit (including

other comprehensive income), its cash flows and the changes in equity for the year ended on that date.

### **Basis for Opinion**

We conducted our audit in accordance with the Standards on Auditing specified under section 143(10) of the Act. Our responsibilities under those standards are further described in the Auditor's Responsibilities for the Audit of the Standalone Financial Statements section of our report. We are independent of the Company in accordance with the Code of Ethics issued by the Institute of Chartered Accountants of India ('ICAI') together with the ethical requirements that are relevant to our audit of the financial statements under the provisions of the Act and the rules thereunder, and we have fulfilled our other ethical responsibilities in accordance with these requirements and the Code of Ethics. We believe that the audit evidence we have obtained is sufficient and appropriate to provide a basis for our opinion.

#### Key audit matters

4. Key audit matters are those matters that, in our professional judgment, were of most significance in our audit of the standalone financial statements of the current period. These matters were addressed in the context of our audit of the financial statements as a whole, and in forming our opinion thereon, and we do not provide a separate opinion on these matters.

#### 5. We have determined the matter described below to be the key audit matter to be communicated in our report.

Key audit matter	How our audit addressed the key audit matter
Assessment of carrying value of investment in subsidiaries	Our audit procedures to address this key audit matter included, but were not limited to the following:
(Refer note 2 for the accounting policy and note 6(a) for disclosures of the accompanying standalone financial statements)	
The company has investments in unlisted subsidiaries of Rs. 432,134 lacs (net of provision for impairment of Rs 5,366 lacs) as on March 31, 2024 being carried at cost in accordance with Ind AS 27, Separate Financial Statements Such investments are tested for impairment in case any impairment indicators are identified in accordance with the requirements of Ind AS 36, Impairment of assets (Ind AS 36). The company has performed an assessment of appropriateness of the carrying amount of the investments as on the balance sheet date by estimating their recoverable value using the discounted cashflow model with the involvement of a valuation expert engaged by the management. This assessment is complex and requires estimation and judgment around the assumptions used therein. Key assumptions used in management's assessment of the recoverable amounts	<ul> <li>of impairment indicators and impairment testing performed.</li> <li>c) Assessed the professional competence and objectivity of the management's external valuation expert involved for performing the required valuations to estimate the recoverable value of investments.</li> <li>d) Tested the mathematical accuracy of the management valuation workings used for impairment assessment.</li> <li>e) Involved auditor's experts to assess the appropriateness of the valuation model used by the management and reasonableness</li> </ul>

#### Kev audit matter

include expected growth rates, estimates of future finan performance, market conditions, capital expendi and discount rates, among others, as attributable to s subsidiary. Based on the management's assessm impairment loss amounting to Rs. 27 lacs has be recognized during the year on such investment.

Considering the materiality of the amounts involved significant degree of judgement and subjectivity invol in the estimates and key assumptions used in determin the cash flows used in the impairment evaluation, we h determined impairment of such investments and ot amounts receivable as a key audit matter.

#### Information other than the Financial Statements and Auditor's Report thereon

6. The Company's Board of Directors are responsible after the date of this auditor's report.

This responsibility also includes maintenance of adequate accounting records in accordance with the provisions of the Act for safeguarding of the assets of the Company and for preventing and detecting frauds for the other information. The other information and other irregularities; selection and application of comprises the information included in the Annual appropriate accounting policies; making judgments Report, but does not include the standalone financial and estimates that are reasonable and prudent; and statements and our auditor's report thereon. The design, implementation and maintenance of adequate Annual Report is expected to be made available to us internal financial controls, that were operating effectively for ensuring the accuracy and completeness Our opinion on the standalone financial statements of the accounting records, relevant to the preparation does not cover the other information and we do not and presentation of the financial statements that express any form of assurance conclusion thereon. give a true and fair view and are free from material In connection with our audit of the standalone financial misstatement, whether due to fraud or error.

statements, our responsibility is to read the other information above when it becomes available and, in doing so, consider whether the other information is materially inconsistent with the standalone financial statements or our knowledge obtained in the audit or otherwise appears to be materially misstated.

When we read the Annual Report, if we conclude that there is a material misstatement therein, we are required to communicate the matter to those charged with governance.

#### Responsibilities of Management and Those Charged with **Governance for the Standalone Financial Statements**

7. The accompanying standalone financial statements 10. Our objectives are to obtain reasonable assurance have been approved by the Company's Board of about whether the financial statements as a whole Directors. The Company's Board of Directors are are free from material misstatement, whether due responsible for the matters stated in section 134(5) to fraud or error, and to issue an auditor's report that of the Act with respect to the preparation and includes our opinion. Reasonable assurance is a high presentation of these standalone financial statements level of assurance, but is not a guarantee that an audit that give a true and fair view of the financial conducted in accordance with Standards on Auditing position, financial performance including other will always detect a material misstatement when it comprehensive income, changes in equity and cash exists. Misstatements can arise from fraud or error flows of the Company in accordance with the Ind and are considered material if, individually or in AS specified under section 133 of the Act and other the aggregate, they could reasonably be expected to accounting principles generally accepted in India.

	Ho	w our audit addressed the key audit matter
ncial iture such nent, been and olved ning	f)	of assumptions made by the management relating to discount rate, risk premium, industry growth rate, etc. to assess their recoverability. Reconciled the cash flows used in valuations to approved business plans and critically challenged the inputs used by the management with respect to revenue and cost growth trends, among others, for reasonableness thereof basis our understanding of the business and market conditions.
have other		Performed sensitivity analysis in respect of the key assumptions such as discount and growth rates to ensure there is sufficient headroom for estimation uncertainty. Evaluated the adequacy of disclosures made by the Company in the financial statements in view of the requirements as specified in the Indian Accounting Standards.

- 8 In preparing the financial statements, the Board of Directors is responsible for assessing the Company's ability to continue as a going concern, disclosing, as applicable, matters related to going concern and using the going concern basis of accounting unless the Board of Directors either intends to liquidate the Company or to cease operations, or has no realistic alternative but to do so.
- Q The Board of Directors is also responsible for overseeing the Company's financial reporting process.
- Auditor's Responsibilities for the Audit of the Standalone **Financial Statements**

influence the economic decisions of users taken on 13. We also provide those charged with governance with the basis of these financial statements.

- 11. As part of an audit in accordance with Standards on Auditing, specified under section 143(10) of the Act we exercise professional judgment and maintain professional skepticism throughout the audit. We also:
  - Identify and assess the risks of material misstatement of the financial statements, whether due to fraud or error, design and perform audit procedures responsive to those risks, and obtain audit evidence that is sufficient and appropriate to provide a basis for our opinion. The risk of not detecting a material misstatement resulting from fraud is higher than for one resulting from error, as fraud may involve collusion, forgery, intentional omissions, misrepresentations, or the override of internal control:
  - Obtain an understanding of internal control relevant to the audit in order to design audit procedures that are appropriate in the circumstances. Under section 143(3)(i) of the Act we are also responsible for expressing our opinion on whether the Company has adequate internal financial controls with reference to financial statements in place and the operating effectiveness of such controls;
  - Evaluate the appropriateness of accounting policies used and the reasonableness of accounting estimates and related disclosures made by management;
  - Conclude on the appropriateness of Board of Directors' use of the going concern basis of accounting and, based on the audit evidence obtained, whether a material uncertainty exists related to events or conditions that may cast significant doubt on the Company's ability to continue as a going concern. If we conclude that a material uncertainty exists, we are required to draw attention in our auditor's report to the related disclosures in the financial statements or, if such disclosures are inadequate, to modify our opinion. Our conclusions are based on the audit evidence obtained up to the date of our auditor's report. However, future events or conditions may cause the Company to cease to continue as a going concern; and
  - Evaluate the overall presentation, structure and content of the financial statements, including the disclosures, and whether the financial statements represent the underlying transactions and events in a manner that achieves fair presentation.
- 12. We communicate with those charged with governance regarding, among other matters, the planned scope and timing of the audit and significant audit findings, including any significant deficiencies in internal control that we identify during our audit.

- a statement that we have complied with relevant ethical requirements regarding independence, and to communicate with them all relationships and other matters that may reasonably be thought to bear on our independence, and where applicable, related safeguards.
- 14. From the matters communicated with those charged with governance, we determine those matters that were of most significance in the audit of the financial statements of the current period and are therefore the key audit matters. We describe these matters in our auditor's report unless law or regulation precludes public disclosure about the matter or when, in extremely rare circumstances, we determine that a matter should not be communicated in our report because the adverse consequences of doing so would reasonably be expected to outweigh the public interest benefits of such communication.

#### **Other Matter**

15. The standalone financial statements of the PB Fintech Limited for the year ended March 31, 2023 were audited by the predecessor auditor, Price Waterhouse Chartered Accountants LLP, who have expressed an unmodified opinion on those standalone financial statements vide their audit report dated May 22, 2023.

#### Report on Other Legal and Regulatory Requirements

- 16. As required by section 197(16) of the Act based on our audit, we report that the Company has paid remuneration to its directors during the year in accordance with the provisions of and limits laid down under section 197 read with Schedule V to the Act.
- 17. As required by the Companies (Auditor's Report) Order, 2020 ('the Order') issued by the Central Government of India in terms of section 143(11) of the Act we give in the Annexure I a statement on the matters specified in paragraphs 3 and 4 of the Order, to the extent applicable.
- 18. Further to our comments in Annexure I, as required by section 143(3) of the Act based on our audit, we report, to the extent applicable, that:
  - a) We have sought and obtained all the information and explanations which to the best of our knowledge and belief were necessary for the purpose of our audit of the accompanying standalone financial statements;
  - b) In our opinion, proper books of account as required by law have been kept by the Company so far as it appears from our examination of those books:
  - c) The standalone financial statements dealt with by this report are in agreement with the books of account;

- d) In our opinion, the aforesaid standalone financial statements comply with Ind AS specified under section 133 of the Act:
- e) On the basis of the written representations received from the directors and taken on record by the Board of Directors, none of the directors is disgualified as on March 31, 2024 from being appointed as a director in terms of section 164(2) of the Act:
- f) With respect to the adequacy of the internal financial controls with reference to financial statements of the Company as on March 31. 2024 and the operating effectiveness of such controls, refer to our separate report in 'Annexure II' wherein we have expressed an unmodified opinion: and
- **g**) With respect to the other matters to be included in the Auditor's Report in accordance with rule 11 of the Companies (Audit and Auditors) Rules. 2014 (as amended), in our opinion and to the best of our information and according to the explanations given to us:
  - i. The Company, as detailed in note 25 and 38 to the standalone financial statements, has disclosed the impact of pending litigations on its financial position as at March 31, 2024.;
  - ii. The Company did not have any long-term contracts including derivative contracts for which there were any material foreseeable losses as at March 31, 2024:
  - iii. There were no amounts which were required to be transferred to the Investor Education and Protection Fund by the Company during the year ended March 31, 2024;
  - iv. a) The management has represented that, to the best of its knowledge and belief, as disclosed in note 35 (xii) to the standalone financial statements, no funds have been advanced or loaned or invested (either from borrowed funds or securities premium or any other sources or kind of funds) by the Company to or in any person(s) or entity(ies), including foreign entities ('the intermediaries'), with the understanding, whether recorded in writing or otherwise, that the intermediary shall, whether, directly or indirectly lend or invest in other persons or entities identified in any manner whatsoever by or on behalf of the Company ('the Ultimate Beneficiaries') or provide any guarantee, security or the like on behalf the Ultimate Beneficiaries;

### FINANCIAL STATEMENTS

- b) The management has represented that, to the best of its knowledge and belief, as disclosed in note 35 (xiii) to the standalone financial statements. no funds have been received by the Company from any person(s) or entity(ies), including foreign entities ('the Funding Parties'), with the understanding, whether recorded in writing or otherwise, that the Company shall, whether directly or indirectly, lend or invest in other persons or entities identified in any manner whatsoever by or on behalf of the Funding Party ('Ultimate Beneficiaries') or provide any guarantee, security or the like on behalf of the Ultimate Beneficiaries: and
- c) Based on such audit procedures performed as considered reasonable and appropriate in the circumstances, nothing has come to our notice that has caused us to believe that the management representations under subclauses (a) and (b) above contain any material misstatement
- v. The Company has not declared or paid any dividend during the year ended March 31, 2024.
- vi. Based on our examination which included test checks, the Company, in respect of financial vear commencing on 1 April 2023, has used an accounting software for maintaining its books of account which has a feature of recording audit trail (edit log) facility and the same has been operated throughout the year for all relevant transactions recorded in the software. Further, during the course of our audit we did not come across any instance of audit trail feature being tampered with.

For Walker Chandiok & Co LLP Chartered Accountants Firm's Registration No.: 001076N/N500013

> Ankit Mehra Partner Membership No.: 507429 UDIN: 24507429BKCKKI1920

> > Place: Gurugram Date: May 07, 2024

## Annexure I referred to in paragraph 17 of the Independent Auditor's Report of even date to the members of PB Fintech Limited on the standalone financial statements for the year ended March 31, 2024

In terms of the information and explanations sought by us and given by the Company and the books of account and records examined by us in the normal course of audit, and to the best of our knowledge and belief, we report that:

- i. a) (A) The Company has maintained proper records showing full particulars, including quantitative details and situation of property, plant and equipment and relevant details of right-of-use assets.
  - (B) The Company has maintained proper records showing full particulars of intangible assets.
  - b) The property, plant and equipment and rightof-use assets have been physically verified by the management during the year and no material discrepancies were noticed on such verification. In our opinion, the frequency of physical verification programme adopted by the Company, is reasonable having regard to the size of the Company and the nature of its assets.
  - c) The Company does not own any immovable property (other than properties where the Company is the lessee and the lease agreements are duly executed in favour of the lessee). Accordingly, reporting under clause 3(i)(c) of the Order is not applicable to the Company.
  - d) The Company has not revalued its property, plant and equipment including right-of-use assets or intangible assets during the year.
  - e) No proceedings have been initiated or are pending against the Company for holding any benami property under the Prohibition of Benami Property Transactions Act, 1988 (as amended) and rules made thereunder.
- ii. a) The Company does not hold any inventory Accordingly, reporting under clause 3(ii)(a) of the Order is not applicable to the Company.
- b) The Company has not been sanctioned by banks or financial institutions on the basis of security of current assets at any point of time during the year. Accordingly, reporting under clause 3(ii)(b) of the Order is not applicable to the Company.
- iii. The Company has not provided any guarantee or security or granted any loans or advances in the nature of loans or guarantee or security to any other entity during the year. Further, the Company has made investments in the Company during the year, in respect of which:
  - a) The Company has not provided any loans or provided any advances in the nature of loans, or guarantee, or security to any other entity during the year. Accordingly, reporting under clauses 3(iii)(a) of the Order is not applicable to the Company.

- b) The Company has not provided any guarantee or given any security or granted any loans or advances in the nature of loans during the year. However, the Company has made investment in 2 entities amounting to Rs. 38,997 lacs and in our opinion, and according to the information and explanations given to us, such investments made are, prima facie, not prejudicial to the interest of the Company.
- c) The Company does not have any outstanding loans and advances in the nature of loans at the beginning of the current year nor has granted any loans or advances in the nature of loans during the year. Accordingly, reporting under clauses 3(iii)(c), 3(iii)(d), 3(iii) (e) and 3(iii)(f) of the Order is not applicable to the Company.
- iv. In our opinion, and according to the information and explanations given to us, the Company has complied with the provisions of section 186 of the Act in respect of investments made, as applicable. Further, the Company has not entered into any transaction covered under section 185 and section 186 of the Act in respect of loans granted, guarantees and security provided by it.
- **v**. In our opinion, and according to the information and explanations given to us, the Company has not accepted any deposits or there are no amounts which have been deemed to be deposits within the meaning of sections 73 to 76 of the Act and the Companies (Acceptance of Deposits) Rules, 2014 (as amended). Accordingly, reporting under clause 3(v) of the Order is not applicable to the Company.
- vi. The Central Government has not specified maintenance of cost records under subsection (1) of section 148 of the Act, in respect of Company's services. Accordingly, reporting under clause 3(vi) of the Order is not applicable.
- vii.a) In our opinion, and according to the information and explanations given to us, undisputed statutory dues including goods and services tax, provident fund, employees' state insurance, income-tax, sales-tax, service tax, duty of customs, duty of excise, value added tax, cess and other material statutory dues, as applicable, have generally been regularly deposited with the appropriate authorities by the Company, though there have been slight delays in a few cases. Further, no undisputed amounts payable in respect thereof were outstanding at the year-end for a period of more than six months from the date they became payable.
- b) According to the information and explanations given to us, there are no statutory dues referred in sub-clause (a) which have not been deposited with the appropriate authorities on account of any dispute except for the following:

Name of the statute	Nature of dues	Gross Amount (Rs. in lacs)	Amount paid under Protest (Rs. in lacs)	Period to which the amount relates	Forum where dispute is pending
Income-Tax Act, 1961	Income Tax	1,669	Nil	AY 2016-17	Commissioner of Income-Tax (Appeals)
Income-Tax Act, 1961	Income Tax	7,253	533	AY 2016-17	Income Tax Appellate Tribunal

- viii. According to the information and explanations given to us, no transactions were surrendered or disclosed as income during the year in the tax assessments under the Income Tax Act, 1961 (43 of 1961) which have not been previously recorded in the books of accounts.
- ix. According to the information and explanations xiv. a) In our opinion and according to the information given to us, the Company does not have any and explanations given to us, the Company has loans or other borrowings from any lender. an internal audit system which is commensurate Accordingly, reporting under clause 3(ix) of the with the size and nature of its business as Order is not applicable to the Company. required under the provisions of section 138 of the Act.
- x. a) The Company has not raised any money by way of initial public offer or further public offer (including debt instruments), during the year. Accordingly, reporting under clause 3(x)(a) of the Order is not applicable to the Company.
- b) According to the information and explanations given to us and on the basis of our examination of the records of the Company, the Company has not made any preferential allotment or private placement of shares or (fully, partially or optionally) convertible debentures during the year. Accordingly, reporting under clause 3(x)(b) of the Order is not applicable to the Company.
- xi. a) To the best of our knowledge and according to the information and explanations given to us, no fraud by the Company or no fraud on the Company has been noticed or reported during the period covered by our audit.
  - b) According to the information and explanations given to us including the representation made to us by the management of the Company, no report under sub-section 12 of section 143 of the Act has been filed by the auditors in Form ADT-4 as prescribed under rule 13 of Companies (Audit and Auditors) Rules, 2014, with the Central Government for the period covered by our audit.
  - c) According to the information and explanations given to us including the representation made to us by the management of the Company, there the Company during the year.
- xix. According to the information and explanations are no whistle-blower complaints received by given to us and on the basis of the financial ratios, ageing and expected dates of realisation of financial assets and payment of financial liabilities, other xii. The Company is not a Nidhi Company and the Nidhi information in the standalone financial statements, Rules, 2014 are not applicable to it. Accordingly, our knowledge of the plans of the Board of Directors reporting under clause 3(xii) of the Order is not and management and based on our examination of applicable to the Company. the evidence supporting the assumptions, nothing xiii. In our opinion and according to the information and has come to our attention, which causes us to believe explanations given to us, all transactions entered that any material uncertainty exists as on the date of the audit report indicating that Company is not into by the Company with the related parties are capable of meeting its liabilities existing at the date in compliance with sections 177 and 188 of the Act, where applicable. Further, the details of such related of balance sheet as and when they fall due within a

(Amount in Rs. lacs)

party transactions have been disclosed in the standalone financial statements, as required under Indian Accounting Standard (Ind AS) 24, Related Party Disclosures specified in Companies (Indian Accounting Standards) Rules 2015 as prescribed under section 133 of the Act.

- b) We have considered the reports issued by the Internal Auditors of the Company till date for the period under audit.
- xv. According to the information and explanation given to us, the Company has not entered into any non-cash transactions with its directors or persons connected with its directors and accordingly, reporting under clause 3(xv) of the Order with respect to compliance with the provisions of section 192 of the Act are not applicable to the Company.
- xvi. a) The Company is not required to be registered under section 45-IA of the Reserve Bank of India Act, 1934. Accordingly, reporting under clauses 3(xvi)(a), (b) and (c) of the Order are not applicable to the Company.
- b) Based on the information and explanations given to us and as represented by the management of the Company, the Group (as defined in Core Investment Companies (Reserve Bank) Directions, 2016) does not have any CIC
- xvii. The Company has not incurred any cash losses in the current financial year as well as the immediately preceding financial year.
- xviii. There has been no resignation of the statutory auditors during the year. Accordingly, reporting under clause 3(xviii) of the Order is not applicable to the Company.

period of one year from the balance sheet date. We, however, state that this is not an assurance as to the future viability of the company. We further state that our reporting is based on the facts up to the date of the audit report and we neither give any guarantee nor any assurance that all liabilities falling due within a period of one year from the balance sheet date, will get discharged by the company as and when they fall due.

xx. According to the information and explanations given to us, the Company has met the criteria as specified under sub-section (1) of section 135 of the Act read with the Companies (Corporate Social Responsibility Policy) Rules, 2014, however, in the absence of average net profits in the immediately three preceding years, there is no requirement for the Company to spend any amount under subsection (5) of section 135 of the Act. Accordingly,

reporting under clause 3(xx) of the Order is not applicable to the Company

xxi. The reporting under clause 3(xxi) of the Order is not applicable in respect of audit of standalone financial statements of the Company. Accordingly, no comment has been included in respect of said clause under this report.

For Walker Chandiok & Co LLP Chartered Accountants Firm's Registration No.: 001076N/N500013

Ankit Mehra Partner

Membership No.: 507429

UDIN: 24507429BKCKKI1920

Place: Gurugram Date: May 07, 2024

## Annexure II to the Independent Auditor's Report of even date to the members of PB Fintech Limited on the standalone financial statements for the year ended March 31, 2024

Independent Auditor's Report on the internal financial controls with reference to the standalone financial statements under Clause (i) of Sub-section 3 of Section 143 of the Companies Act, 2013 ('the Act')

1. In conjunction with our audit of the standalone financial statements of PB Fintech Limited ('the Company') as at and for the year ended March 31, 2024, we have audited the internal financial controls with reference to financial statements of the Company as at that date.

#### Responsibilities of Management and Those Charged with Governance for Internal Financial Controls

2. The Company's Board of Directors is responsible for establishing and maintaining internal financial controls based on the internal financial controls with reference to standalone financial statements established by the Company considering the essential components of internal control stated in the Guidance Note on Audit of Internal Financial Controls over Financial Reporting ('the Guidance Note') issued by the Institute of Chartered Accountants of India ('ICAI'). These responsibilities include the design, implementation and maintenance of adequate internal financial controls that were operating effectively for ensuring the orderly and efficient conduct of the Company's business, including adherence to the Company's policies, the safeguarding of its assets, the prevention and detection of frauds and errors, the accuracy and completeness of the accounting records, and the timely preparation of reliable financial information, as required under the Act.

Auditor's Responsibility for the Audit of the Internal Financial Controls with Reference to Financial Statements

- 3. Our responsibility is to express an opinion on the Company's internal financial controls with reference to financial statements based on our audit. We conducted our audit in accordance with the Standards on Auditing issued by the ICAI prescribed under Section 143(10) of the Act, to the extent applicable to an audit of internal financial controls with reference to financial statements and the Guidance Note issued by the ICAI. Those Standards and the Guidance Note require that we comply with ethical requirements and plan and perform the audit to obtain reasonable assurance about whether adequate internal financial controls with reference to financial statements were established and maintained and if such controls operated effectively in all material respects.
- 4. Our audit involves performing procedures to obtain audit evidence about the adequacy of the internal financial controls with reference to financial statements and their operating effectiveness. Our

audit of internal financial controls with reference to financial statements includes obtaining an understanding of such internal financial controls, assessing the risk that a material weakness exists, and testing and evaluating the design and operating effectiveness of internal control based on the assessed risk. The procedures selected depend on the auditor's judgement, including the assessment of the risks of material misstatement of the financial statements, whether due to fraud or error.

5 We believe that the audit evidence we have obtained is sufficient and appropriate to provide a basis for our audit opinion on the Company's internal financial controls with reference to financial statements.

Meaning of Internal Financial Controls with Reference to Financial Statements

6. A company's internal financial controls with reference to financial statements is a process designed to provide reasonable assurance regarding the reliability of financial reporting and the preparation of financial statements for external purposes in accordance with generally accepted accounting principles. A company's internal financial controls with reference to financial statements include those policies and procedures that (1) pertain to the maintenance of records that, in reasonable detail, accurately and fairly reflect the transactions and dispositions of the assets of the company; (2) provide reasonable assurance that transactions are recorded as necessary to permit preparation of financial statements in accordance with generally accepted accounting principles, and that receipts and expenditures of the company are being made only in accordance with authorisations of management and directors of the company; and (3) provide reasonable assurance regarding prevention or timely detection of unauthorised acquisition, use, or disposition of the company's assets that could have a material effect on the financial statements.

Inherent Limitations of Internal Financial Controls with Reference to Financial Statements

7. Because of the inherent limitations of internal financial controls with reference to financial statements, including the possibility of collusion or improper management override of controls, material misstatements due to error or fraud may occur and not be detected. Also, projections of any evaluation of the internal financial controls with reference to financial statements to future periods are subject to the risk that the internal financial controls with reference to financial statements may become inadequate because of changes in conditions, or that the degree of compliance with the policies or procedures may deteriorate.

#### Opinion

8. In our opinion, the Company has, in all material respects, adequate internal financial controls with reference to standalone financial statements and such controls were operating effectively as

For Walker Chandiok & Co LLP **Chartered Accountants** Firm's Registration No.: 001076N/N500013

Ankit Mehra Partner Membership No.: 507429 UDIN: 24507429BKCKKI1920

Place: Gurugram Date: May 07, 2024

at March 31, 2024 based on the internal financial controls with reference to financial statements criteria established by the Company considering the essential components of internal control stated in the Guidance Note issued by the ICAI.

## **Standalone Balance Sheet**

as at March 31, 2024

#### Particulars

#### ASSETS

Non-current assets

Property, plant and equipment

Right-of-use assets

Intangible assets

Financial assets

(i) Investments

(ii) Other financial assets

Income tax assets (net)

Other non-current assets

Total non-current assets

Current assets

Financial assets

(i) Investments

(ii) Trade receivables

(iii) Cash and cash equivalents

(iv) Bank balances other than cash and cash equivalents

(v) Loans

(vi) Other financial assets

Other current assets

Total current assets

Total assets

### FINANCIAL STATEMENTS

		(₹ in Lakhs)
Notes	As at	As at
	March 31, 2024	March 31, 2023
4(a)	73	2
4(b)	483	774
5	16	24
6(a)	474,094	379,669
6(f)	13,790	135,861
7	5,175	3,456
8	8	11
	493,639	519,797
6(a)	9,953	10,584
6(b)	181	89
6(c)	16,390	2,943
6(d)	34,032	45,965
6(e)	9	8
6(f)	226,226	159,083
9	134	234
	286,925	218,906
	780,564	738,703

(**x** :... **x** . 1.1. .)

279

## **Standalone Balance Sheet**

as at March 31, 2024

			(₹ in Lakhs)
Particulars	Notes	As at March 31, 2024	As at March 31, 2023
EQUITY AND LIABILITIES			
Equity			
Equity share capital	10(a)	9,024	9,002
Other equity			
Reserves and surplus	10(c)	763,913	727,268
Total equity		772,937	736,270
Liabilities			
Non-current liabilities			
Financial liabilities			
(i) Lease liabilities	4(b)	103	484
Provisions	11	256	303
Total non-current liabilities		359	787
Current liabilities			
Financial liabilities			
(i) Lease liabilities	4(b)	378	319
(ii) Trade payables			
(a) total outstanding dues of micro and small enterprises	12(a)	334	32
(b) total outstanding dues other than (ii)(a) above	12(a)	4,762	394
(iii) Other financial liabilities	12(b)	711	616
Provisions	11	234	196
Other current liabilities	13	849	89
Total current liabilities		7,268	1,646
Total liabilities		7,627	2,433
Total equity and liabilities		780,564	738,703

The above Standalone Balance Sheet should be read in conjunction with the accompanying notes.

This is the Standalone Balance Sheet referred to in our report of even date.

For Walker Chandiok & Co LLP Chartered Accountants Firm Registration Number : 001076N/N500013

Ankit Mehra Partner Membership No. 507429 Place: Gurugram Date: May 07, 2024

For and on behalf of th	e Board of Directors
Yashish Dahiya	Alok Bansal
Chairman and Chief	Vice Chairman a
Executive Officer	Whole Time Dire
DIN: 00706336	DIN: 01653526
Place: Gurugram	Place: Gurugram
Date: May 07, 2024	Date: May 07, 202

Mandeep Mehta Chief Financial Officer

Place: Gurugram Date: May 07, 2024 DIN: 01653526 Place: Gurugram Date: May 07, 2024 Bhasker Joshi **Company Secretary** 

Vice Chairman and Whole Time Director

M. No. F8032 Place: Gurugram Date: May 07, 2024

## **Standalone Statement of Profit and Loss**

for the year ended March 31, 2024

			(₹ in Lakhs)
Particulars	Notes	Year ended	Year ended
Falticulais	Notes	March 31, 2024	March 31, 2023
Income:			
Revenue from operations	14	11,029	13,415
Other income	15	25,211	19,474
Total income		36,240	32,889
Expenses:			
Employee benefit expense	16	23,839	38,198
Finance costs	17	62	90
Depreciation and amortisation expense	18	305	374
Advertising and promotion expenses	19	6,282	303
Network and internet expenses	20	459	46
Other expenses	21	841	878
Total expenses		31,788	40,304
Profit/(loss) before exceptional items and tax		4,452	(7,415
Exceptional items (provision for investment impairment)	22	27	
Profit/(loss) before tax		4,425	(7,415
Income tax expense:			
Current Tax	23(a)	806	
Tax related to earlier years	23(a)	-	(0
Deferred tax	23(b)	-	
Total tax expense		806	(0
Profit/(loss) for the year		3,619	(7,415
Other comprehensive (loss)/income			
Items that will not be reclassified to profit or loss			
Remeasurement of post employment benefit obligations	11	(40)	1
[(Loss)/Gain]	11	(49)	19
Other comprehensive (loss)/income for the year, net of tax		(49)	19
Total comprehensive income/(loss) for the year		3,570	(7,396
Earnings/(loss) per equity share [face value per share			
₹ 2/- (March 31, 2023: 2/-)]	07	0.01	4.00
Basic (₹)	27	0.81	(1.67
Diluted (₹)	27	0.78	(1.6

The above Statement of Profit and Loss should be read in conjunction with the accompanying notes.

This is the Statement of Profit and Loss referred to in our report of even date.

For Walker Chandiok & Co LLP

Chartered Accountants Firm Registration Number : 001076N/N500013

Ankit Mehra Partner Membership No. 507429 Place: Gurugram Date: May 07, 2024

For and on behalf of the	Board of Directors
Yashish Dahiya	Alok Bansal
Chairman and Chief	Vice Chairman and
Executive Officer	Whole Time Director
DIN: 00706336	DIN: 01653526
Place: Gurugram	Place: Gurugram
Date: May 07, 2024	Date: May 07, 2024
Mandeep Mehta Chief Financial Officer	<b>Bhasker Joshi</b> Company Secretary M. No. F8032

Place: Gurugram Date: May 07, 2024 Place: Gurugram Date: May 07, 2024

## Standalone Statement of changes in equity

for the year ended March 31, 2024

### I) Equity share capital

	As at March 31, 2024		As at March 31, 2023	
	Number ofAmountShares(₹ in Lakhs)		Number of Shares	Amount (₹ in Lakhs)
Balance at the beginning of the reporting year	450,116,349	9,002	449,499,806	8,990
Add: New shares issued	1,087,115	22	616,543	12
Shares outstanding at the end of the year	451,203,464 9,024 <mark>450,116</mark>		450,116,349	9,002

#### II) Other equity

								(₹ in Lakhs)
		H	Reserves an	d surplus				
Particulars	Notes	Securities premium	Retained earnings	Equity settled share based payment reserve	General reserve	Treasury shares	Trust Reserve	Total
Balance as at April 01, 2022		677,554	(43,643)	46,577	2	-	-	680,490
Loss for the year	10(c)	-	(7,415)	-	-	-	-	(7,415)
Other comprehensive income	10(c)	-	19	-	-	-	-	19
Total comprehensive loss for the year		-	(7,396)	-	-	-	-	(7,396)
Transactions with owners in their capacity as owners:								
Exercise of options- transferred from equity settled share based payment reserve	10(c)	20,272	-		-	-	-	20,272
Group Settled share based payment	25(b)	-	-	20,186	-	-	-	20,186
Employee share-based payment expense	16	-	-	33,982	-	-	-	33,982
Transfer to Securities Premium for exercise of options	10(c)	-	-	(20,272)	-	-	-	(20,272)
Net results of ESOP trust operations	10(c)	-	-	-	-	6	-	6
Balance as at March 31, 2023		697,826	(51,039)	80,473	2	6	-	727,268
Profit for the year	10(c)	-	3,619	-	-	-	-	3,619
Other comprehensive loss	10(c)	-	(49)	-	-	-	-	(49)
Total comprehensive income for the year		-	3,570	-	-	-	-	3,570
Transactions with owners in their capacity as owners:								
Exercise of options- transferred from equity settled share based payment reserve	10(c)	12,901	-	-	-	-	-	12,901
Group settled share based payment	26(b)	-	-	13,500	-	-	-	13,500
Employee share-based payment expense	16	-	-	19,563	-	-	-	19,563
Transfer to Securities Premium for exercise of options	10(c)	-	-	(12,901)	-	-	-	(12,901)

## Standalone Statement of changes in equity

for the year ended March 31, 2024

								(₹ in Lakhs)
Particulars	Notes						Trust Reserve	Total
Transferred from treasury shares to trust reserve	10(c)	-	-	-	-	(6)	6	
Stock options excercised/sold from ESOP trust during the year	10(c)	-	-	-	-	0	-	C
Net results of ESOP trust operations	10(c)	-	-	-	-	-	12	12
Balance as at March 31, 2024		710,727	(47,469)	100,635	2	(0)	18	763,913

The above Statement of changes in equity should be read in conjunction with the accompanying notes.

This is the Statement of changes in equity referred to in our report of even date.

#### For Walker Chandiok & Co LLP

Chartered Accountants Firm Registration Number : 001076N/N500013

Ankit Mehra Partner Membership No. 507429 Place: Gurugram Date: May 07, 2024

#### For and on behalf of the Board of Directors Yashish Dahiya Alok Bansal

Chairman and Chief Executive Officer DIN: 00706336 Place: Gurugram Date: May 07, 2024

### Mandeep Mehta

Chief Financial Officer

Place: Gurugram Date: May 07, 2024

#### Vice Chairman and Whole Time Director DIN: 01653526 Place: Gurugram Date: May 07, 2024

#### Bhasker Joshi

**Company Secretary** M. No. F8032 Place: Gurugram Date: May 07, 2024

## **Standalone Statement of Cash Flows**

for the year ended March 31, 2024

Particulars	<b>March 31, 2024</b> (₹ in Lakhs)	<b>March 31, 2023</b> (₹ in Lakhs)
Cash flow from operating activities		
Profit/(loss) before tax	4,425	(7,415)
Adjustments for:		
Depreciation and amortisation expense	305	374
Property, plant and equipment written off	-	0
Profit on sale of property, plant and equipment	-	(5)
Exceptional items (provision for investment impairment)	27	-
Net gain on sale on financial assets mandatorily measured at fair value through profit or loss	(513)	(1,118)
Liabilities no longer required written back	-	(526)
Net fair value (gain)/loss on financial assets mandatorily measured at fair value through profit or loss	(486)	205
Loss allowance - trade receivables no longer required written back (net of adjustment for bad debts)	-	(22)
Loss allowance - other assets made/(no longer required written back)	14	(3)
Interest income	(24,211)	(17,996)
Finance costs	62	90
Foreign exchange fluctuations gain (net)	(0)	(2)
Employee share-based payment expense	19,563	33,982
Operating (loss)/profit before working capital changes	(814)	7,564
Change in operating assets and liabilities:		
(Increase)/decrease in trade receivables	(92)	488
Increase/(decrease) in trade payables	4,669	(493)
Decrease/(increase) in other non-current assets	3	(11)
Decrease in other current assets	86	1,946
Increase in other financial liabilities	12	261
Increase in loans current	(1)	(1)
Decrease/(increase) in other financial assets	2,225	(9,828)
(Decrease)/increase in provisions	(58)	0
Increase in other current liabilities	759	8
Cash inflow/(outflow) from operations	6,789	(66)
Income taxes paid (net of refunds)	(2,525)	(429)
Net cash inflow/(outflow) from operating activities (A)	4,264	(495)
Cash flows from investing activities		
Purchase of property, plant and equipment including intangible assets, change in capital advance and payable for capital assets	6	(30)
Proceeds from sale of property, plant and equipment and intangible assets	-	11
Investments in subsidiaries and associates	(38,997)	(139,079)
Purchase of corporate bonds	(41,196)	-
Purchase of mutual fund	(48,528)	(26,378)
Proceeds from sale of mutual fund	50,158	38,465
Investment in bank deposits	(143,280)	(323,189)

## **Standalone Statement of Cash Flows**

for the year ended March 31, 2024

Particulars	<b>March 31, 2024</b> (₹ in Lakhs)	<b>March 31, 2023</b> (₹ in Lakhs)
Proceeds from maturity of bank deposits	216,897	414,243
Interest received	14,472	17,986
Net cash inflow/(outflow) from investing activities (B)	9,532	(17,971)
Cash flows from financing activities		
Proceeds from issue of equity shares	22	12
Principal elements of lease payments	(322)	(272)
Interest paid	(61)	(88)
Net results of ESOP trust operations	12	-
Net cash outflow from financing activities (C)	(349)	(348)
Net increase/(decrease) in cash and cash equivalents (A+B+C)	13,447	(18,814)
Cash and cash equivalents at the beginning of the year	2,943	21,757
Cash and cash equivalents at end of the year	16,390	2,943
Non -Cash financing and investing activity		
- Acquisition of right of use assets	-	-
Reconciliation of cash and cash equivalents as per standalone statement of cash flows		
Cash and cash equivalents as per above comprise of the following		
Balances with banks - in current accounts	74	941
Cash on hand	-	1
Deposits with original maturity of less than 3 months	16,316	2,001
Balances as per standalone statement of cash flows	16,390	2,943
Notes:		
1. The above Standalone Statement of Cash Flows has been p Accounting Standard [Ind AS -7 on "Statement of Cash Flow	_	ethod as set out in the Indian
2. Figures in brackets indicate cash outflows.		
3. The above Standalone Statement of cash flows should be re	ad in conjunction with the ac	companying notes.
This is the Standalone Statement of Cash Flows referred to in	-	

For Walker Chandiok & Co LLP
Chartered Accountants
Firm Registration Number : 001076N/N500013

#### Ankit Mehra Partner Membership No. 507429 Place: Gurugram Date: May 07, 2024

For and on behalf of the Board of Directors Yashish Dahiya Alok Bansal Chairman and Chief Executive Officer DIN: 00706336 DIN: 01653526 Place: Gurugram Date: May 07, 2024

Mandeep Mehta Chief Financial Officer

Place: Gurugram Date: May 07, 2024 Vice Chairman and Whole Time Director Place: Gurugram Date: May 07, 2024

Bhasker Joshi Company Secretary M. No. F8032 Place: Gurugram Date: May 07, 2024

for the year ended March 31, 2024

#### Note 1: General Information

PB Fintech Limited ("the Company" or "PB Fintech") is a Company incorporated on 4th June 2008 under the provisions of the Companies Act, 1956 having its registered office at Plot no.119. Sector 44. Gurugram, Harvana, The Company got listed on Bombay Stock Exchange (BSE) and National Stock Exchange (NSE), in India on November 15, 2021.

The Company was converted from a Private Limited Company to a Public Limited Company, pursuant to a special resolution passed in the extraordinary general meeting of the Shareholders of the Company held on June 19, 2021 and consequently the Name of the Company was changed to PB Fintech Limited with effect from June 30, 2021 pursuant to a fresh certificate of incorporation issued by the Registrar of Companies (ROC).

The Company is an integrated online marketing and consulting Company and is in the business of rendering online marketing and information technology consulting/ support services largely for the financial service industry, including insurance.

#### Note 2: Summary of Material Accounting **Policy** Information

This note provides a list of material accounting policies adopted in the preparation of these standalone financial statements. These policies have been consistently applied to all the years presented, unless otherwise stated:

#### a. Basis of preparation

These standalone financial statements of the Company have been prepared in accordance with Indian Accounting Standards (Ind AS) notified under the Companies (Indian Accounting Standards) Rules, 2015 (as amended from time to time) and presentation requirements of Division II of Schedule III to the Companies Act, 2013, (Ind AS compliant Schedule III). These standalone financial statements are presented in Indian rupees and all values are rounded to the nearest lakh, except when otherwise indicated.

### b. Historical Cost Convention

These standalone financial statements have been prepared on the historical cost basis, except for the following items:

- Certain financial assets and liabilities measured at fair value;
- Defined benefit plans plan assets measured at fair value; and
- Share based payments

#### c. Current and non-current classification

All assets and liabilities have been classified as current or non-current as per Company's operating cycle and other criteria set out in the Schedule III (Division II) to the Companies Act, 2013 as amended from time to time. The Company has ascertained its operating cycle as 12 months for the purpose of current or noncurrent classification of assets and liabilities.

d. Amendment in Accounting standards adopted by the company

The Ministry of Corporate Affairs has vide notification dated March 31, 2023 notified Companies (Indian Accounting Standards) Amendment Rules, 2023 (the 'Rules') which amends certain accounting standards, and are effective April 01, 2023. For the year ended March 31, 2024 MCA has not notified any new standards or amendments to the existing applicable to the Company.

Ind AS 1 - Presentation of Financial Statements - This amendment requires the entities to disclose their material accounting policies rather than their significant accounting policies. The effective date for adoption of this amendment is annual periods beginning on or after April 1, 2023. The amendment did not have any material impact on the financial statements of the company.

Ind AS 8 - Accounting Policies, Changes in Accounting Estimates and Errors - This amendment has introduced a definition of 'accounting estimates' and included amendments to Ind AS 8 to help entities distinguish changes in accounting policies from changes in accounting estimates. The effective date for adoption of this amendment is annual periods beginning on or after April 1, 2023. The amendment did not have any material impact on the financial statements of the company.

Ind AS 12 - Income Taxes - This amendment has narrowed the scope of the initial recognition exemption so that it does not apply to transactions that give rise to equal and offsetting temporary differences. The effective date for adoption of this amendment is annual periods beginning on or after April 1, 2023. The amendment did not have any material impact on the financial statements of the company.

#### e. Property, plant and equipment

All items of property, plant and equipment are carried at cost less accumulated depreciation / amortization and impairment losses, if any. Historical cost includes expenditure that is directly attributable to the acquisition of the items.

Subsequent costs are included in the asset's carrying amount or recognised as a separate asset, as appropriate, only when it is probable that future economic benefits associated with the item will flow to the Company and the cost of the item can be measured reliably. The carrying amount of any component accounted for as a separate asset is derecognised when replaced. All other repairs and maintenance are

## Notes forming part of the Standalone Financial Statements

for the year ended March 31, 2024

charged to profit or loss during the reporting period in which they are incurred.

Advances paid towards the acquisition of property, plant and equipment outstanding at each balance sheet date is classified as capital advances under the non-current assets.

#### Transition to Ind AS

On transition to Ind AS, the Company has elected to continue with the carrying value of all of its property, plant and equipment recognised as at April 1, 2016 measured as per the previous GAAP and use that carrying value as the deemed cost of the property, plant and equipment.

#### Depreciation methods, estimated useful lives and residual value

Depreciation is recognised so as to write off the cost of assets less their residual values over the useful lives, using the straight line method. The useful lives have been determined based on technical evaluation perfomed by the management which in some cases are different as compared to those specified by Schedule II to the Companies Act. 2013. in order to reflect the actual usage of the assets.

The residual value of the assets are assessed to be nil. The assets' residual values and useful lives are reviewed, and adjusted if appropriate, at the end of each reporting period.

An asset's carrying amount is written down immediately to its recoverable amount if the asset's carrying amount is greater than its estimated recoverable amount.

Gains and losses on disposals are determined by comparing proceeds with carrying amount. These are included in the statement of profit or loss.

The useful lives of assets have been considered as follows:

Description	Useful life
Computers	3 years
Furniture & Fixtures*	7 years
Office Equipment*	3 years
Lease hold	Period of Lease or 3 years
Improvements	whichever is earlier

\* For these class of assets, based on internal assessment, the management believes that the useful lives as given above best represents the period over which the management expects to use these assets. Hence, useful lives of these assets are different from the useful lives as prescribed under Part C of Schedule II of the Companies Act, 2013.

#### f. Intangible assets

Intangible assets are stated at acquisition cost, net of accumulated amortization and accumulated impairment losses, if any. Intangible assets are

amortized on a straight line basis over their estimated useful lives. The amortization period and the amortization method are reviewed at least at each financial year end. If the expected useful life of the asset is significantly different from previous estimates, the amortization period is changed accordingly. Gains or losses arising from the retirement or disposal of an intangible asset are determined as the difference between the net disposal proceeds and the carrying amount of the asset and recognised as income or expense in the Statement of Profit and Loss.

The Company has software licenses under intangible assets which are amortized over a period of 3 years.

#### Transition to Ind AS

On transition to Ind AS, the Company has elected to continue with the carrying value of all of intangible assets recognised as at April 1, 2016 measured as per the previous GAAP and use that carrying value as the deemed cost of intangible assets.

#### g. Impairment of non-financial assets

For all non-financial assets, the Company assesses whether there are indicators of impairment. If such an indicator exists, the recoverable amount of the asset is estimated in order to determine the extent of the impairment loss, if any. Where the asset does not generate cash flows that are independent from other assets, the Company estimates the recoverable amount of the cash-generating unit (CGU) to which the asset belongs

The recoverable amount for an asset or CGU is the higher of its value in use and fair value less costs of disposal. If the recoverable amount of an asset or CGU is estimated to be less than its carrying amount, the asset or CGU is considered impaired and the carrying amount of the asset or CGU is reduced to its recoverable amount. An impairment loss is recognised immediately in the statement of profit and loss.

In assessing value in use, the estimated future cash flows of the asset or CGU are discounted to their present value using a pre-tax discount rate that reflects current market assessments of the time value of money and the risks specific to the asset. In determining fair value less costs of disposal, recent market transactions are taken into account.

If no such transactions can be identified, an appropriate valuation model is used. These calculations are corroborated by valuation multiples, quoted share prices for publicly traded companies or other available fair value indicators.

The Company bases its impairment calculation on detailed budgets and forecast calculations. These budgets and forecast calculations generally cover a period of five years. For longer periods, a long-term growth rate is calculated and applied to project future

for the year ended March 31, 2024

cash flows after the fifth year. To estimate cash flow projections beyond periods covered by the most recent budgets/forecasts, the Company extrapolates cash flow projections in the budget using a steady or declining growth rate for subsequent years, unless an increasing rate can be justified. In any case, this growth rate does not exceed the long-term average growth rate for the products, industries, or country or countries in which the entity operates, or for the market in which the asset is used.

An assessment is made at each reporting date to determine whether there is an indication that previously recognised impairment losses no longer exist or have decreased. If such indication exists, the Company estimates the asset's or CGU's recoverable amount. A previously recognised impairment loss is reversed only if there has been a change in the assumptions used to determine the asset's or CGU's recoverable amount since the last impairment loss was recognised. The reversal is limited so that the carrying amount of the asset does not exceed its recoverable amount, nor exceed the carrying amount that would have been determined, net of depreciation, had no impairment loss been recognised for the asset in prior years. Such reversal is recognised in the statement of profit or loss.

#### h. Revenue recognition

Revenue is measured based on the consideration specified in a contract with a customer. The Company recognises revenue as follows:

#### Sale of services

The Company earns revenue from services as described below:

- 1) Online marketing and consulting services includes advertisement banners on its website and bulk emailer services
- 2) IT support services includes services related to IT application and solutions

Revenue from above services (other than IT support services) is recognized at a point in time when the related services are rendered as per the terms of the agreement with customer. Revenue from IT Support Services is recognised over time. Revenue is disclosed net of the Goods and Service tax charged on such services. In terms of the contract, excess of revenue over the billed at the year-end is carried in the balance sheet as unbilled trade receivables as the amount is recoverable from the customer without any future performance obligation. Cash received before the services are delivered is recognised as a contract liability, if any.

Revenue from above services is recognized in the accounting period in which the services are rendered. When there is uncertainty as to measurement or ultimate collectability, revenue recognition is postponed until such uncertainty is resolved.

No significant element of financing is deemed present as the services are rendered with a credit term of 30-45 days, which is consistent with market practice.

#### Intellectual Property Rights (IPR) Fees

Income from IPR fees is recognised on an accrual basis in accordance with the substance of the relevant agreements. Refer Note 28.

Trade Receivables

Trade receivables are amounts due from customers for services performed in the ordinary course of business. Trade receivables are recognised initially at the amount of consideration that is unconditional. The Company holds the trade receivables with the objective of collecting the contractual cash flows and therefore measures them subsequently at amortised cost, less loss allowance.

- Foreign currency transactions
- Functional and presentation currency

Items included in the standalone financial statements of the Company are measured using the currency of the primary economic environment in which the Company operates ('the functional currency') i.e. Indian rupee (INR), which is PB Fintech Limited's functional and presentation currency.

#### Transactions and balances

Initial recognition: On initial recognition, all foreign currency transactions are recorded by applying to the foreign currency amount the spot exchange rate between the functional currency and the foreign currency at the date of the transactions.

Subsequent recognition: As at the reporting date, foreign currency monetary items are translated using the closing rate and non-monetary items that are measured in terms of historical cost in a foreign currency are translated using the exchange rate at the date of the transaction.

Exchange gains and losses arising on the settlement of monetary items or on translating monetary items at rates different from those at which they were translated on initial recognition during the year or in previous financial statements are recognised in profit or loss in the year in which they arise.

k. Employee benefits

Employee benefits include Provident Fund, Employee State Insurance scheme, Gratuity, Compensated absences and Share based payments.

- i) Defined contribution plans
  - The Company's contributions to Provident Fund and Employee State Insurance scheme are considered as contribution to defined contribution

## Notes forming part of the Standalone Financial Statements

for the year ended March 31, 2024

plan and charged as an expense based on the amount of contributions required to be made as and when services are rendered by the employees.

#### ii) Defined benefit plans

For defined benefit plans in the form of gratuity, the cost of providing benefits is determined using the Projected Unit Credit method, with actuarial valuations being carried out at each balance sheet date. Re-measurement, comprising actuarial gains and losses, the effect of the changes to the asset ceiling and the return on plan asset, is reflected immediately in the balance sheet with a charge or credit recognized in other comprehensive income in the period in which they occur. Remeasurement recognized in other comprehensive income is reflected immediately in retained earnings and is not reclassified to profit or loss. Past service cost is recognized in profit and loss in the period of a plan amendment. Net interest is calculated by applying the discount rate at the beginning of the period to the net defined liability or asset.

#### iii) Short-term obligations

The undiscounted amount of short-term employee benefits expected to be paid in exchange for the services rendered by employees are recognised during the year when the employees render the services

These benefits include performance incentive and compensated absences which are expected to occur within twelve months after the end of the period in which the employee renders the related service.

The cost of short-term compensated absences is accounted as under:

- 1 in case of accumulated compensated absences, when employees render the services that increase their entitlement of future compensated absences;
- 2 in case of non-accumulating compensated absences, when the absences occur.

### iv) Other long-term employee benefit obligations

The liabilities for compensated absences are not expected to be settled wholly within 12 months after the end of the period in which the employees render the related service. They are therefore measured as the present value of expected future payments to be made in respect of services provided by employees up to the end of the l. Treasury shares (Shares held by the ESOP Trust) reporting period using the projected unit credit method. The benefits are discounted using the market yields at the end of the reporting period that have terms approximating to the terms of the

related obligation. Remeasurements as a result of experience adjustments and changes in actuarial assumptions are recognised in profit or loss.

The obligations in relation to compensated absences are presented as current liabilities in the balance sheet as the Company does not have an unconditional right to defer settlement for at least 12 months after the reporting period, regardless of when the actual settlement is expected to occur.

#### v) Share-based payments

The Company operates a number of equity settled, employee share based compensation plans, under which the Company receives services from employees as consideration for equity shares of the Company. The Company has granted stock options to its employees and employees of its subsidiaries.

The fair value of the employees services received in exchange for the grant of the options is determined by reference to the fair value of the options as at the Grant Date and is recognised as an 'employee benefit expense' with a corresponding increase in other equity. The total expense is recognised over the vesting period which is the period over which the applicable vesting condition is to be satisfied. The total amount to be expensed is determined by reference to the fair value of the options granted:

- 1. including any market performance conditions (e.g., the entity's share price)
- 2. excluding the impact of any service and nonmarket performance vesting conditions, and
- 3. including the impact of any non-vesting conditions

At the end of each period, the entity revises its estimates of the number of options that are expected to vest based on the non-market vesting and service conditions. It recognises the impact of the revision to original estimates, if any, in profit or loss, with a corresponding adjustment to other eauity.

The expense relating to options granted to the employees of subsidiaries is not cross charged to the subsidiaries. Therefore, the fair value of the employees' services received by these subsidiaries (determined by reference to the fair value of the options as at the Grant Date) is recognised as an 'investment in subsidiaries' with a corresponding increase in other equity.

The Company has created an Etechaces Employee Stock Option Plan Trust (ESOP Trust) for providing share-based payment to its employees under Employee Stock Option Plan 2014 ("ESOP- 2014") and

for the year ended March 31, 2024

Employee Stock Option Plan 2020 ("ESOP - 2020"). The Company uses Trust as a vehicle for transferring shares to employees under the employee remuneration schemes. The Company allots shares to ESOP Trust. The Company in its standalone financial statements treats ESOP trust as its extension and shares held by ESOP Trust are treated as treasury shares. Share options exercised during the reporting year are settled with treasury shares.

### m. Leases

#### Company as a lessee:

Leases are recognised as a right-of-use asset and a corresponding liability at the date at which the leased asset is available for use by the Company. Contracts n. Earnings per share (EPS) may contain both lease and non-lease components.

#### Lease liabilities:

Assets and liabilities arising from a lease are initially measured on a present value basis. Lease liabilities include the net present value of the future lease payments.

The lease payments include fixed payments (including in substance fixed payments) less any lease incentives receivable, variable lease payments that depend on an index or a rate and amounts expected to be paid under residual value guarantees. The lease payments also include the exercise price of a purchase option reasonably certain to be exercised by the Company and payments of penalties for terminating the lease, if the lease term reflects the Company exercising the option to terminate. Variable lease payments that do not depend on an index or a rate are recognised as expenses in the period in which the event or condition that triggers the payment occurs. Lease payments to be made under reasonably certain extension options are also included in the measurement of the liability.

The lease payments are discounted using the lessee's incremental borrowing rate. Lease payments are allocated between principal and finance cost.

The finance cost is charged to profit or loss over the lease period so as to produce a constant periodic rate of interest on the remaining balance of the liability for each period.

#### **Right-of-use assets**:

Right-of-use assets are measured at cost comprising the amount of the initial measurement of lease liability and lease payments made before the commencement date.

Right-of-use assets are depreciated over the lease term on a straight-line basis. Right-of-use assets are measured at cost, less any accumulated depreciation and impairment losses, and adjusted for any remeasurement of lease liabilities. The cost of rightof-use assets includes the amount of lease liabilities

recognised, and lease payments made at or before the commencement date less any lease incentives received.

Right-of-use assets are depreciated over the asset's lease term on a straight-line basis.

#### Short term leases and leases of low value assets:

Payments associated with short-term leases of equipment and all leases of low-value assets are recognised on a straight-line basis as an expense in profit or loss. Short-term leases are leases with a lease term of 12 months or less. Low-value assets comprise small items of office equipment including IT equipment.

Basic earnings per share are computed by dividing the profit after tax by the weighted average number of equity shares outstanding during the year excluding treasury shares. Diluted earnings per share is computed by dividing the profit after tax as adjusted for dividend, interest and other charges to expense or income relating to the dilutive potential equity shares, by the weighted average number of equity shares considered for deriving basic earnings per share and the weighted average number of equity shares which could have been issued on the conversion of all dilutive potential equity shares, except where results are antidilutive

#### o. Cash and cash equivalents

For the purpose of presentation in the statement of cash flows, cash and cash equivalents includes cash on hand, other short term, highly liquid investments with original maturities of three months or less that are readily convertible to known amounts of cash and which are subject to an insignificant risk of change in value

#### p. Trade Payables

These amounts represent liabilities for goods and services provided to the Company prior to the end of the financial year which are unpaid. The amounts are unsecured and are usually paid within 30 days of recognition. Trade and other payables are presented as current liabilities unless payment is not due within 12 months after the reporting period. They are recognised initially at their fair value and subsequently measured at amortised cost using the effective interest method.

#### g. Income Taxes

The income tax expense or credit for the period is the tax payable on the current period's taxable income based on the applicable income tax rate adjusted by changes in deferred tax assets and liabilities attributable to temporary differences and to unused tax losses.

The current income tax charge is calculated on the basis of the tax laws enacted or substantively enacted

## Notes forming part of the Standalone Financial Statements

for the year ended March 31, 2024

at the end of the reporting period. Management periodically evaluates positions taken in tax returns with respect to situations in which applicable tax regulation is subject to interpretation. It establishes provisions where appropriate on the basis of amounts expected to be paid to the tax authorities.

Deferred income tax is recognised on temporary differences arising between the tax bases of assets and liabilities and their carrying amounts in the financial statements. Deferred tax liabilities are generally recognised for all taxable temporary differences. Deferred tax assets are generally recognised for all deductible temporary differences and unused tax losses to the extent that is probable that tax profits will be available against which those deductible temporary differences can be utilized.

Deferred income tax is determined using tax rates (and laws) that have been enacted or substantially enacted by the end of the reporting period and are expected to apply when the related deferred income tax asset is realised or the deferred income tax liability is settled.

Deferred tax assets and liabilities are offset when there is a legally enforceable right to offset current tax assets and liabilities and when the deferred tax balances relate to the same taxation authority. Current tax assets and tax liabilities are offset where the entity has a legally enforceable right to offset and intends either to settle on a net basis, or to realise the asset and settle the liability simultaneously.

Current and deferred tax is recognised in profit or loss, except to the extent that it relates to items recognised in other comprehensive income or directly in equity. In this case, the tax is also recognised in other comprehensive income or directly in equity, respectively.

#### r. Provisions and contingencies

A provision is recognized when the Company has a present legal or constructive obligation as a result of past event and it is probable that an outflow of resources will be required to settle the obligation, in respect of which a reliable estimate can be made. Provisions are measured at the present value of management's best estimate of the expenditure required to settle the present obligation at the end of the reporting period. The discount rate used to determine the present value is a pre-tax rate that reflects current market assessments of the time value of money and the risks specific to the liability. The increase in the provision due to the passage of time is recognised as interest expense. These are reviewed at each balance sheet date and adjusted to reflect the current best estimates.

#### **Contingent liabilities and contingent assets**

Contingent liabilities are disclosed when there is a possible obligation arising from past events, the existence of which will be confirmed only by the occurrence or non-occurrence of one or more uncertain future events not wholly within the control of the Company or a present obligation that arises from past events where it is either not probable that an outflow of resources will be required to settle or a reliable estimate of the amount cannot be made. Contingent assets are not recognised in financial statements since this may result in the recognition of income that may never be realised. However, when the realisation of income is virtually certain, then the related asset is not a contingent asset and its recognition is appropriate. A contingent asset is disclosed, where an inflow of economic benefits is probable. However, contingent assets are assessed continually and if it is virtually certain that an inflow of economic benefits will arise, the asset and related income are recognised in the period in which the change occurs.

### s. Financial Instruments

A financial instrument is any contract that gives rise to a financial asset of one entity and a financial liability or equity instrument of another entity.

### **Financial Assets**

#### Classification:

The Company classifies its financial assets in the following measurement categories

- those to be measured subsequently at fair value (either through other comprehensive income or through profit and loss), and
- those measured at amortized cost.

The classification depends on the Company's business model for managing the financial assets and the contractual terms of the cash flows.

#### Initial Recognition:

At initial recognition, the Company measures a financial asset at its fair value plus, in the case of a financial asset not at fair value through profit or loss, transaction costs that are directly attributable to the acquisition of the financial asset. Transaction costs of financial assets carried at fair value through profit or loss are expensed in profit or loss.

#### Subsequent measurement:

After initial measurement, financial assets classified at amortised cost are subsequently measured at amortised cost using the effective interest rate (EIR) method. Amortised cost is calculated by taking into account any discount or premium on acquisition and fees or costs that are an integral part of the EIR. The EIR amortisation is included in finance income in the profit or loss.

Financial assets at fair value through other comprehensive income are carried at fair value at each reporting date. Fair value changes are recognized

for the year ended March 31, 2024

in the other comprehensive income (OCI). However, the company recognizes interest income, impairment losses and reversals and foreign exchange gain or loss in the statement of profit and loss. On derecognition of the financial asset other than equity instruments, cumulative gain or loss previously recognised in OCI is reclassified to statement of profit and loss.

Any financial asset that does not meet the criteria for classification as at amortized cost or as financial assets at fair value through other comprehensive income, is classified as financial assets at fair value through profit or loss. Financial assets at fair value through profit or loss are fair valued at each reporting date with all the changes recognized in the statement of profit and loss.

#### Equity investments

All equity investments in scope of Ind AS 109 are measured at fair value. The Company may make an irrevocable election to present in other comprehensive income subsequent changes in the fair value. The Company makes such election on an instrument-by instrument basis. The classification is made on initial recognition and is irrevocable.

If the Company decides to classify an equity instrument as at FVTOCI, then all fair value changes on the instrument, excluding dividends, are recognized in the OCI. There is no recycling of the amounts from OCI to statement of profit or loss, even on sale of investment. However, the Company may transfer the cumulative gain or loss within equity.

Equity instruments included within the FVTPL category are measured at fair value with all changes recognized in the statement of profit and loss.

Equity investments in subsidiaries and associates are measured at cost. The investments are reviewed at each reporting date to determine whether there is any indication of impairment considering the provisions of Ind AS 36 'Impairment of Assets'. If any such indication exists, policy for impairment of non-financial assets is followed.

#### Impairment of financial assets

The Company assesses on a forward looking basis the expected credit losses associated with its assets carried at amortised cost and FVOCI debt instruments. The impairment methodology applied depends on whether there has been a significant increase in credit risk. Note 31 details how the Company determines whether there has been a significant increase in credit risk.

For trade receivables only, the Company applies the simplified approach permitted by Ind AS 109 Financial Instruments, which requires expected lifetime losses to be recognised from initial recognition of the receivables.

#### **De-recognition of financial assets**

A financial asset is derecognized only when

- The Company has transferred the rights to receive cash flows from the financial asset or
- · retains the contractual rights to receive the cash flows of the financial asset, but assumes a contractual obligation to pay the cash flows to one or more recipients.

Where the Company has transferred an asset, the Company evaluates whether it has transferred substantially all risks and rewards of ownership of the financial asset. In such cases, the financial asset is derecognised. Where the Company has not transferred substantially all risks and rewards of ownership of the financial asset, the financial asset is not derecognised.

Where the Company has neither transferred a financial asset nor retains substantially all risks and rewards of ownership of the financial asset, the financial asset is derecognised if the Company has not retained control of the financial asset. Where the Company retains control of the financial asset, the asset is continued to be recognised to the extent of continuing involvement in the financial asset.

### Income recognition

#### Interest income

Interest income from financial assets at fair value through profit or loss is disclosed as interest income within other income. Interest income on financial assets at amortised cost and financial assets at FVOCI is calculated using the effective interest method is recognised in the statement of profit and loss as part of other income.

Interest income is calculated by applying the effective interest rate to the gross carrying amount of a financial asset except for financial assets that subsequently become credit-impaired. For credit-impaired financial assets the effective interest rate is applied to the net carrying amount of the financial asset (after deduction of the loss allowance).

#### t. Financial liabilities and equity instruments

#### Initial recognition and measurement

Financial liabilities are recognised initially at fair value minus transaction costs that are directly attributable to the issue of financial liabilities. Financial liabilities are classified as subsequently measured at amortized cost. Any difference between the proceeds (net of transaction costs) and the redemption amount is recognised in the Statement of Profit and Loss over the period of the borrowings using the effective rate of interest

## Notes forming part of the Standalone Financial Statements

for the year ended March 31, 2024

#### Subsequent measurement

After initial recognition, financial liabilities are subsequently measured at amortised cost using the EIR method. Gains and losses are recognised in Statement of Profit or Loss when the liabilities are derecognised as well as through the EIR amortisation process.

Amortised cost is calculated by taking into account any discount or premium on acquisition and fees or costs that are an integral part of the EIR. The EIR amortisation is included as finance costs in the statement of profit and loss.

#### **De-recognition of financial liabilities**

A financial liability is derecognised when the obligation under the liability is discharged or cancelled or expires. When an existing financial liability is replaced by another from the same lender on substantially different terms, or the terms of an existing liability are substantially modified, such an exchange or modification is treated as the derecognition of the original liability and the recognition of a new liability. The difference in the respective carrying amounts is recognised in the statement of profit and loss.

#### Equity instruments

An equity instrument is any contract that evidences a residual interest in the assets of any entity after deducting all of its liabilities. Equity instruments issued by the Company are recognised at the proceeds received, net of direct issue costs.

#### u. Offsetting Financial Instruments

Financial assets and financial liabilities are offset and the net amount is reported in the balance sheet where there is a legally enforceable right to offset the recognised amounts and there is an intention to settle on a net basis or realize the asset and settle the liability simultaneously. The legally enforceable right must not be contingent on future events and must be enforceable in the normal course of business and in the event of default, insolvency.

v. Segment Information

Operating segments are reported in a manner consistent with the internal reporting provided to the chief operating decision maker. Refer Note 37

w. Exceptional items

Exceptional items include income or expense that are considered to be part of ordinary activities, however are of such significance and nature that separate disclosure enables the user of the financial statements to understand the impact in a more meaningful manner.

x. Contributed equity

The transaction costs of an equity transaction are accounted for as a deduction from equity (net of any

related income tax benefit) to the extent they are incremental costs directly attributable to the equity transaction that otherwise would have been avoided.

The transaction costs incurred with respect to the Initial Public Offer (IPO) of the Company as reduced by the amount recovered from the selling shareholders are allocated between issue of new equity shares and listing of existing equity shares. The costs attributable to issuance of new equity shares is recognised in equity. The remaining costs attributable to listing of existing equity shares is recognised in profit or loss.

#### y. Rounding of amounts

All amounts disclosed in the financial statements and notes have been rounded off to the nearest lakhs as per the requirement of Schedule III (Division II), unless otherwise stated. An amount of (0) represents amount less than ₹ 50.000 and 0 represents amount more than ₹ 50.000.

### Note 3: Critical estimates and Judgements

The preparation of financial statements requires the use of accounting estimates which, by definition, will seldom equal the actual results. Management also needs to exercise judgement in applying the Company's accounting policies.

This note provides an overview of the areas that involved a higher degree of judgement or complexity, and of items which are more likely to be materially adjusted due to estimates and assumptions turning out to be different than those originally assessed. Detailed information about each of these estimates and judgements is included in relevant notes together with information about the basis of calculation for each affected line item in the financial statements.

#### Critical estimates and judgements:

- The areas involving critical estimates or judgements are:
- Estimation of defined benefit obligation Refer Note 11
- Recognition of deferred tax assets Refer Note 23(b)
- Leases Refer Note 4(b)
- Contingent liabilities Refer Note 25(i)
- Share based payments Refer Note 26
- Impairment on Non-Current Investments Refer Note 2(s)

Estimates and judgements are continually evaluated. They are based on historical experience and other factors, including expectations of future events that may have a financial impact on the Company and that are believed to be reasonable under the circumstances.

for the year ended March 31, 2024

### Note 4(a) : Property, plant and equipment

					(₹ in Lakhs
Particulars	Computers	Office Equipments	Furniture & Fixtures	Leasehold Improvements	Total
Year ended March 31, 2023					
Gross carrying amount					
Opening gross carrying amount	11	6	8	22	47
Additions	-	1	-	-	1
Disposals	(5)	(6)	(7)	(22)	(40)
Closing gross carrying amount	6	1	1	-	8
Accumulated Depreciation					
Opening accumulated depreciation	1	6	6	22	35
Depreciation charge for the year	5	0	1	-	6
Disposals	(1)	(6)	(6)	(22)	(35)
Closing accumulated depreciation	5	0	1	-	6
Net carrying amount as at March 31, 2023	1	1	0	-	2
Year ended March 31, 2024					
Gross carrying amount					
Opening gross carrying amount	6	1	1	-	8
Additions	72	0	-	-	72
Disposals	-	-	-	-	-
Closing gross carrying amount	78	1	1	-	80
Accumulated Depreciation					
Opening accumulated depreciation	5	0	1	-	6
Depreciation charge for the year	1	0	0	-	1
Disposals	-	-	-	-	-
Closing accumulated depreciation	6	0	1	-	7
Net carrying amount as at March 31, 2024	72	1	0	-	73

There are no capital commitments on the company as at March 31, 2024 and March 31, 2023.

## Notes forming part of the Standalone Financial Statements

for the year ended March 31, 2024

#### Note 4(b) : Leases

This note provides information for the leases where the Company is a lessee. The Company has taken various office premises on leases. Rental contracts are typically made for fixed periods of 1 year to 5 years, but may have extension options as described in (iv) below.

(i) Amounts recognised in standalone balance sheet

The standalone balance sheet shows the following amount relating to leases:

(a) Right of use assets

ear ended March 31, 2023
ross carrying amount
pening gross carrying amount
dditions
isposals
losing gross carrying amount
ccumulated depreciation
pening accumulated depreciation
epreciation charge for the year
isposals
losing accumulated depreciation
et carrying amount as at March 31, 2023
ear ended March 31, 2024
ross carrying amount
pening gross carrying amount
dditions
isposals
losing gross carrying amount
ccumulated depreciation
pening accumulated depreciation
epreciation charge for the year
isposals
losing accumulated depreciation
et carrying amount as at March 31, 2024

	(₹ in Lakhs)
Right-of-use assets - Office premises	Total
2,105	2,105
-	-
-	-
2,105	2,105
1,025	1,025
306	306
- 1,331	1,331
774	774
113	113
2,105	2,105
-	-
-	-
2,105	2,105
1,331	1,331
291	291
-	-
1,622	1,622
483	483

for the year ended March 31, 2024

#### (b) Lease liabilities

Movement in lease liabilities during the year

		(₹ in Lakhs)
Particulars	As at March 31, 2024	As at March 31, 2023
Opening Balance	803	1,075
Addition	-	-
Termination	-	-
Interest expenses - lease liabilities	61	88
Payment of lease liabilities	(383)	(360)
Closing Balance	481	803
Break up of current and non-current lease liabilities:		
Current	378	319
Non current	103	484
Total	481	803

#### (ii) Amounts recognised in standalone statement of profit and loss

The standalone statement of profit or loss shows the following amount relating to leases:

		(₹ in Lakhs)
Particulars	As at	As at
	March 31, 2024	March 31, 2023
(a) Depreciation charge on right of use assets [refer note 18]	291	306
(b) Interest expenses - lease liabilities (included in finance cost) [refer note 17]	61	88
Total (a+b)	352	394

(iii) The total cash outflow for leases for the year ended March 31, 2024 was `383 Lakhs (March 31, 2023 - `360 Lakhs)

#### (iv) Extension and termination options:-

Extension and termination options are included in a number of leases. These are used to maximize operational flexibility in terms of managing the assets used in the Company's operations. The extension and termination options held are exercisable by both the Company and the respective lessor.

#### Critical judgments in determining the lease term:-(v)

In determining the lease term, management considers all facts and circumstances that create an economic incentive to exercise an extension option, or not exercise a termination option. Extension options (or periods after termination options) are only included in the lease term if the lease is reasonably certain to be extended (or not terminated).

For leases of office premises, the following factors are normally the most relevant:

- 1. If there are significant penalties to terminate (or not extend), the Company is typically reasonably certain to extend (or not terminate).
- 2. If any leasehold improvements are expected to have a significant remaining value, the Company is typically reasonably certain to extend (or not terminate).
- 3. Otherwise, the Company considers other factors including historical lease durations and the costs and business disruption required to replace the leased asset.

Most extension options in office leases have been included in the lease liability, because the Company could not replace the assets without significant cost or business disruption.

The lease term is reassessed if an option is actually exercised (or not exercised) or the Company becomes obliged to exercise (or not exercise) it. The assessment of reasonable certainty is only revised if a significant event or a significant change in circumstances occurs, which affects this assessment, and that is within the control of the lessee.

## Notes forming part of the Standalone Financial Statements

for the year ended March 31, 2024

#### Note 5 : Intangible assets

Year ended March 31, 2023	
Gross carrying amount	
Opening gross carrying amount	
Additions	
Disposals	
Closing gross carrying amount	
Accumulated amortisation	
Opening accumulated amortisation	ı
Amortisation charge for the year	
Disposals	
Closing accumulated amortisation	
Net carrying amount as at March 3	31, 2023
Year ended March 31, 2024	
Gross carrying amount	
Opening gross carrying amount	
Additions	
Disposals	
Closing gross carrying amount	
Accumulated amortisation	
Opening accumulated amortisation	ı
Amortisation charge for the year	
Disposals	
Closing accumulated amortisation	
Not commine a survey of a st Moush (	1 0004

Net carrying amount as at March 31, 2024

	(₹ in Lakhs)
Computer Software	Total
126	126
30	30
(3)	(3)
153	153
68	68
62	62
(1)	(1)
129	129
24	24
153	153
5	5
-	-
158	158
129	129
13	13
-	-
142	142
 16	16

Non-current Investments						
	As	As at March 31, 2024	24	As	As at March 31, 2023	3
Particulars	No. of Shares/Units	Face value per share (₹)	(₹ in Lakhs)	No. of Shares	Face value per share (₹)	(₹ in Lakhs)
A. Investments in equity instruments (fully paid up)						
Unquoted						
(i) Subsidiary Companies (at cost)						
a) Policybazaar Insurance Brokers Private Limited [refer note (i) and (ii) below]	99,614,508	10	304,146	93,812,506	10	259,059
Sub-total			304,146			259,059
b) Paisabazaar Marketing and Consulting Private Limited [refer note (i) and (ii) below]	44,824,179	10	97,926	44,824,179	10	95,164
Sub-total			97,926			95,164
c) Docprime Technologies Private Limited [refer note (i) and (ii) below]	8,976,969	10	9,328	8,976,969	10	9,328
Less: Impairment in value of investment			(2,989)			(2,989)
Sub-total			6,339			6,339
d) Icall Support Services Private Limited [refer note (i) and (ii) below]	182,365	100	2,963	182,365	100	2,981
Less: Impairment in value of investment			(2,069)			(2,069)
Sub-total			894			912
e) PB Marketing and Consulting Private Limited [refer note (i) below]	5,740,000	10	574	5,740,000	10	574
Less: Impairment in value of investment			(72)			(72)
Sub-total			502			502
f) Accurex Marketing and Consulting Private Limited [refer note (i) below]	2,451,000	10	245	2,451,000	10	245
Less: Impairment in value of investment			(235)			(208)
Sub-total			10			37
g) PB Financial Account Aggregators Private Limited [refer note (i) below]	5,000,000	10	500	5,000,000	10	500
Sub-total			500			500
h) PB Fintech FZ-LLC [refer note (ii) below]	64,300	AED 1,000	17,355	48,963	AED 1,000	12,689
Sub-total			17,355			12,689
i) Myloancare Ventures Private Limited (Associate till June 7, 2022)	5,633	10	127	5,633	10	127
Sub-total			127			127
			427,799			375,329
(ii) Others (at fair value through profit or loss)						
Swasth Digital Health Foundation	5,000	100	Ω	5,000	100	Q
Sub-total			S			Q
Total (A)			427,804			375,334

for the year ended March 31, 2024

Particulars         No. of Intervention         The or share (i) Intervention         Control         Control         Control           Deficiencience         Intervention         Intervention         Intervention         Intervention         Intervention           Deficiencienciencienciencienciencienciencie		(₹ in Lakhs)
amens in preference shares (fully paid up) an one	Face value () per share (₹)	
and and intry Company (at cost)intintintiinty Company (at cost)iinty Company (at cost) $173,783$ 10 $4.335$ iinty Company (at cost) $173,783$ $10.7$ $4.335$ intro compulsorily convertible preference shares in Myloancare Ventures Private $173,783$ $10.7$ $4.335$ ments in Bonds (measured at amortised cost) $11200$ $11200$ $12300$ $1366$ adand strice Limited 16/01/2026 INE3/06/00/70 $11300$ $11300$ $100000$ $1566$ at capital Limited 03/12/2026 INE3/06/00/70 $11500$ $100000$ $1560$ $1560$ at capital Limited 03/12/2026 INE3/06/00/70 $11500$ $100000$ $2524$ at capital Limited 03/12/2026 INE3/06/00/70 $1000000$ $2560$ $2560$ at capital Limited 03/12/2026 INE3/06/00/705 $1000000$ $2560$ $2560$ at capital Investments Limited 19/05/2026 INE3/07/97 $2500$ $1000000$ $2561$ at the funct Limited 06/03/2028 INE3/07/97 $2500$ $1000000$ $2561$ at the funct Limited 06/03/2028 INE3/07/97 $2500$ $1000000$ $2561$ at the funct Limited 06/03/2028 INE3/07/97 $2500$ $10000000$ $2561$ at the funct Limited 06/03/2028 INE3/07/97 $2500$ $10000000$ $2561$ at the funct Limited 06/03/2028 INE3/07/97 $2500$ $10000000$ $2564$ at the funct Limited 06/03/2028 INE3/07/97 $2500$ $100000000$ $2564$ at the funct Limited 06/03/2028 INE3/04/97 $2600$ $1000000000$ $2564$ <		
Image: Company (at cost)1735104335m-cumulative compulsority convertible preference shares in Myloancare Ventures Private173733104335ments in Bonds (measured at amortised cost)173713004335ments in Bonds (measured at amortised cost)130013001336e Bonds1,3001,3001,30015,465at capital Limited 03/12/2026 INE7/05/05/01/2026 INE7/05/05/01/2026 INE7/05/05/01/2027 INE774D075/991,5001,560at capital Limited 03/12/2026 INE3/05/07/071,5001,5001,560at capital Limited 03/12/2026 INE3/05/07/071,5001,5002,567Athindra Investments Limited 18/01/2027 INE774D075/99500,0001,0002,554Athindra Investments Limited 18/01/2026 INE3/07/072,5000,000002,554Athindra Investments Limited 16/09/2026 INE3/07/072,5000,000002,554Athindra Investments Limited 16/09/2028 INE3/07/072,5000,000002,554Athindra Investments Limited 16/09/2028 INE3/07/072,5000,000002,554Athindra Investments Limited 16/09/2028 INE3/07/072,5000,000002,554Athindra Investments Limited 16/09/2028 INE3/07/07<		
n-cumulative compulsority convertible preference shares in Myloancare Ventures Privae <b>meats in Bonds (measured at amortised cost)</b> <b>meats in Bonds (measured at amortised cost)</b> <b>at Capital Limited 16/01/2026 INE306N07N07</b> <b>in Brinance Limited 19/01/2021 INE774D07SW9</b> <b>in Pathane Limited 19/01/2025 INE37F07HV2</b> <b>in Pathane Limited 19/01/2026 INE306N07N1</b> <b>in Pathane Limited 19/01/2026 INE306N07N1</b> <b>in Pathane Limited 19/01/2026 INE306N07N1</b> <b>in Pathane Limited 10/01/2026 INE307EV</b> <b>in Pathane Limite</b>		
ments in Bonds (measured at amortised cost)ments in Bonds (measured at amortised cost)e Bondse Bondsddin dustries Limited 16/01/2026 INE7/60E08166nn dustries Limited 16/01/2026 INE7/60E08166nn dustries Limited 13/02/2026 INE3/06/07/NOTata Capital Limited 03/12/2026 INE3/06/07/NOTata Capital Limited 03/12/2026 INE3/06/07/NOTata Capital Limited 13/02/2026 INE3/06/07/NOTata Capital Limited 13/02/2026 INE3/07/NOTata Capital Limited 13/02/2026 INE3/07/NOTin Brinactel Limited 13/02/2026 INE3/07/NOTing Brina Finance Limited 13/05/2026 INE3/07/NOTity B Brina Finance Limited 12/05/2028 INE3/07/NOTity B Brina Finance Limited 06/03/2028 INE3/07/07/NOTity B Brina Finance Limited 06/03/2028 INE3/07/07/NOT	10	4,335
ments in Bonds (measured at amortised cost)         ments in Bonds (measured at amortised cost)         ments in Bonds         ments in Bond		4,335
e Bonds         1300         1300         1300           d         ndustries Limited 16/01/2026 INE760E08166         1,300         1,300         1,00000           ndustries Limited 03/12/2026 INE306N07N07         1,500         1,00000         1,000		
d         industries Limited 16/01/2026 INE760E08166         1,300         1,300         1,300           industries Limited 03/12/2026 INE306N07N07         1,500         1,000         1,		
ndustries Limited 16/01/2026 INE760E08166 1,300 - 1,300 - 1,300 - 1,300 - 1,300 - 1,300 - 1,300 - 1,00		
I         1,500         100,000           ata Capital Limited 03/12/2026 INE306N07N07         1,500         100,000           atindra & Mahindra Financial Services Limited 18/01/2027 INE774D07SW9         500,000         1,000           Ahindra Investments Limited 29/01/2026 INE975F07HV2         550,000         1,000,000           Si Finance Limited 21/02/2029 INE975F07HV2         2,500         100,000           Si Finance Limited 21/02/2029 INE975F07H2         2,500         100,000           Si Finance Limited 16/09/2026 INE960H07L5         2,500         100,000           Si Finance Limited 12/05/2028 INE860H07L5         2,500         100,000           Si Finance Limited 12/05/2028 INE860H07L5         2,500         100,000           Si Finance Limited 06/03/2028 INE860H07L17         2,500         100,000           Si Finance Limited 06/03/2028 INE860H07L17         2,500         100,000           Si Finance Limited 06/03/2028 INE860H07L17         2,500         100,000	•	
ata Capital Limited 03/12/2026 INE306N07N07 ata Capital Limited 03/12/2026 INE306N07N07 hindra & Mahindra Financial Services Limited 18/01/2027 INE774D07SW9 is Finance Limited 29/01/2026 INE97F607HV2 is Finance Limited 21/02/2029 INE89IK07937 is Finance Limited 19/05/2026 INE97F607HS2 itya Birla Finance Limited 16/09/2026 INE960H07LJ5 itya Birla Finance Limited 16/09/2026 INE860H07LJ5 itya Birla Finance Limited 12/05/2028 INE071G07603 Birlancial Services Limited 08/08/2029 INE766107EV7 CI Housing Finance Limited 12/05/2028 INE071G07603 itya Birla Finance Limited 08/08/2028 INE071G07603 Birlancial Services Limited 08/08/2028 INE071G07603 Birlancial Finance Limited 12/05/2028 INE071G07603 itya Birla Finance Limited 12/05/2028 INE071G07603 Birlancial Services Limited 08/08/2028 INE071G07603 Birlancial Finance Limited 12/05/2028 INE071G07603 Itya Birla Finance Limited 12/05/2028 INE071G07603 Birlancial Finance Limited 12/05/2028 INE071G07603 Birlancial Finance Limited 12/05/2028 INE071G07603 Itya Birla Finance Limited 12/05/2028 INE071G07603 Birlancial Finance Limi		
at Capital Limited 03/12/2026 INE306N07N07       1,500       100,000         ahindra & Mahindra Financial Services Limited 18/01/2027 INE774D07SW9       500,000       1,000         ahindra Investments Limited 29/01/2026 INE975F07HV2       550       1,000,000         is Finance Limited 21/02/2029 INE891K07937       2,500       100,000         is Finance Limited 19/05/2026 INE975F07H52       2,500       100,000         is Finance Limited 16/09/2026 INE860H07L55       3,000       100,000         Brinancial Services Limited 08/08/2029 INE7607E07       2,500       100,000         Brinancial Services Limited 06/03/2028 INE7607E07       2,500       100,000         itya Birla Finance Limited 06/03/2028 INE7607E07       2,500       100,000         itya Birla Finance Limited 06/03/2028 INE7607E07       2,500       100,000         itya Birla Finance Limited 06/03/2028 INE860H07II7       2,500       100,000 <td></td> <td></td>		
ahindra Financial Services Limited 18/01/2027 INE774D07SW9       500,000       1,000         c Mahindra Investments Limited 29/01/2026 INE975F07HV2       550       1,000,000         is Finance Limited 21/02/2029 INE891K07937       2,500       100,000         is Finance Limited 21/02/2026 INE975F07HB2       2,500       100,000         c Mahindra Investments Limited 19/05/2026 INE975F07HB2       2,500       100,000         c Mahindra Investments Limited 16/09/2026 INE975F07HB2       2,500       100,000         c Itya Birla Finance Limited 12/05/2028 INE756107EV7       2,500       100,000         D Financial Services Limited 08/08/2029 INE756107EV7       2,500       100,000         c Ithousing Finance Limited 06/03/2028 INE860H07II7       2,500       100,000         h       1       1,00,000       1,00,000	'	
Mahindra Investments Limited 29/01/2026 INE975F07HV2       550       1,000,000         is Finance Limited 21/02/2029 INE891K07937       2,500       100,000         is Adhindra Investments Limited 19/05/2026 INE975F07IB2       3,000       100,000         itya Birla Finance Limited 16/09/2026 INE860H07IJ5       3,000       100,000         B Financial Services Limited 06/09/2026 INE7607EV7       2,500       100,000         CI Housing Finance Limited 06/03/2028 INE7607F07       2,500       100,000         Itya Birla Finance Limited 06/03/2028 INE860H07II7       2,500       100,000         Itya Birla Finance Limited 06/03/2028 INE860H07II7       2,500       100,000         I       10       100,000       100,000		
is Finance Limited 21/02/2029 INE891K07937 2,500 100,000 (Mahindra Investments Limited 19/05/2026 INE975F07IB2 (Mahindra Investments Limited 19/05/2026 INE975F07IB2 (Mahindra Investments Limited 16/09/2026 INE860H07IJ5 2,500 100,000 (Mahindra Investment Limited 08/08/2029 INE760107EV7 2,500 100,000 (Mahindra Investment Limited 06/03/2028 INE860H07IIT 2,500 2,500 100,000 (Mahindra Investment Limited 06/03/2028 INE860H07IIT 2,500 100,000 (Mahindra Investment Limited 06/03/2028 INE860H07IIT 2,500 100,000 (Mahindra Investment Limited 06/03/2028 INE860H07IIT 2,500 100,000 (Mahindra Investment		
Mahindra Investments Limited 19/05/2026 INE975F07IB2       3,000       100,000         itya Birla Finance Limited 16/09/2026 INE860H07IJ5       2,500       100,000         DB Financial Services Limited 08/08/2029 INE766107EV7       2,500       100,000         DI Financial Services Limited 08/08/2029 INE766107EV7       2,500       100,000         DI Finance Limited 06/03/2028 INE860H07II7       2,500       100,000         Itya Birla Finance Limited 06/03/2028 INE860H07II7       2,500       100,000         Itya Birla Finance Limited 06/03/2028 INE860H07II7       2,500       100,000		
itya Birla Finance Limited 16/09/2026 INE860H071J5 2,500 100,000 IS Financial Services Limited 08/08/2029 INE756107EV7 100 1,000,000 2,500 1,000,000 2,500 1,000,000 itya Birla Finance Limited 06/03/2028 INE860H071I7 2,500 100,000 2,500 100,000 IS 9,00 IS 9,000 IS	1	
DB Financial Services Limited 08/08/2029 INE756107EV7       100       1,000,000         CI Housing Finance Limited 12/05/2028 INE8071G07603       2,500       100,000         itya Birla Finance Limited 06/03/2028 INE860H07117       2,500       100,000         I       2,500       100,000         I       1,000,000       1,000,000         I       1,000,000       1,000,000         B       1,000,000       1,000,000		
CI Housing Finance Limited 12/05/2028 INE071G07603 2,500 100,000 trya Birla Finance Limited 06/03/2028 INE860H07II7 2,500 100,000 2,500 100,000 II 2,500 100,000 II 2,500 100,000 II 2,500 II 0,000 II 0,		
itya Birla Finance Limited 06/03/2028 INE860H07II7 2,500 100,000	ı	
	1	
		379,669
Aggregate amount of quoted investments and market value thereof		
Aggregate amount of unquoted investments		379,669
Aggregate amount of impairment in value of investments (5,366)		(2,339)

for the year ended March 31, 2024

PR	FINTECH	LIMITED	Annual	Report	2023-2024
D			Aiiiiuai	Report	2023-2024

### FINANCIAL STATEMENTS

## Notes forming part of the Standalone Financial Statements

for the year ended March 31, 2024

#### Note 6 : Financial assets

Note 6(a) : Investments **Current Investments** 

	As at Mar	ch 31, 2024	As at Mar	ch 31, 2023
Particulars	Number of shares/units	(₹ in Lakhs)	Number of shares/units	(₹ in Lakhs)
A. Investments in equity instruments - Quoted				
(At fair value through profit or loss)				
Star Health and Allied Insurance Company Limited	111,120	604	111,120	576
Total (A)		604		576
B. Investment in mutual funds - Unquoted				
(At fair value through profit or loss)				
ICICI Prudential Nifty PSU Bond Plus SDL Sep 2027 40:60 Index Fund	17,189,312	1,929	17,189,312	1,800
Axis Banking & PSU Debt Fund - Dir - Growth	74,278	1,823	74,278	1,700
Aditya Birla Sun Life Nifty SDL Plus PSU Bond Sep 2026 60:40 Index Fund Direct - Growth	14,301,344	1,609	14,301,344	1,500
UTI Liquid Cash Plan Direct Growth Plan	-	-	27,151	1,002
Bandhan Liquid Fund - Direct - Growth	-	-	36,837	1,001
Kotak Liquid Fund - Direct - Growth	-	-	22,021	1,002
ICICI Prudential Liquid Fund - Direct - Growth	-	-	300,611	1,001
Nippon India Liquid Fund - Direct - Growth	-	-	18,188	1,002
Aditya Birla Sun life Low Duration Fund - Direct - Growth	186,132	1,227	-	-
Axis Ultra Short Fund - Direct - Growth	3,727,731	529	-	-
ICICI Prudential Savings Fund - Direct - Growth	307,230	1,535	-	-
Nippon India Money Market Fund - Direct - Growth	13,456	514	-	-
Nippon India Overnight Fund - Direct - Growth	43,476	56	-	-
UTI Liquid Fund - Direct - Growth	3,214	127	-	-
Total (B)		9,349		10,008
Total current investments (A+B)		9,953		10,584
Aggregate amount of quoted investments and market value there of		604		576
Aggregate amount of unquoted investments		9,349		10,008
Aggregate amount of impairment in value of investments		-		-

## Notes forming part of the Standalone Financial Statements

for the year ended March 31, 2024

#### Note 6(b) : Trade receivables

Trade receivables from	contract with customers
- Billed	
- Unbilled#	
Loss allowance	
Total	
Current portion	
Non- Current portion	

#### Break-up of security details

Trade receivables considered good - secured

Trade receivables considered good - unsecured

Trade receivables which have significant increase in cred

Trade receivables - credit impaired

Total

Less: Loss allowance

#### Total

# The receivable is 'unbilled' because the Company has not yet issued an invoice; however, the balance has been included under trade receivables because it is an unconditional right to consideration.

	(₹ in Lakhs)
As at March 31, 2024	As at March 31, 2023
66	35
116	55
(1)	(1)
181	89
181	89
-	-

(₹ in Lakhs)

	As at March 31, 2024	As at March 31, 2023
	-	-
	182	90
dit risk	-	
	-	-
	182	90
	(1)	(1)
	181	89

for the year ended March 31, 2024

Ageing of Trade receivables as at March 31, 2024:								(₹ in Lakhs)
		Outsta	Outstanding for following periods from due date of payment	ing periods from	ו due date of pay	/ment		Total
Particulars	Unbilled	Not due	Less than 6 months	6 months- 1 years	1-2 years	2-3 years	More than 3 years	
Undisputed trade receivables								
considered good	116	31	35					182
which have significant increase in credit risk								
credit impaired				,				
Disputed trade receivables								
considered good	ı			1	ı			1
which have significant increase in credit risk								
credit impaired								
Total	116	31	35	•	•			182
								(₹ in Lakhs)
		Outsta	Outstanding for following periods from due date of payment	ing periods from	l due date of pay	/ment		Total
Particulars	Unbilled	Not due	Less than 6 months	6 months- 1 years	1-2 years	2-3 years	More than 3 years	
Undisputed trade receivables								
considered good	55	21		14				06
which have significant increase in credit risk								
credit impaired	·							
Disputed trade receivables								
considered good								•
which have significant increase in credit risk			•					
credit impaired		•	•	·				•
Total	55	21	•	14				06

## Notes forming part of the Standalone Financial Statements

for the year ended March 31, 2024

### Note 6(c) : Cash and cash equivalents

		· · · · ·
	As at March 31, 2024	As at March 31, 2023
Balances with banks		
- in current accounts	74	941
Cash on hand	-	1
Deposits with original maturity of less than 3 months	16,316	2,001
Total	16,390	2,943
Note 6(d) : Other bank balances		
		(₹ in Lakhs)
	As at March 31, 2024	As at March 31, 2023
Balances in fixed deposit accounts with original maturity		
more than 3 months but less than 12 months*	34,032	45,965
Total	34,032	45,965
* Includes fixed deposits of ₹ Nil (March 31, 2023: ₹ 5,997/- Lakhs	) under lien	
Note 6(e) : Loans		
		(Ŧ in I alaha)
		(₹ in Lakhs)
	As at March 31, 2024	As at March 31, 2023
Current		
Loan to employees	9	8
Total	9	8
		(₹ in I akhs)

### Break-up of security details

Loans considered good - secured Loans considered good - unsecured Loans which have significant increase in credit risk Loans - credit impaired Total Loss allowance **Total Loans** 

### Note 6(f) : Other financial assets

#### Non-current

Security deposits

Balances in fixed deposit accounts with original matur than 12 months Total

#### (₹ in Lakhs)

	(( III Lakiis)
As at March 31, 2024	As at March 31, 2023
9	8
9	8
	(₹ in Lakhs)
As at March 31, 2024	As at March 31, 2023
-	-
9	8
-	-
-	-
9	8
-	-
9	8

		(₹ in Lakhs)
	As at March 31, 2024	As at March 31, 2023
	138	127
ırity more	13,652	135,734
	13,790	135,861

for the year ended March 31, 2024

Current		
Security deposits	12	312
Balances in fixed deposit accounts with original maturity more than 12 months*	215,342	145,975
Amount receivable from subsidiary companies [refer note 28]	10,872	12,796
Total	226,226	159,083

\* Includes fixed deposits of ₹ 103/- Lakhs (March 31, 2023: Nil) under lien

#### Note 7 : Income tax assets (net)

		(₹ in Lakhs)
	As at March 31, 2024	As at March 31, 2023
Advance income tax (net of provision ₹ 806/- Lakhs, (March 31, 2023: ₹ Nil))	5,175	3,456
Total	5,175	3,456

#### Note 8 : Other non-current assets

		(₹ in Lakhs)
	As at March 31, 2024	As at March 31, 2023
Capital advances	-	0
Prepaid expenses	8	11
Total	8	11

#### Note 9 : Other current assets

		(₹ in Lakhs)
	As at March 31, 2024	As at March 31, 2023
Advance to vendors	26	65
Balance with government authorities	30	91
Prepaid expenses	78	67
Others	14	11
Less: Loss allowance	(14)	-
	-	11
Total	134	234

(T · T 11 )

Equity

#### Note 10(a): Equity share capital

#### Authorised equity share capital

	Number of shares	Amount (₹ in Lakhs)
As at April 01, 2022	490,500,000	9,810
Add: Increase during the year	-	-
As at March 31, 2023	490,500,000	9,810
Add: Increase during the year	-	-
As at March 31, 2024	490,500,000	9,810

## Notes forming part of the Standalone Financial Statements

for the year ended March 31, 2024

#### (i) Movements in equity share capital

	Number of shares	Amount (₹ in Lakhs)
As at April 01, 2022	449,499,806	8,990
Add: Shares issued during the year	616,543	12
As at March 31, 2023#	450,116,349	9,002
Add: Shares issued during the year	1,087,115	22
As at March 31, 2024#	451,203,464	9,024

(ii) Reconciliation of Treasury shares held by ESOP Trust at the beginning and at the end of the year:

#### Treasury shares

At the beginning of the year

Add : Purchased during the year

Less : Exercised during the year

At the end of the year

#### (iii) Rights, preferences and restrictions attached to shares

Equity Shares: The Company has only one class of equity shares having a par value of ₹ 2/- per share (March 31, 2023 -₹ 2/- per share). Each shareholder is eligible for one vote per share held. Any dividend proposed by the Board of Directors is subject to the approval of the shareholders in the ensuing Annual General Meeting, except in case of interim dividend. In the event of liquidation, the equity shareholders are eligible to receive the remaining assets of the Company after distribution of all preferential amounts, in proportion to their shareholding.

#### (iv) Details of shareholders holding more than 5% shares in the Company

Makesense Technologies Limited
New World Fund Inc
Tencent Cloud Europe B.V.
Claymore Investment (Mauritius) Pte Ltd
SVF India Holdings (Cayman) Limited

#### Total

#### (v) Details of shareholding of promoters:

The Company is a professionally managed Company and it does not have any promoters in terms of section 2(69) of Companies Act, 2013.

follows:

	March 31, 2024	March 31, 2023	March 31, 2022	March 31, 2021	March 31, 2020	March 31, 2019
Allotted as fully paid up equity shares by way of bonus	-	-	176,735,820	-	-	-
Additional equity shares alloted as fully paid up for conversion of CCCPS	-	-	233,676,211	-	-	-

March 31, 2024 Number of shares	March 31, 2023 Number of shares
3,747,238	10,398,500
	-
(1,105,980)	(6,651,262)
2,641,258	3,747,238

As at March	n 31, 2024	As at Marc	ch 31, 2023
Number of shares	% holding	Number of shares	% holding
59,890,000	13.27%	59,890,000	13.31%
26,558,966	5.89%	-	0.00%
28,248,750	6.26%	37,665,000	8.37%
-	0.00%	25,737,500	5.72%
-	0.00%	25,940,000	5.76%
114,697,716	25.42%	149,232,500	33.16%

(vi) During the five years immediately preceding the reporting date, no shares have been bought back, issued for consideration other than cash except for conversion of CCCPS into equity shares and bonus shares issued are as

for the year ended March 31, 2024

#### Equity

#### Note 10(b): Instruments entirely equity in nature (cumulative compulsorily convertible preference shares)

Authorised preference share capital

	Number of shares	Amount (₹ in Lakhs)
As at April 01, 2022	950,000	190
Add: Increase during the year	-	-
As at March 31, 2023	950,000	190
Add: Increase during the year	-	-
As at March 31, 2024	950,000	190

Note: As of March 31, 2024, and March 31, 2023, there are no issued, subscribed, and fully paid-up cumulative compulsorily convertible preference share capital.

#### **Other Equity**

#### Note 10 (c): Reserves and surplus

		(₹ in Lakhs)
Particulars	March 31, 2024	March 31, 2023
Securities premium	710,727	697,826
Retained earnings	(47,469)	(51,039)
Equity settled share based payment reserve	100,635	80,473
General Reserve	2	2
Treasury shares	(0)	6
Trust Reserve	18	-
Total reserves and surplus	763,913	727,268

i) Securities premium		(₹ in Lakhs)
Particulars	March 31, 2024	March 31, 2023
Opening balance	697,826	677,554
Add: Exercise of options transferred from equity settled share based payment reserve	12,901	20,272
Closing balance	710,727	697,826

ii) Retained earnings		(₹ in Lakhs)
Particulars	March 31, 2024	March 31, 2023
Opening balance	(51,039)	(43,643)
Profit/(loss) for the year	3,619	(7,415)
Items of other comprehensive income recognised directly in retained earnings		
- Remeasurements of post-employment benefit obligation, net of tax	(49)	19
Closing balance	(47,469)	(51,039)

## Notes forming part of the Standalone Financial Statements

for the year ended March 31, 2024

iii) Equity	settled	share	based	payment	reserve

## Particulars

## Opening balance

Add: Additions for group settled share based payment Add: Additions for employee share-based payment expense Less: Transfer to Securities Premium for exercise of option **Closing balance** 

#### iv) General Reserve

#### Particulars

Opening balance

Add : Transfer during the year from equity settled share base **Closing balance** 

### v) Treasury shares

#### Particulars

Opening balance

Less: Transferred to trust reserve

Add: Net results of ESOP trust operations

Add: Excercised/sold during the year

#### **Closing balance**

vi) Trust Reserve

### Particulars

Opening balance

Add: Transferred from treasury shares

Add: Net results of ESOP trust operations

### **Closing balance**

### Nature and purpose of other reserves:

a) Securities premium

Securities premium is used to record the premium on issue of shares. Securities premium is utilised in accordance with the provisions of the Companies 2013.

b) Equity settled share based payment reserve

Equity settled share based payment reserve is used to recognise the grant date fair value of options issued to the employees of the Company and its subsidiaries under ESOP scheme.

c) General Reserve

General Reserve created on forfeiture of ESOPs in earlier years.

d) Treasury shares

Treasury shares represents purchase value of own shares of the Company through Etechaces Employees Stock Option Plan Trust for issuing the shares to eligible employees on exercise of stock options.

e) Trust Reserve

This represents net income of the ESOP trust.

		(₹ in Lakhs)
	March 31, 2024	March 31, 2023
	80,473	46,577
	13,500	20,186
se incurred	19,563	33,982
ns	(12,901)	(20,272)
	100,635	80,473

		(₹ in Lakhs)
	March 31, 2024	March 31, 2023
ed payment reserve	2	2
	-	-
	2	2

	(₹ in Lakhs)
March 31, 2024	March 31, 2023
6	-
(6)	-
-	6
0	-
(0)	6

	(₹ in Lakhs)
March 31, 2024	March 31, 2023
-	-
6	-
12	-
18	-

for the year ended March 31, 2024

#### Note 11 : Provisions

						(₹ in Lakhs)
	March 31, 2024		1	March 31, 2023	}	
	Current	Non-current	Total	Current	Non-current	Total
Gratuity	-	256	256	-	303	303
Compensated absences	234	-	234	196	-	196
Total employee benefit obligations	234	256	490	196	303	499

#### (i) Compensated absences

The leave obligations cover the Company's liability for earned leaves. The Company's liability is actuarially determined (using the Projected Unit Credit method) at the end of each year. Actuarial losses/ gains are recognised in the Standalone Statement of Profit and Loss in the year in which they arise.

The amount of the provision of ₹ 234 Lakhs (March 31, 2023 – ₹ 196 Lakhs) is presented as current, since the Company does not have an unconditional right to defer settlement for any of these obligations. However, based on past experience, the Company does not expect all employees to take the full amount of accrued leave or require payment within the next 12 months. The following amounts reflect leave that is not expected to be taken or paid within the next 12 months.

	March 31, 2024 (₹ in Lakhs)	March 31, 2023 (₹ in Lakhs)
Leave obligations not expected to be settled within the next 12	225	177
months		

#### (ii) Defined contribution plans

#### a) **Provident Fund**

The Company has a defined contribution plan in respect of provident fund. Contributions are made to provident fund for employees at the rate of 12% of basic salary as per regulations. The contributions are made to registered provident fund administered by the Government. The obligation of the Company is limited to the amount contributed and it has no further contractual nor any constructive obligation. The expense recognised during the year ended March 31, 2024 towards defined contribution plan is ₹ 38 Lakhs (March 31, 2023 - ₹ 43 Lakhs). [refer note 16]

#### b) Employee State Insurance

The Company has a defined contribution plan in respect of employee state insurance. The expense recognised during the year ended March 31, 2024 towards defined contribution plan is ₹ 0 Lakhs (March 31, 2023 - ₹ 1 Lakhs). [refer note 16]

#### (iii) Post employment benefit plan obligations- Gratuity

The Company provides for gratuity for employees as per the Payment of Gratuity Act, 1972. Employees who are in continuous service for a period of 5 years are eligible for gratuity. The amount of gratuity payable on retirement/ termination is the employees last drawn basic salary per month computed proportionately for 15 days salary multiplied for the number of years of service. The gratuity plan is a funded plan and the Company makes contribution to recognised funds in India. The Company does not fully fund the liability and maintains a target level of funding to be maintained over a period of time based on estimations of expected gratuity payments.

(T · T 1 1 )

#### The amounts recognized in the balance sheet and the movements in the net defined benefit obligation over the year a) are as follows:

	Present value of obligation	Fair value of plan assets	(₹ in Lakhs) Net amount
April 01, 2022	345	(34)	311
Current service cost	93	-	93
Interest expense/(income)	24	(6)	18
Total amount recognised in profit or loss	117	(6)	111

## Notes forming part of the Standalone Financial Statements

for the year ended March 31, 2024

#### Remeasurements

Return on plan assets, excluding amounts included in interest expense/(income)

(Gain)/loss from change in demographic assumptions

(Gain)/loss from change in financial assumptions

Experience (gains)/losses

Total amount recognised in other comprehensive income

Employer contributions

Benefit payments

March 31, 2023

#### April 01, 2023

Current service cost

Interest expense/(income)

Total amount recognised in profit or loss

Remeasurements

Return on plan assets, excluding amounts included in interest expense/(income)

(Gain)/loss from change in demographic assumptions

(Gain)/loss from change in financial assumptions

Experience (gains)/losses

Total amount recognised in other comprehensive income

Employer contributions

Benefit payments

March 31, 2024

b) The net liability disclosed above relates to funded plans are as follows:

Present value of funded obligations Fair value of plan assets

Deficit of funded plan

-	4	4
(3)	-	(3)
(27)	-	(27)
7	-	7
(23)	4	(19)
-	(100)	(100)
(4)	4	-
435	(132)	303

### (₹ in Lakhs)

Present value of obligation	Fair value of plan assets	Net amount
435	(132)	303
72	-	72
34	(17)	17
106	(17)	89
	(2)	(2)
2	-	2
14	-	14
35	-	35
51	(2)	49
-	(185)	(185)
(47)	47	-
545	(289)	256

	(₹ in Lakhs)
March 31, 2024	March 31, 2023
545	435
(289)	(132)
256	303

\_ . \_ . . .

for the year ended March 31, 2024

#### c) The significant actuarial assumptions were as follows:

	Employees G	ratuity Fund	<b>Compensated absences</b>		
	March 31, 2024	March 31, 2023	March 31, 2024	March 31, 2023	
Discount Rate (per annum)	7.00%	7.20%	7.00%	7.20%	
Salary growth rate	10.00%	10.00%	10.00%	10.00%	
Attrition Rate					
- 18 years to 30 years	2.00%	9.00%	2.00%	9.00%	
- 31 years to 44 years	5.00%	11.00%	5.00%	11.00%	
- 45 years to 58 years	1.00%	1.00%	1.00%	1.00%	
Expected average remaining working lives of employees (years)	23.34	24.33	23.34	24.33	
Mortality Rate	IALM (2006- 08) Ult.	IALM (2006- 08) Ult.	IALM (2006- 08) Ult.	IALM (2006- 08) Ult.	

Assumptions regarding future mortality for pension are set based on actuarial advice in accordance with published statistics and experience. The discount rate assumed is determined by reference to market yield at the balance sheet date on government bonds. The estimates of future salary increase, considered in actuarial valuation, takes account of inflation, seniority, promotion and other relevant factors such as demand and supply in the employment market.

#### d) Sensitivity analysis:

Significant estimates: Sensitivity of actuarial assumptions

The sensitivity of the defined benefit obligation to changes in the weighted principal assumptions is:

#### Impact on defined benefit obligation

	Change in a	assumption	nption Increase in assumption		Decrease in	assumption
	March 31, 2024	March 31, 2023	March 31, March 31, 2024 2023		March 31, 2024	March 31, 2023
Discount rate	1.00%	1.00%	(12.16)%	(8.92)%	14.71%	10.52%
Salary growth rate	1.00%	1.00%	5.84%	5.63%	(5.76)%	(5.71)%

The above sensitivity analysis are based on a change in an assumption while holding all other assumptions constant. In practice, this is unlikely to occur, and changes in some of the assumptions may be correlated. When calculating the sensitivity of the defined benefit obligation to significant actuarial assumptions the same method (present value of the defined benefit obligation calculated with the projected unit credit method at the end of the reporting period) has been applied as when calculating the defined benefit liability recognised in the balance sheet. Assumptions other than discount rate and salary growth rate are not material for the Company.

#### e) The major categories of plans assets are as follows:

#### Funds Managed by Insurer\* - 100%

\*The Funds are managed by Life Insurance Corporation (LIC) of India and Kotak Mahindra Life Insurance Company Limited. They do not provide breakup of plan assets by investment type.

#### f) Risk exposure

Through its defined benefit plans, the Company is exposed to a number of risks, the most significant of which are detailed below:

## Notes forming part of the Standalone Financial Statements

for the year ended March 31, 2024

#### Asset volatility:

The plan liabilities are calculated using a discount rate set with reference to bond yields; if plan assets underperform this yield, this will create a deficit. The gratuity fund is administered through LIC and Kotak Mahindra Life Insurance Company Limited under its group gratuity scheme. Accordingly almost the entire plan asset investments is maintained by the insurer. These are subject to interest rate risk which is managed by the insurer.

Changes in bond yields: A decrease in bond yields will increase plan liabilities, although this will be partially offset by an increase in the value of the plans' assets maintained by the insurer. The gratuity fund is administered through (LIC) under its group gratuity scheme.

#### g) Defined benefit liability and employer contributions

The weighted average duration of the defined benefit obligation is 8.93 years (March 31, 2023- 8.4 years).

The expected maturity analysis of undiscounted post employment benefit plan (gratuity) is as follows a

					(₹ in Lakhs)
	Less than a year	Between 1 - 2 years	Between 2 - 5 years	Over 5 years	Total
March 31, 2024					
Post employment defined benefit obligation (Gratuity)	22	29	118	2,140	2,309
Total	22	29	118	2,140	2,309
March 31, 2023					
Post employment defined benefit obligation (Gratuity)	36	47	173	319	575
Total	36	47	173	319	575

#### Note 12 : Financial liabilities

Note 12(a) : Trade payables

#### Current

Trade payables : micro and small enterprises [refer note 24 Trade payables : others

Trade payables to related parties [refer note 28]

#### Total

\* includes ₹ Nil (March 31, 2023: ₹ 0 lakhs) payable to Visit Health Private Limited which is a related party

		(₹ in Lakhs)
	As at March 31, 2024	As at March 31, 2023
24]*	334	32
	4,757	364
	5	30
	5,096	426

for the year ended March 31, 2024

#### Ageing of Trade payables as at March 31, 2024:

	Outstanding for following periods from the due date						
Particulars	Unbilled	Not due	Less than 1 year	1-2 years	2-3 years	More than 3 years	Total
Undisputed trade payables							
Micro and small enterprises	-	93	241	-	-	-	334
Others	2,388	2,244	107	1	6	16	4,762
Disputed trade payables							
Micro and small enterprises	-	-	-	-	-	-	-
Others	-	-	-	-	-	-	-
Total	2,388	2,337	348	1	6	16	5,096

#### Ageing of Trade payables as at March 31, 2023:

(₹ in Lakhs)

(₹ in Lakhs)

	Outstanding for following periods from the due date						
Particulars	Unbilled	Not due	Less than 1 year	1-2 years	2-3 years	More than 3 years	Total
Undisputed trade payables							
Micro and small enterprises	-	24	8	-	-	-	32
Others	304	58	6	10	1	15	394
Disputed trade payables							
Micro and small enterprises	-	-	-	-	-	-	-
Others	-	-	-	-	-	-	-
Total	304	82	14	10	1	15	426

#### Note 12(b) : Other financial liabilities

		(₹ in Lakhs)
	As at March 31, 2024	As at March 31, 2023
Current		
Employee related payables	625	613
Capital creditors*	84	0
Others	2	3
Total	711	616

\* includes ₹ 84 lakhs payables to a related parties as at March 31, 2024 (March 31, 2023: Nil) [refer note 28]

#### Note 13 : Other current liabilities

		(₹ in Lakhs)
	As at March 31, 2024	As at March 31, 2023
Statutory dues payable	846	85
Others	3	4
Total	849	89

for the year ended March 31, 2024

#### Note 14 : Revenue from operations

Sale of services (net of applicable taxes): Online marketing and consulting IT support services

Other operating revenues:

Intellectual property rights (IPR) fees [refer note 28]

Total

### Note 15 : Other income

#### Interest income

- On bank deposits- measured at amortised cost
- On income tax refund
- On unwinding of discount on security deposit- measure
- On corporate bonds- measured at amortised cost

Net gain on sale on financial assets mandatorily measured profit or loss

Net fair value gain/(loss) on financial assets mandatorily m through profit or loss

- Net gain foreign exchange differences
- Profit on sale of property, plant and equipment

Loss allowances - Loans and other financials assets no lon back

Loss allowance - trade receivables no longer required writt

Liabilities no longer required written back

Miscellaneous income

Total

#### Note 16 : Employee benefit expense

		(₹ in Lakhs)
	Year ended March 31, 2024	Year ended March 31, 2023
Salaries, wages and bonus	3,957	3,848
Contributions to provident and other funds [refer note 11]	38	44
Compensated absences	54	22
Gratuity [refer note 11]	89	111
Staff welfare expenses	138	191
Employee share-based payment expense [refer note 26(b)]	19,563	33,982
Total	23,839	38,198

(₹ in I akha)

## Notes forming part of the Standalone Financial Statements

	(₹ in Lakhs)
Year ended March 31, 2024	Year ended March 31, 2023
-	39
761	912
10,268	12,464
11,029	13,415

		(₹ in Lakhs)
	Year ended March 31, 2024	Year ended March 31, 2023
	23,233	17,832
	-	153
red at amortised cost	11	10
	967	-
l at fair value through	513	1,118
neasured at fair value	486	(205)
	0	2
	-	5
nger required written	-	3
tten back	-	29
	-	526
	1	1
	25,211	19,474

for the year ended March 31, 2024

### Note 17 : Finance costs

		(₹ in Lakhs)
	Year ended March 31, 2024	Year ended March 31, 2023
Interest expenses - lease liabilities measured at amortised cost	61	88
Interest expenses - others	1	2
Total	62	90

### Note 18 : Depreciation and amortisation expense

		(₹ in Lakhs)	
	Year ended March 31, 2024	Year ended March 31, 2023	
Depreciation of property, plant and equipment	1	6	
Depreciation of right-of-use assets	291	306	
Amortisation of intangible assets	13	62	
Total	305	374	

#### Note 19 : Advertising and promotion expenses

		(₹ in Lakhs)
	Year ended March 31, 2024	Year ended March 31, 2023
Advertisement and Marketing expenses	6,273	284
Business promotion expenses	9	19
Total	6,282	303

#### Note 20 : Network and internet expenses

	(₹ in Lakhs)	
	Year ended March 31, 2024	Year ended March 31, 2023
Internet and server charges	442	438
IT consultancy charges	-	2
Communication expenses	17	21
Total	459	461

## Notes forming part of the Standalone Financial Statements

for the year ended March 31, 2024

#### Note 21 : Other expenses

		(₹ in Lakhs)
	Year ended March 31, 2024	Year ended March 31, 2023
Electricity and water expenses	57	57
Repairs and maintenance	20	20
Insurance	35	14
Rates and taxes	7	27
Legal and professional charges #	397	418
Security and housekeeping expenses	12	11
Office expense	9	8
Travel and conveyance	165	122
Recruitment expenses	-	2
Printing and stationery	5	3
Payment to auditors		
As Auditor:		
Audit fee	49	65
Tax audit fee	1	1
Certification fees	6	15
Reimbursement of expenses	5	6
Bank charges	7	10
Training and seminar	17	0
Loss allowances - other assets	14	-
Bad debts	-	7
Corporate social responsibility expenditure [refer note 32]	6	4
Membership fee and subscription charges	29	39
Property, plant and equipment written off	-	0
Miscellaneous expenses	-	49
Total	841	878

### Note 22 : Exceptional items

#### Provision for investment impairment:

- Accurex Marketing and Consulting Private Limited

#### Total

Considering the future business potential/plans, a provision for impairment in the carrying value of investments amounting to ₹ 27/- lakhs (March 31, 2023- ₹ Nil), has been recorded during the year in respect of investments made by the Company in its wholly owned subsidiaries. Refer note 6(a) for carrying value of investment in subsidiaries.

	(₹ in Lakhs)
Year ended March 31, 2024	Year ended March 31, 2023
27	
27	-

for the year ended March 31, 2024

#### Significant estimate: investments in subsidiaries

The Company reviews its carrying value of investments carried at amortised cost annually, or more frequently when there is an indication for impairment. If the recoverable amount is less than its carrying amount, the impairment loss is accounted for.

Estimates and judgments are continually evaluated. They are based on historical experience and other factors, including expectation of future events that may have a financial impact on the Company and that are believed to be reasonable under the circumstances.

#### Note 23(a) : Income tax expense

#### (i) Income tax expense

	(₹ in Lakhs)	
	Year ended March 31, 2024	Year ended March 31, 2023
Current tax		
Current tax on profits for the year	806	-
Tax expenses related to earlier years	-	(0)
Total current tax expense	806	(0)
Deferred tax		
Decrease/(increase) in deferred tax assets	-	-
Total deferred tax expense/(benefit)	-	-
Income tax expense	806	(0)

(ii) Reconciliation of tax expense and the accounting profit multiplied by India's tax rate:

		(₹ in Lakhs)
Particulars	Year ended March 31, 2024	Year ended March 31, 2023
Profit/(loss) before tax	4,425	(7,415)
Tax at the Indian tax rate of 25.168% (March 31, 2023 - 25.168%) #	1,114	(1,866)
Tax losses and temporary differences for which no deferred tax assets/(liability) recognised	(349)	2,002
others	41	(136)
Income tax expense	806	(0)

# Pursuant to the Taxation Laws (Amendment) ordinance, 2019 (ordinance) dated September 20, 2019, the Company has opted for the concessional rate of income tax of 22%.

### Note 23(b) : Deferred tax assets (net)

#### (a) Deferred tax assets (Net)

		(₹ in Lakhs)
Particulars	As at March 31, 2024	As at March 31, 2023
Deferred tax liability	(434)	(195)
Deferred tax assets*	434	195
Net deferred tax asset / (liability)	-	-

\* Deferred tax assets have been recognised only to the extent of deferred tax liabilities

## Notes forming part of the Standalone Financial Statements

for the year ended March 31, 2024

#### (b) Components of deferred tax assets

		(₹ in Lakhs)
Particulars	As at March 31, 2024	As at March 31, 2023
Property, plant and equipment & intangibles assets	23	30
Employee benefit obligations	123	126
Unwinding of discount on security deposit - measured at amortised cost	3	-
Loss allowance - trade receivables	0	0
Tax losses	10,841	10,875
Lease liabilities	121	202
Others	14	2
Total	11,125	11,235

#### (c) Components of deferred tax liabilities

	(₹ in Lakhs)
As at March 31, 2024	As at March 31, 2023
121	195
122	-
191	-
434	195
	March 31, 2024 121 122 191

#### (d) Unused tax losses and unrecognised temporary differences:

#### Particulars

Unused tax losses
Other tax credits #
Deductible temporary differences
Total
Potential tax benefit @ 25.168%
Expiry dates for unused tax losses
- March 31, 2024
- March 31, 2026
- March 31, 2027
- March 31, 2030
- March 31, 2031

# It includes unabsorbed depreciation which can be carried forward indefinitely and have no expiry date.

Note: Note: The Company has accumulated business losses of ₹ 43,076 Lakhs (March 31, 2023 - ₹ 43,208 Lakhs) [including accumulated unabsorbed depreciation of ₹ Nil (Previous Year ₹ 134 Lakhs)] as per the provisions of the Income Tax Act, 1961. The unabsorbed business losses amounting to ₹ 43,076 Lakhs (March 31, 2023 - ₹ 43,074 Lakhs) are available for offset for maximum period of eight years from the incurrence of loss.

As at the year ended March 31, 2024 and March 31, 2023, the Company is having net deferred tax assets comprising of deductible temporary differences, brought forward losses and unabsorbed depreciation under tax laws. However, in the absence of reasonable certainty as to realisation of deferred tax assets (DTA), DTA has not been recognised.

	(₹ in Lakhs)
As at March 31, 2024	As at March 31, 2023
43,076	43,074
-	134
(597)	658
42,479	43,866
10,691	11,040
5,269	5,269
1,709	1,709
219	219
28,952	28,952
6,927	6,925

for the year ended March 31, 2024

#### Note 24 : Dues to micro, small and medium enterprises

According to the information available with the management, on the basis of intimation received from suppliers, regarding their status under Micro, Small and Medium Enterprises Development Act, 2006 (MSMED Act), the Company has amounts due to Micro and Small Enterprises under the said Act as follows:

		(₹ in Lakhs)
	As at March 31, 2024	As at March 31, 2023
Principal amount due to suppliers registered under the MSMED Act remaining unpaid as at year end. [refer note 12(a)]	328	27
Interest due to suppliers registered under MSMED Act and remaining unpaid as at year end.	1	2
Principal amounts paid to suppliers registered under the MSMED Act, beyond the appointed day during the year.	197	215
Interest paid, under Section 16 of MSMED Act, to suppliers registered under the MSMED Act, beyond the appointed day during the year.	-	-
Interest paid, other than under Section 16 of MSMED Act, to suppliers registered under the MSMED Act, beyond the appointed day during the year.	-	-
Amount of interest due and payable for the period of delay in making payment (which have been paid but beyond the appointed day during the period) but without adding the interest specified under the MSMED Act	1	2
Interest accrued and remaining unpaid at the end of each accounting year.	1	2
Amount of further interest remaining due and payable even in the succeeding periods, until such date when the interest dues above are actually paid to the small enterprise, for the purpose of disallowance of a deductible expenditure under section 23 of the MSMED Act [refer note 12(a)]	6	5

### Note 25 : Contingent liabilities and commitments

#### (i) Contingent liabilities

Claims against the Company not acknowledged as debts :

		(₹ in Lakhs)
	As at March 31, 2024	As at March 31, 2023
Income tax matters (including interest and penalties)*	8,922	6,845
	8,922	6,845

\* Matter pertains to the addition of share premium received by the company against the issue of share capital for AY 2016-17. These matters are pending before various Appellate Authorities and the management expects its position will likely be upheld on ultimate resolution and will not have a material adverse effect on the Company's financial position and results of operations.

#### (ii) Capital commitments

There are no capital commitments on the company as at March 31, 2024 and March 31, 2023.

## Notes forming part of the Standalone Financial Statements

for the year ended March 31, 2024

26 : Share based payments Note

# Employee stock option plan (a)

tion Plan(s) to <u>g</u> 2014 ("ESOP- 3 Plan Stock 5 instituted the Emp Employ : Company i emes, namé The

grant equity based incentives to eligible employees of the Company and its subsidiaries. The Company has three ESOP 2014"), Employee Stock Option Plan 2020 ("ESOP – 2021") and Employees Stock Option Plan – 2021 ("ESOP – 2021"). 2020, the Company formed the Etechaces Employees Stock Option Plan Trust (the "ESOP Trust") to hold or possess ployees in accordance with the terms of the ESOP Schemes, as applicable. ESOP – 2021 scheme is implemented and 2 ы ntly allot the impleı shares and subseq stered directly by t 2 With an obje Equity Share administ With

of grant. (March 31, 2023: 1 - 5 years) date from the ars 5 mum В sting period of 1 year and E minim The options granted till March 31, 2024 have

of options granted under plan: (i) Summary

	Jumber of options [refer note (ii)]	Pertaining to Subsidiary
March 31, 2023	Number c [refer n	Pertaining to Holding Company
	Average exercise price per	share option (₹)
	umber of options [refer note (ii)]	Pertaining to Subsidiary
March 31, 2024	Number of optio [refer note (ii)]	Pertaining to Holding Company
	Average exercise price per share	option (₹)

			Companies			Companies
Opening Balance	7	11,655,041	8,411,803	2	17,555,733	8,834,469
Granted during the year	7	5,100	539,829	2	412,552	1,045,812
Exercised during the year	7	(284,675)	(1,943,440)	2	(5,965,046)	(1,297,759)
Forfeited/lapsed during the year	7	(60,588)	(303,034)	2	(176,358)	(342,559)
Share transfer due to transfer of employee	7	(19,068)	19,068	2	(171,840)	171,840
Closing Balance		11,295,810	6,724,226		11,655,041	8,411,803
Vested and exercisable	2	54,800	117,748	2	25,222	253,102

					Share March	Share options March 31, 2024	Share options March 31, 2023	ptions 1, 2023
Grant	Grant Date	Expiry Date	ESOP Scheme	Exercise price	Pertaining to Holding Company	Pertaining to Subsidiary Companies	Pertaining to Holding Company	Pertaining to Subsidiary Companies
Grant 14	December 01, 2020 March 31, 2030	March 31, 2030	ESOP- 2020	2	28,000	1,092,500	26'000	1,833,500
Grant 15	October 05, 2021	March 31, 2030	ESOP- 2020	2	472,388	738,960	635,182	1,041,482
Grant 16	October 05, 2021	March 31, 2030	ES0P- 2021	2	179,418	1,874,035	267,444	2,726,792
Grant 17	October 05, 2021	March 31, 2030	ES0P- 2021	7	10,280,863	1,785,000	10,280,863	1,785,000
Grant 18	November 16, 2022	March 31, 2030	ES0P- 2021	2	330,041	727,780	412,552	1,025,029
Grant 19	July 31, 2023	March 31, 2030	ESOP- 2021	2	ı	368,251		
Grant 20	July 31, 2023	March 31, 2030	ESOP- 2020	2	5,100	137,700		
Total					11 295 810	6 724 226	11 655 041	8 411 803
Weighted average rem	Weighted average remaining contractual life of options outstanding at end of year	of options outstand	ling at end of year		6.01 Years	6.01 Years	7.01 Years	7.01 Years
(iii) Fair value of options granted :	ons granted :							

0 0 0 0 ' ' **0** 0

were as given below: ended March 31, 2024 year (ш.) *г*анг value or opuons grantea : The fair value at grant date of options granted during the Grant 19 & 20 (Time based vesting) – ₹ 730.51 to ₹ 730.92

Notes forming part of the Standalone Financial Statements

as were 2023 31, March ended ] year options granted during the - ₹ 376.21 to ₹ 376.40 The fair value at grant date of Grant 18 (Time based vesting)

given below

les-Merton model. The model takes into account the exercise expected dividend yield and the risk free interest rate for the Scholes-Merton model. underlying share, the Blackusing the J termined ı ity of the ı e is determ volatility c nt date : price v grant ted expec at value and fair Grant), the fair e at grant date a ng time-based vesting option, the share price For Grant 19 & 20 (being time-be price, the term of the option, the term of the option.

## Notes forming part of the Standalone Financial Statements

for the year ended March 31, 2024

The model inputs for options granted during the year ended March 31, 2024 included: a) Options are granted at face value and vest upon completion of service for a period 1-5 years (March 31, 2023: 1-5 years)

- Vested options are exercisable till March 31, 2030.
- b) Exercise price: ₹ 2 (March 31, 2023: ₹ 2)
- c) Grant date: July 31, 2023 (March 31, 2023: November 16, 2022)
- d) Expiry date: March 31, 2030 (March 31, 2023: March 31, 2030)
- e) Expected price volatility of the company's shares:50.06% (March 31, 2023: 69.39%)
- f) Expected dividend yield: 0% (March 31, 2023: 0%)

g) Risk-free interest rate: 6.73% to 6.84% (March 31, 2023: 6.92% to 6.99% for Grant 18).

(b) Expense arising from share based payment transaction:

Total expenses arising from share-based payment transactions recognised in profit or loss as part of employee benefit expense were as follows:

#### Employee option plan

Less: Expense pushed down to subsidiary Companies for their employees [refer note 28]

Total employee share based payment expense [refer note

Note 27: Earnings/(Loss) per share (EPS)

#### Particulars

Profit/(loss) attributable to equity shareholders (₹ in Lakhs

Weighted average number of equity shares used as the de calculating basic earnings per share [refer note 1 below]

Weighted average number of equity shares and potential used as the denominator in calculating diluted earnings pe note 2 below]

Basic Earnings/(loss) per share (in ₹)

Diluted Earnings/(loss) per share (in ₹)

Note 1: Number of equity shares outstanding during the computing earnings per share

Number of equity shares outstanding at the end of the yea

Less : Equity shares held by ESOP trust as treasury shares

Number of equity shares outstanding at the end of ye computing earnings per share

Weighted number of equity shares used for computing ba per share

Note 2: Weighted number of equity shares used for comp earnings per share:

for the year ended March 31, 2024

- The expected price volatility is based on the historic volatility (based on the remaining life of the options), adjusted for any expected changes to future volatility due to publicly available information.

		(₹ in Lakhs)
	Year ended March 31, 2024	Year ended March 31, 2023
	33,063	54,168
or options granted to	(13,500)	(20,186)
16]	19,563	33,982

		Year ended March 31, 2024	Year ended March 31, 2023
s)	А	3,619	(7,415)
enominator in	В	447,063,126	444,921,010
equity shares er share [refer	С	461,863,779	444,921,010
	A/B	0.81	(1.67)
	A/C	0.78	(1.67)
year used for			
ar		451,203,464	450,116,349
s (refer note 3)		(2,641,258)	(3,747,238)
year used for		448,562,206	446,369,111
asic earnings		447,063,126	444,921,010
puting diluted			

for the year ended March 31, 2024

per share Add: Weighted average number of potential equity shares on account of employee stock options (refer note 4)	14,800,653	-
Weighted average number of equity shares and potential equity shares used as the denominator in calculating diluted earnings per share	461,863,779	444,921,010

Note 3: Treasury shares are excluded from weighted-average numbers of Equity Shares used as a denominator in the calculation of basic and diluted EPS.

Note 4: Stock options granted to the employees under various ESOP schemes are considered to be potential equity shares. In view of losses during the previous year, the potential equity shares which are anti-dilutive have been ignored in the calculation of diluted earnings per share. For details relating to stock options, refer Note 26.

#### Note 28 : Related Party Disclosures

Disclosures in accordance with the requirements of IND AS - 24 on Related Party Disclosures, as identified by the management are set out as below:

(a) Names of Related Parties and nature of relationship:

i) Entities where control exist – direct and indirect subsidiaries:

		Principal place of		% Shareholding / Voting Power	
S. No.	No. Name of the entity operation / Country of Incorporation		Principal Activities	As at March 31, 2024	As at March 31, 2023
	Direct Subsidiaries				
1	Policybazaar Insurance Brokers Private Limited.	India	Licensed insurance broker, engaged in providing insurance broker services	100%	100%
2	Paisabazaar Marketing and Consulting Private Limited	India	Online comparison and sales of financial products	100%	100%
3	Icall Support Services Private Limited	India	Call centre operations	100%	100%
4	Accurex Marketing and Consulting Private Limited	India	Support services in motor vehicle claims and related assistance	100%	100%
5	PB Marketing and Consulting Private Limited	India	Online, offline and direct marketing of Insurance products	100%	100%
6	Docprime Technologies Private Limited	India	Engaged in online healthcare related services	100%	100%
7	PB Financial Account Aggregators Private Limited	India	Business of account aggregation	100%	100%
8	PB Fintech FZ-LLC	UAE	Online, offline and direct marketing of Insurance products	100%	100%
9	MyLoanCare Ventures Private Limited (w.e.f June 8, 2022)	India	Engaged in lending business and online comparison and sales of financial products	70.10%	70.10%

## Notes forming part of the Standalone Financial Statements

for the year ended March 31, 2024

		Principal place of		% Shareholding / Voting Power		
S. No.	Name of the entity	operation / Country of Incorporation	Principal Activities	As at March 31, 2024	As at March 31, 2023	
	Indirect Subsidiaries					
1	Visit Internet Services Private Limited (Subsidiary of Docprime Technologies Private Limited)		Engaged in integrated based health care, medical and related services	100%	100%	
2	MLC Finotech Private Limited (Subsidiary of Myloancare Ventures Private Limited) (w.e.f. October 11, 2022	India	Online comparison and sales of financial products	70.10%	70.10%	
3	Zphin computer systems and software designing – sole proprietorship L.L.C. (Subsidiary of PB Fintech FZ LLC) (w.e.f. November 23, 2022)	UAE	Information technology and related services	100%	100%	
i) Asso	ciate					
S. No.	Name of the entity	Principal	Principal Activities	% Sharel	holding /	
		place of		Voting Power		
		operation / Country of Incorporation		As at March 31, 2024	As at March 31, 2023	
	Direct Associates					
1	MyLoanCare Ventures Private Limited (subsidiary w.e.f June 8, 2022)	India	Engaged in lending business and online comparison and	-		
			sales of financial products			
	Indirect Associates		sales of financial products			
1	Indirect Associates YKNP Marketing Management LLC (Associate of PB Fintech FZ LLC)(w.e.f November 10, 2022)	UAE	sales of financial products Engaged in online marketing and sales consulting	26.72%	26.72%	
1 2	YKNP Marketing Management LLC (Associate of PB Fintech FZ LLC)(w.e.f		Engaged in online marketing	26.72% 41.50%		
2	YKNP Marketing Management LLC (Associate of PB Fintech FZ LLC)(w.e.f November 10, 2022) Visit Health Private Limited (Associate of Docprime Technologies Private		Engaged in online marketing and sales consulting Engaged in online healthcare			
2	YKNP Marketing Management LLC (Associate of PB Fintech FZ LLC)(w.e.f November 10, 2022) Visit Health Private Limited (Associate of Docprime Technologies Private Limited) Management Personnel (KMP)*:		Engaged in online marketing and sales consulting Engaged in online healthcare		26.72% 31.62%	

S.No	Name	Designation
1	Mr. Yashish Dahiya	Director, Chairman and Chief Executive Officer
2	Mr. Alok Bansal	Whole Time Director and Vice Chairman
3	Mr. Mandeep Mehta	Chief Financial Officer (appointed w.e.f. May 02,
4	Mr. Sarbvir Singh	Whole Time Director and (appointed as Chie August 26, 2023)
5	Ms. Kitty Agarwal	Nominee Director
6	Mr. Kaushik Dutta	Independent Director
7	Mr. Nilesh Bhaskar Sathe	Independent Director
8	Mrs. Veena Vikas Mankar	Independent Director
9	Mr. Gopalan Srinivasan	Independent Director
10	Ms. Lilian Jessie Paul	Independent Director

2, 2022)

ief Executive Officer w.e.f.

for the year ended March 31, 2024

\*Independent directors are included only for the purpose of compliance with definition of key management personnel given under IND AS 24- Related Party Disclosures

#### iv) Relatives of key management personnel where transactions have taken place:

S.No	Name of Relatives	Relationship
1	Ms. Swatee Agrawal	Spouse of Director

(₹ in I akhe

#### v) Transactions with related parties

	(₹ in Lakh				
S.No	Particulars	Subsidiaries	Subsidiaries / Associates		ment MP) / MP
		March 31, 2024	March 31, 2023	March 31, 2024	March 31, 2023
	Transactions				
1	Investment in equity instruments				
	Policybazaar Insurance Brokers Private Limited	35,000	110,000	-	-
	Paisabazaar Marketing and Consulting Private Limited	-	25,000	-	-
	PB Fintech FZ-LLC	3,997	-	-	-
2	Investment in subsidiaries on account of grant of ESOPs (to employees of subsidiaries)				
	Policybazaar Insurance Brokers Private Limited	10,087	14,089	-	-
	Paisabazaar Marketing and Consulting Private Limited	2,762	5,039	-	-
	Docprime Technologies Private Limited	-	3	-	-
	PB Fintech FZ-LLC	669	995	-	-
	Icall Support Services Private Limited	(18)	63	-	-
3	Investment in preference shares				
	MyLoanCare Ventures Private Limited	-	4,079	-	-
4	Intellectual property rights (IPR) fees				
	Policybazaar Insurance Brokers Private Limited	8,251	6,339	-	-
	Paisabazaar Marketing and Consulting Private Limited	1,756	6,125	-	-
	PB Fintech FZ LLC	261	-	-	-
5	Cost charged to subsidiary companies for sharing of resources [Refer note 29]				
	Paisabazaar Marketing and Consulting Private Limited	12	-	-	-
6	Amount reimbursed to subsidiary companies for other expenses				
	Policybazaar Insurance Brokers Private Limited	6	23	-	-
	Paisabazaar Marketing and Consulting Private Limited	-	7	-	-
7	Amount reimbursed from subsidiary companies for other expenses				
	Policybazaar Insurance Brokers Private Limited	0	2	-	-
	Paisabazaar Marketing and Consulting Private Limited	4	4	-	
	PB Pay Private Limited ( Incorporated on April 09, 2024)	39	-	-	-
8	Purchase of property, plant and equipment from subsidiary companies				
	Policybazaar Insurance Brokers Private Limited	62	-	-	-

## Notes forming part of the Standalone Financial Statements

for the year ended March 31, 2024

### Paisabazaar Marketing and Consulting Private Lim

Medical Teleservices received from associate com g Visit Health Private Limited

#### 10 Remuneration (Gross of Tax)

Mr. Yashish Dahiya

Mr. Mandeep Mehta

Mr. Alok Bansal

Others (Independent Directors) - Also, refer note 28

11 IT consultancy charges Swatee Agrawal

c) Related parties balances as at year end

#### S. No Particulars

#### Balances as at year end

- Trade Payables [refer note 12(a)] 1 Policybazaar Insurance Brokers Private Limited Paisabazaar Marketing and Consulting Private Lim Visit Health Private Limited
- 2 Other financial liabilities [refer note 12(b)] Policybazaar Insurance Brokers Private Limited Paisabazaar Marketing and Consulting Private Lim
- Other financial assets current [refer note 6(f)] 3 Policybazaar Insurance Brokers Private Limited Paisabazaar Marketing and Consulting Private Lim PB Fintech FZ LLC PB Pay Private Limited (Incorporated on April 09, 2
- owned by the Holding Company.

Further, the operations of the subsidiary company i.e. PB Fintech FZ LLC have been considerably scaled up and have reached a reasonable size, such that benefits of using the brand names, are now providing impetus to the growth of the subsidiary company, rather than only enhancing the visibility of the brand name owned by the Company. Hence, the Company has entered into an agreement with the PB Fintech FZ LLC for an IPR fees @ 3% of its revenue from operations w.e.f April 01, 2023.

nited	10	-	-	-
npany				
	0	2	-	-
	-	-	12,136	21,048
	-	-	594	356
	-	-	5,343	9,190
B(d)	-	-	169	176
	-	-	-	2

(₹ in Lakhs)

	Subsidiaries /		Key Manager Personnel (Kl Relatives of K	MP) /
	5	23	-	-
nited	-	7	-	-
	-	0	-	-
	72	-	-	-
nited	12	-	-	-
	8,697	6,519	-	-
nited	1,875	6,277	-	-
	261	-	-	-
2024)	39	-	-	-

Note 1: The brand names "Policybazaar", "Policybazaar.com", "Paisabazaar" and "Paisabazaar.com" are owned by the PB Fintech Limited ("the Holding Company"). Therefore, the Holding Company had entered into an agreement with the Policybazaar Insurance Brokers Private Limited and Paisabazaar Marketing and Consulting Private Limited ("Subsidiary companies") for an IPR fees @ 5% of the revenue of the subsidiary companies w.e.f. April 01, 2018. However, the above IPR fee rate has been revised to 3% with effect from April 01, 2023 and impact of the same is considered in these financial statements. This fee is paid by the subsidiary companies due to the benefits accruing to the subsidiary companies as a result of using the brand names which have provided significant impetus to the growth of the subsidiary companies over the years, rather than only enhancing the visibility of the brand name

for the year ended March 31, 2024

Note 2: Amounts are exclusive of applicable taxes.

Note 3: All related party transactions entered during the year were in ordinary course of the business and are on arm's length basis. All outstanding receivable balances are unsecured and repayable in cash.

\*Mr. Sarbvir Singh do not take any remuneration from PB Fintech Limited.

#### (d) Key management personnel compensation

		(₹ in Lakhs)
	Year Ended March 31, 2024	Year Ended March 31, 2023
Short-term employee benefits*	475	500
Post-employment benefits	2	6
Other Long-term employee benefits	1	6
Employee share based payments	17,764	30,258
Total compensation	18,242	30,770

\* including sitting fees and remuneration to independent directors

Note 29 : During the year the Company shared some of the resources with subsidiary companies and have charged the relevant cost to them, details of which are as under :

		(₹ in Lakhs)
	Year Ended March 31, 2024	Year Ended March 31, 2023
Cost charged to Paisabazaar Marketing and Consulting Private Limited:		
Legal and professional charges	12	-
Total	12	

#### Note 30 : Fair value measurements

#### a) Financial instruments by category

The following table shows the carrying amounts and fair value of financial assets and financial liabilities, including their levels in the fair value hierarchy.

						(₹ in Lakhs)
	March 31, 2024			N	3	
	FVTPL	FVOCI	Amortised	FVTPL	FVOCI	Amortised
			cost			cost
Financial assets*						
Investments						
- Mutual funds	9,349	-	-	10,008	-	-
- Equity instruments	609	-	-	581	-	-
- Investments in bonds	-	-	41,955	-	-	-
Trade receivables	-	-	181	-	-	89
Loan to employees	-	-	9	-	-	8
Cash and cash equivalents	-	-	16,390	-	-	2,943

## Notes forming part of the Standalone Financial Statements

for the year ended March 31, 2024

						(₹ in Lakhs)
	N	Iarch 31, 202	4	N	.3	
	FVTPL	FVOCI	Amortised	FVTPL	FVOCI	Amortised
			cost			cost
Other bank balances	-	-	34,032	-	-	45,965
Other financial assets	-	-	240,016	-	-	294,944
Total financial assets	9,958	-	332,583	10,589	-	343,949
Financial liabilities						
Trade payables	-	-	5,096	-	-	426
Other financial liabilities	-	-	711	-	-	616
Total financial liabilities	-	-	5,807	-	-	1,042

\* Excluding Investment in subsidiaries and associates measured at cost in accordance with Ind AS 27.

#### b) Fair value hierarchy

This section explains the judgments and estimates made in determining the fair values of the financial instruments that are (a) recognised and measured at fair value and (b) measured at amortised cost and for which fair values are disclosed in the financial statements. To provide an indication about the reliability of the inputs used in determining fair value, the company has classified its financial instruments into the three levels prescribed under the accounting standard. An explanation of each level follows underneath the table.

Financial assets measured at fair value :

				(	₹ in Lakhs)
As at March 31, 2024	Notes	Level 1	Level 2	Level 3	Total
Financial assets					
Financial Investments at FVTPL:					
Investments in Mutual funds	6(a)	9,349	-	-	9,349
Investments in Equity instruments	6(a), 6(b)	604	-	5	609
Total financial assets		9,953	-	5	9,958
				(	₹ in Lakhs)
As at March 31, 2023	Notes	Level 1	Level 2	Level 3	Total
Financial assets					
Financial Investments at FVTPL:					
Investments in Mutual funds	6(a)	10,008	-	-	10,008
Investments in Equity instruments	6(a), 6(b)	576	-	5	581
Total financial assets		10,584	-	5	10,589

Level 1 : Level 1 hierarchy includes financial instruments measured using quoted prices (unadjusted) in the active market for identical assets that the entity can access at the measurement date. Mutual funds that have price quoted by the respective mutual fund houses and are valued using the closing Net asset value (NAV).

Level 2: The fair value of financial instruments that are not traded in an active market (for example, over-the-counter derivatives) is determined using valuation techniques which maximise the use of observable market data and rely as little as possible on entity-specific estimates. If all significant inputs required to fair value an instrument are observable, the instrument is included in level 2.

The Company uses the following hierarchy for determining and disclosing the fair value of financial instruments:

(T · T 11 )

for the year ended March 31, 2024

Level 3: If one or more of the significant inputs is not based on otbservable market data, the instrument is included in level 3. For example, unlisted equity securities, etc.

There are no transfers between levels 1 and 2 during the year.

The company's policy is to recognise transfers into and transfers out of fair value hierarchy levels as at the end of the reporting period.

#### c) Valuation technique used to determine fair value

Specific valuation techniques used to value financial instruments include: - the use of quoted market prices or mutual fund houses quotes (NAV) for such instruments. This is included in Level 1.

#### d) Fair value of financial assets and liabilities measured at amortised cost

The carrying amounts of loans, trade receivables, cash and cash equivalents, other bank balances, other financial assets, trade payables and other financial liabilities are considered to be the same as their fair values due to their short term nature. Further, the carrying amount of investment made in corporate bonds measured at amortised cost in the financial statements are a reasonable approximation of ther fair values since the company does not anticipate that the carrying amount would be significantly different from the fair value.

#### Note 31 : Financial risk and Capital management

#### A) Financial risk management framework

The Company's activities expose it to market risk, liquidity risk and credit risk. This note explains the sources of risk which the entity is exposed to and how the entity manages the risk.

Risk	Exposure arising from	Measurement	Management
Credit risk	Cash and cash equivalents, trade receivables, loan to employees, other financial assets measured at amortised cost.	5 5 7 .	Diversification of bank deposits and investments
Liquidity risk	Trade payables, other financial liabilities and lease liabilities	Rolling cash flow forecasts	Availability of surplus cash
Market Risk	Investments in mutual funds and corporate bonds	Credit rating	Portfolio diversification and regular monitoring

#### (a) Credit risk

Credit risk is the risk of financial loss to the Company if a customer or counterparty to a financial instrument fails to meet its contractual obligations, and arises principally from the Company's receivables from customer

#### Trade receivables related credit risk

The Company's exposure to credit risk is influenced mainly by the individual characteristics of each customer. However, management also considers the factors that may influence the credit risk of its customer base, including the default risk of the industry. A default on a financial asset is when the counterparty fails to make contractual payments within 90 days of when they fall due. This definition of default is determined by considering the business environment in which Company operates and other macro-economic factors.

Credit quality of a customer is assessed based on its credit worthiness and historical dealings with the Company, market intelligence and goodwill. Outstanding customer receivables are regularly monitored by the management.

The Company has established an allowance for impairment that represents its expected credit losses in respect of trade and other receivables. The management uses a simplified approach for the purpose of computation of expected credit loss for trade receivables and 12-month expected credit loss for other receivables. An impairment analysis is performed at each reporting date on an individual basis for major parties. The calculation is based on historical data of actual losses. The Company evaluates the concentration of risk with respect to trade receivables as low.

Trade receivables are written off when there is no reasonable expectation of recovery.

## Notes forming part of the Standalone Financial Statements

for the year ended March 31, 2024

#### Provision for expected credit losses

The Company provides for expected credit loss based on the following:

Category	Description of category	Basis for recogni	tion of expected cre	edit loss provision
		Security deposits	Loans to employees	Trade receivables
High quality assets, negligible credit risk	Assets where the counter-party has strong capacity to meet the obligations and where the risk of default is negligible or nil	12-month expected credit loss	12-month expected credit loss	Lifetime expected credit losses
Quality assets, low credit risk	Assets where there is low risk of default and where the counter-party has sufficient capacity to meet the obligations and where there has been low frequency of defaults in the past			

#### Year ended March 31, 2024:

#### (a) Expected credit loss for security deposits and loan to employees:

							(₹ in Lakhs)
Particulars	Category	Description of category	Asset group	Estimated gross carrying amount at default	Expected probability of default	Expected credit losses	Carrying amount net of impairment provision
Loss allowance measured at 12 month	High quality assets, negligible credit risk	Assets where the counterparty has strong capacity to meet	Security deposits	150	0.00%	-	150
expected credit losses		the obligations and where the risk of default is negligible or nil	Loans to employees	9	0.00%	-	9

#### (b) Lifetime expected credit loss for trade receivables under simplified approach:

							(₹ in Lakhs)
Particulars/Ageing	Not Due	0-90 days past due	91-180 days past due	181-270 days past due	271-360 days past due	More than 360 days past due	Total
Gross carrying amount- trade receivables - billed	31	35	-	-	-	-	66
Gross carrying amount- trade receivable - unbilled	116	-	-	-	-	-	116
Expected loss rate	0.50%	1.02%	0.00%	0.00%	0.00%	0.00%	
Expected credit losses (Loss allowance - trade receivables)	1	0	-	-	-	-	1
Carrying amount of trade receivables (net of impairment)	146	35	-	-	-	-	181

for the year ended March 31, 2024

#### Year ended March 31, 2023:

(a) Expected credit loss for security deposits and loan to employees:

							(₹ in Lakhs)
Particulars	Category	Description of category	Asset group	Estimated gross carrying amount at default	Expected probability of default	Expected credit losses	Carrying amount net of impairment provision
Loss allowance measured at 12 month expected credit	High quality assets, negligible credit risk	Assets where the counterparty has strong capacity to meet the	Security deposits	439	0.00%		439
losses		obligations and where the risk of default is negligible or nil	Loans to employees	8	0.00%		8

(b) Lifetime expected credit loss for trade receivables under simplified approach:

							(₹ in Lakhs)
Particulars/Ageing	Not Due	0-90 days past due	91-180 days past due	181-270 days past due	271-360 days past due	More than 360 days past due	Total
Gross carrying amount- trade receivables - billed	21	-	-	14	-	-	35
Gross carrying amount- trade receivable - unbilled	55	-	-	-	-	-	55
Expected loss rate	0.11%	0%	0.00%	7.06%	0.00%	0.00%	
Expected credit losses (Loss allowance - trade receivables)	0	-	-	1	-	-	1
Carrying amount of trade receivables (net of impairment)	76	-	-	13	-	-	89

The following table summarizes the change in loss allowance measured using the life time expected credit loss model:

Particulars	₹ in Lakhs
Loss allowance on March 31, 2022	30
Changes in loss allowance	(29)
Loss allowance on March 31, 2023	1
Changes in loss allowance	-
Loss allowance on March 31, 2024	1

## Notes forming part of the Standalone Financial Statements

for the year ended March 31, 2024

#### Treasury related credit risk

Credit risk on cash and cash equivalents and other deposits with banks is limited as the Company generally invest in deposits with banks with high credit ratings assigned by external credit rating agencies, accordingly the Company considers that the related credit risk is low. Impairment on these items are measured on the 12-month expected credit loss basis.

#### (b) Liquidity risk

Liquidity risk is the risk that the Company will encounter difficulty in meeting the obligations associated with its financial liabilities that are settled by delivering cash or another financial asset. The Company's approach to managing liquidity is to ensure, as far as possible, that it will have sufficient liquidity to meet its liabilities when they are due, under both normal and stressed conditions, without incurring unacceptable losses or risking damage to the Company's reputation.

The company's treasury maintains flexibility in funding by maintaining liquidity through investments in liquid funds. Management monitors rolling forecasts of the company's liquidity position and cash and cash equivalents on the basis of expected cash flows.

Maturities of financial liabilities

The amounts disclosed in the table are the contractual undiscounted cash flows. Balances due within 12 months equal their carrying balances as the impact of discounting is not significant.

#### Contractual maturities of financial liabilities:

				(₹ in Lakhs)
	0-1 year	1 to 5 years	More than 5 years	Total
March 31, 2024				
Non-derivatives				
Trade payables	5,096	-	-	5,096
Other financial liabilities	711	-	-	711
Lease liabilities	405	68	-	473
Total non-derivative liabilities	6,212	68		6,280
March 31, 2023				
Non-derivatives				
Trade payables	426	-	-	426
Other financial liabilities	616	-	-	616
Lease liabilities	379	473	-	852
Total non-derivative liabilities	1,421	473	-	1,894

#### (c) Market risk

Market risk is the risk that the fair value of future cash flows of a financial instrument will fluctuate because of changes in market prices.

Price risk: The Company's exposure to securities price risk arises from investments held in mutual funds and classified in the balance sheet at fair value through profit or loss. To manage its price risk arising from such investments, the Company diversifies its portfolio. Quotes/NAV of these investments are available from the mutual fund houses.

Profit/losses for the year would increase/decrease as a result of gains/losses on these securities classified as at fair value through profit or loss.

for the year ended March 31, 2024

Interest rate risk: The Company does not have any exposure to any floating-interest bearing assets, or any significant long term fixed bearing interest assets, its interest income and related cash inflows are not affected by changes in market interest rates, further there is no borrowing taken by the company hence there is no exposure to interest rate risk.

Currency risk: Foreign currency risk is the risk that the fair value or future cash flows of an exposure will fluctuate beacuse of changes in foreign exchange rates. There is no outstanding forward contract and unhedged foreign currency exposure at the year end.

#### **B)** Capital management

The Company objectives when managing capital is to safeguard its ability to continue as a going concern, so that Company can continue to provide returns for shareholders and benefits for other stakeholders. The capital of the Company consist of equity capital and accumulated profits/losses. As at March 31, 2024 and March 31, 2023 the Company has no debt and the funding requirements are met through operating cash flows generated and equity.

#### Note 32 : Corporate social responsibility expenditure

As per Section 135 of the Companies Act 2013, read with guidelines issued by DPE, the company is required to spend in every financial year atleast two percent of the average net profits of the company made during the three immediately preceding financial years in accordance with its CSR policy.

#### Details of CSR expenses for the year are as under:

		(₹ in Lakhs)
Particulars	Year Ended March 31, 2024	Year Ended March 31, 2023
Gross amount required to be spent as per Section 135 of the Act	-	-
Amount spent during the year on		
- Construction/acquisition of an asset	-	-
- On purposes other than above (Refer table below)	6	4
Accrual towards unspent obligations for the year in relation to:		
- Construction/acquisition of an asset	-	-
- On purposes other than above	-	-
Accrual towards cumulative unspent obligations in relation to:		
- Construction/acquisition of an asset	-	-
- On purposes other than above		

				(₹ in Lakhs)
S.No	Vendor Name	Nature of CSR Activities	Year Ended March 31, 2024	Year Ended March 31, 2023
1	The Ma Foi Foundation	Financial Literacy Awareness Program	6	4

## Notes forming part of the Standalone Financial Statements

for the year ended March 31, 2024

to b

the company have bee proportion compared

The current liabilities of the increased at a greater princrease in current assets.

(70.32)%

133

39

1,646

7,268

218,906

286,925

does not have any borrowings hence

The company c not applicable The company c not applicable

NA

NA

NA NA

NA

NA

NA

NA NA

Current Ratio (in times) = Current assets / Current liabilities Debt-Equity Ratio (in times) = Total debt / Shareholders' equity

Explanation for change in the ratio by more than 25% as compared to the previous year

Change

Ratio

Denominator

Numerator

Ratios

March 31, 2023

March 31, 2024

March 31, 2023 (₹ in Lakhs)

March 31, 2024 (₹ in Lakhs)

March 31, 2023 (₹ in Lakhs)

March 31, 2024 (₹ in Lakhs)

the previous year

Note 33 : Ratio Analysis and its elements

I UTAL UEDL / DITALEITUTUELS EQUILY								tiot applicable
Debt Service Coverage ratio (in times) = Earnings available for debt service / Debt service	NA	NA	NA	NA	NA	NA	NA	The company does not have any borrowings hence not applicable
Return on Equity ratio (in percentage) = Net profit / Average shareholder's equity	3,619	(7,415)	754,604	712,875	0.48%	(1.04)%	146.10%	During the year ended March 31, 2024, company has earned profit as compared to losses incurred during previous financial year.
Trade Receivable Turnover Ratio (in times) = Total sale of services / Average trade receivables	761	651	135	323	Q	ო	91.31%	During the year ended March 31, 2024, average trade receivable has decreased with greater proportion as compared to decrease in revenue from operations.
Trade Payable Turnover Ratio (in times) = Total purchases / Average trade payables	7,568	1,642	2,761	672	ო	73	12.21%	Not applicable.
Net Capital Turnover Ratio (in times) = Total sale of services / Working capital	11,029	13,415	279,657	217,260	0.04	0.06	(36.13)%	During the current financial year, working capital has increased as compared to the previous year, as the company has started generating profits, leading to higher current assets such as accrued interest on fixed deposit & bonds and amounts receivable from group companies. Additionally, as of March 31, 2024, current portion of fixed deposits having original maturity more than 12 months are higher as compared to the previous financial year.
Net Profit ratio (in percentage) = Net profit / Revenue from operations	3,619	(7,415)	11,029	13,415	33%	(55)%	159.36%	During the year ended March 31, 2024, company has earned profit as compared to losses incurred during previous financial year.
Return on Capital Employed (in percentage) = Earning before interest and taxes / Capital employed	4,487	(7,325)	7,72,921	7,36,246	0.58%	%(66.0)	158.35%	During the year ended March 31, 2024, company has earned profit as compared to losses incurred during previous financial year.
Return on Investment (in percentage) = Earning on investment / Average investments	25,199	18,745	335,755	397,860	7.51%	4.71%	59.30%	During the year ended March 31, 2024, the company has has earned more interest on bank deposits and corporate bonds as compared to interest earned during previous financial year.

for the year ended March 31. 2024

#### Notes:

Net Profit = Profit/(Loss) for the year

Average Shareholder's equity = Average of opening and closing Equity share capital + Reserves and surplus + Instruments entirely equity in nature

Total Purchases = Advertising and promotion expenses + Network and internet expenses + Other expenses - Loss allowance on trade receivables, loans and other financial assets - Bad debts - Loss on sale of property, plant and equipment - Property, plant and equipment written off - Vendor advances written off - Net loss: foreign exchange differences - Interest on unwinding of security deposits

Working Capital = Current assets - Current liabilities

Earning before interest and tax = Profit/(loss) before tax + Finance Cost

Capital Employed = Total equity - intangible assets

Earning on Investment = Interest income on bank deposits + Interest income on corporate bonds + Net fair value gains on financial assets + Net gain on sale on financial assets

Average Investment = Average of opening and closing investment in Fixed deposits, corporate bonds and other financial assets (mutual funds)

#### Note 34 : Utilisation of the IPO proceeds:

The Company, in the financial year ended March 31, 2022, completed the Initial Public Offering (IPO) of 58,262,397 equity shares of face value of ₹ 2 each for cash at a price of ₹ 980 per equity share aggregating to ₹ 570,971 lakhs comprising a fresh issue of 38,265,306 equity shares aggregating to ₹ 375,000 lakhs and on offer for sale of 19,997,091 equity shares aggregating to ₹ 195,971 lakhs. Pursuant to the IPO, the equity shares of the Company got listed on National Stock Exchange (NSE) and Bombay Stock Exchange (BSE) on November 15, 2021. Out of the proceeds of offer for sale, ₹ 174,181 lakhs (net of selling shareholders share of IPO related expenses and applicable taxes) was remitted to selling shareholders.

The Company incurred ₹ 17,911 lakhs as IPO related expenses which were proportionately allocated between the selling shareholder and the Company. The Company's share of expenses was ₹ 11,749 lakhs, out of which ₹ 10,466 lakhs was adjusted against securities premium and ₹1,229 lakhs was charged to statement of profit & loss in the financial year ended March 31, 2022. The Company charged ₹ 6,162 lakhs from the selling shareholder towards their share of IPO expenses. The utilisation of the net IPO proceeds is summarised as below:

	(₹ in Lakhs)						
Objects of the offer	Original amount (as per offer document)	Revised Amount	Amount utilised upto March 31, 2024	Unutilised amount as at March 31, 2024 #			
Enhancing visibility and awareness of our brands, including but not limited to "Policybazaar" and "Paisabazaar"	150,000	150,000	117,304	32,696			
New opportunities to expand growth initiatives to increase our Consumer base including offline presence	37,500	37,500	22,555	14,945			
Funding Strategic investments and acquisitions	60,000	60,000	4,040	55,960			
Expanding our presence outside India	37,500	37,500	4,000	33,500			
General corporate purposes*	76,309	76,269	76,269	-			
Total	361,309	361,269	224,168	137,101			

\* On finalization of offer expenses, the amount proposed to be utilized for General Corporate purposes was revised to ₹76,269 lakhs as compared to original amount of ₹76,309 lakhs.

# The unutilized amount of Net IPO proceeds as at March 31, 2024 and as at March 31, 2023 were invested in fixed deposits and other bank accounts maintained with scheduled commercial banks.

## Notes forming part of the Standalone Financial Statements

for the year ended March 31, 2024

#### Note 35: Additional regulatory information required by Schedule III

#### (i) Details of Benami Property held

No proceedings have been initiated on or are pending against the Company for holding benami property under the Benami Transactions (Prohibition) Act, 1988 (45 of 1988) and Rules made thereunder. However, company has received summon under section of Prohibition of Benami Property Transactions Act, 1988 requisiting certain information about the customers of the company. The company has duly furnished all the documents and information on February 09, 2024. No further communication received from the department since its last submission.

#### (ii) Borrowing secured against current assets

The Company has no borrowings from any banks or financial institutions during the current or previous financial vear.

#### (iii) Wilful defaulter

The Company has not been declared wilful defaulter by any bank or financial institution or government or any government authority.

#### (iv) Relationship with struck off companies

The Company has no balances outstanding/ transactions with companies struck off under section 248 of the Companies Act, 2013 or section 560 of the Companies Act, 1956 as at and for the year ended March 31, 2024 (March 31, 2023 - Nil).

#### (v) Compliance with number of layers of companies

The Company has complied with the number of layers prescribed under the Companies Act, 2013.

#### (vi) Compliance with approved scheme(s) of arrangements

The Company has in its board meeting held on April 26, 2022 approved merger of Makesense Technologies Limited with the Company pursuant to section 230 to 232 of the Companies Act, 2013 read with the Companies (Compromises, arrangements and amalgamations) rules, 2016. The Merger application was filed with National Stock Exchange of India Limited and Bombay Stock Exchange Limited on May 18, 2022 . The National Stock Exchange of India Limited and Bombay Stock Exchange Limited issued no observation letters to the Company on January 06, 2023.

The Joint Application before the Hon'ble National Company Law Tribunal (Hon'ble Tribunal), Chandigarh Bench, under the provisions of Sections 230 to 232 of the Act was filed on May 03, 2023. As per order dated July 05, 2023 passed by Hon'ble Tribunal, meetings of Equity Shareholders and Unsecured Creditors of the Company were held on Saturday, September 02, 2023 to approve the Scheme of Amalgamation of Makesense Technologies Limited with the Company and other connected matters.

The second motion joint application was filed before Hon'ble Tribunal on September 14, 2023. The Approval of Hon'ble Tribunal is awaited.

#### (vii) Undisclosed income

There is no income surrendered or disclosed as income during the current or previous year in the tax assessments under the Income Tax Act, 1961, that has not been recorded in the books of account.

#### (viii) Details of crypto currency or virtual currency

The Company has not traded or invested in crypto currency or virtual currency during the current or previous year.

#### (ix) Valuation of property plant and equipment, intangible asset and investment property

The Company has not revalued its property, plant and equipment (including right-of-use assets) or intangible assets or both during the current or previous year.

- lease agreements are duly executed in favour of the lessee).
- repayable on demand or without specifying any terms of repayment.

(x) The Company do not hold any immovable property (other than properties where the Company is the lessee and the

(xi) The Company has not granted any loans or advances in the nature of loans to promoters, directors, KMPs and the related parties (as defined under Companies Act 2013), either severally or jointly with any other person which are

for the year ended March 31, 2024

- (xii) The Company has not advanced or loaned or invested funds to any other person(s) or entity(ies), including foreign entities (Intermediaries) with the understanding that the Intermediary shall:
  - (i) directly or indirectly lend or invest in other persons or entities identified in any manner whatsoever by or on behalf of the group (Ultimate Beneficiaries) or
  - (ii) provide any guarantee, security or the like to or on behalf of the ultimate beneficiaries
- (xiii) The Company has not received any fund from any person(s) or entity(ies), including foreign entities (Funding Party) with the understanding (whether recorded in writing or otherwise) that the Company shall:
  - (i) directly or indirectly lend or invest in other persons or entities identified in any manner whatsoever by or on behalf of the Funding Party (Ultimate Beneficiaries) or
  - (ii) provide any guarantee, security or the like on behalf of the ultimate beneficiaries

#### Note 36 : Transfer pricing

The Company has established a comprehensive system of maintenance of information and documents as required by the transfer pricing legislation under sections 92-92F of the Income Tax Act, 1961. For this purpose, the Company has appointed an independent consultant for conducting a Transfer Pricing study (the 'study') for the Assessment Year 2024-25. In the unlikely event that any adjustment is required consequent to completion of the study for the year ended March 31, 2024, the same would be made in the subsequent year. However, management is of the opinion that its international transactions are at arm's length so that the aforesaid legislation will not have any impact on the financial statements, particularly on the amount of tax expense and that of provision for taxation.

#### Note 37 : Segment information

An operating segment is the one whose operating results are regularly reviewed by the entity's chief operating decision maker to make decisions about resources to be allocated to the segment and assess its performance. The Company has identified its Chief Executive Officer and Chief Financial Officer as its Chief operating decision maker (CODM). The Company's business activities fall within a single business segment as the Company is engaged in the business of rendering online marketing and information technology consulting & support services largely for the financial services industry, including insurance. Based on nature of services rendered, the risk and returns, internal organization and management structure and the internal performance reporting systems, the management considers that the Company is organized basis a single segment of rendering a bundle of services to the financial services industry, including insurance. The chief operating decision maker reviews the performance of business on an overall basis. As the Company has a single reportable segment, the segment wise disclosure requirements of Ind AS 108 on Operating segment is not applicable. Further, the Company earns entire revenue within India only.

The revenues of ₹773 lakhs are derived from two individual external customers (March 31, 2023 - ₹911 lakhs derived from two individual external customers).

#### Note 38 :

- a) Deputy Director of Income Tax (DDIT) Delhi has visited the premises of Company on December 13 and 14, 2023 and enquired about certain vendors of Paisabazaar Marketing and Consulting Private Limited (wholly owned subsidiary of Company). In relation to this DDIT has also issued summon to Company on January 19, 2024 asking for certain information. The company has duly furnished all the required documents and information and shall continue to provide any further details/information that might be required by the department in future. The business operations of the company continue as usual and have not been impacted due to the survey proceedings.
- b) The Company has received certain summons/enquiries from the taxation authorities seeking various information/ details. The company has duly furnished all the documents and information.

## Notes forming part of the Standalone Financial Statements

for the year ended March 31, 2024

#### Note 39 : Events occurring after the reporting period

- shares at a price of ₹ 10 per share on April 09, 2024.
- on May 07, 2024.

#### For Walker Chandiok & Co LLP

Chartered Accountants Firm Registration Number : 001076N/N500013

Ankit Mehra Partner Membership No. 507429 Place: Gurugram Date: May 07, 2024

a) The Company, subsequent to the year ended March 31, 2024, incorporated a wholly-owned subsidiary named "PB Pay Private Limited" vide Certificate of Incorporation issued by Registrar of Companies, Central Registration Centre, Ministry of Corporate Affairs dated April 09, 2024, having Corporate Identity Number U66190HR2024PTC120573.

b) The Company, subsequent to the year ended March 31, 2024, has invested funds amounting to ₹ 2700 Lakhs in equity shares of PB Pay Private Limited (a "wholly owned subsidiary Company"). The Company has subscribed 2,70,00,000

c) These financial statements were approved and adopted by Board of Directors of the Company in their meeting held

For and on behalf of the Board of Directors Yashish Dahiya Chairman and Chief Executive Officer DIN: 00706336 Place: Gurugram Date: May 07, 2024

Mandeep Mehta **Chief Financial Officer** 

Place: Gurugram Date: May 07, 2024

**Alok Bansal** Vice Chairman and Whole Time Director DIN: 01653526 Place: Gurugram Date: May 07, 2024

Bhasker Joshi **Company Secretary** M. No. F8032 Place: Gurugram Date: May 07, 2024

AOC-1 Pursuant to first proviso to sub-section (3) of section 129 read with rule 5 of Companies (Accounts) Rules, 2014) Statement containing salient features of the financial statement of subsidiaries PART A- Subsidiaries (Amount in lakhs)

Zphin Computer Systems and Software Designing-Sole Proprietorship LLC	FY 2023-24	AED (Average Rate) = ₹ 22.6736 AED (Closing Rate) = ₹ 22.6947	134	25	176	17	0	44	29	0	29	0	100.00%
PB Fintech FZ- LLC	FY 2023-24	AED (Average Rate) = ₹ 22.6736 AED (Closing Rate) = ₹ 22.6947	13,271	-7,546	8,286	2,561	2,589	8,680	-2,993	0	-2,993	0	100.00%
MLC Finotech Private Limited	FY 2023- 24	INR	200	-319	44	162	0	414	-300	0	-300	0	70.10%
Myloancare Ventures Private Limited	FY 2023-24	INR	23	2,492	2,651	137	1,011	499	-1,058	0	-1,058	0	70.10%
Visit Internet Services Private Limited	FY 2023- 24	INR	53	-36	19	1	0	0	6-	0	6-	0	100%
PB Financial Account Aggregators Private Limited	FY 2023-24	INR	500	1	521	20	0	0	ő	0	œ,	0	100%
PB Marketing and Consulting Private Limited	FY 2023-24	INR	574	-18	563	9	0	20	-10	0	-10	0	100%
Accurex PB Marketing Marketing and and Consulting Consulting Private Limited Private Limited	FY 2023-24	INR	245	-236	15	Q	0	0	-2	0	2-	0	100%
Icall Support Services Private Limited	FY 2023- 24	INR	182	1,317	2,849	1,349	451	2,944	364	131	234	0	100%
Docprime Technologies Private Limited	FY 2023-24	INR	868	5,406	6,317	13	5,348	0	32	0	32	0	100%
Paisabazaar Marketing and Consulting Private Limited	FY 2023-24	INR	4,482	52,917	78,732	21,333	22,244	58,545	-8,973	0	-8,973	0	100%
Policybazaar Paisabazaar Insurance Marketing and Brokers Consulting Private Limited Private Limited	FY 2023-24	INR	9,961	1,61,173	2,35,196	64,062	54,863	2,75,026	16,157	333	15,824	0	100%
S. No	Reporting period for the subsidiary concerned, if different from the holding company's reporting period	Reporting currency and Exchange rate as on the last date of the relevant financial year in the case of foreign subsidiaries.	Share capital	. Reserves & surplus	Total assets	Total Liabilities	Investments	Turnover	Profit/(Loss) before taxation	10 Provision for taxation	11 Profit/(Loss) after taxation	12 Proposed Dividend	3 % of shareholding
N.S.	-	7	с	4	2	9	7	8	6	10	Η	12	13

### PART B- ASSOCIATES

S. No	Name of Associates/Joint Ventures			
1	Latest audited Balance Sheet Date			
2	Shares of Associate/Joint Ventures held by the company on the year end			
	No.			
	Amount of Investment in Associates/Joint Venture(₹ in Lakhs)			
3	Description of how there is significant influence	M		
4	Reason why the associate/joint venture is not consolidated			
5	Networth attributable to Shareholding as per latest audited Balance Sheet			
6	Profit / (Loss) for the year			
	i. Considered in Consolidation (₹ in Lakhs)			
	ii. Not Considered in Consolidation (₹ in Lakhs)			

### For and on behalf of the Board of Directors **PB** Fintech Limited

Sd/-

## Yashish Dahiya

Chairman and Chief Executive Officer DIN: 00706336

#### Sd/-

Mandeep Mehta

**Chief Financial Officer** 

Date: May 07, 2024 Place: Gurugram

### FINANCIAL STATEMENTS

Health Private Limited	YKNP Marketing Management LLC
31-03-2024	31-03-2024
31.62%	26.72%
415293	109
3,107	1,635
More than 20% holding in the share Capital	More than 20% holding in the share Capital
NA	NA
445	383
6	-211
15	-579

Sd/-

Alok Bansal

Executive Vice Chairman and Whole Time Director DIN:01653526

Sd/-

Bhasker Joshi

**Company Secretary** M. No: F 8032

## **PB Fintech Limited**



ANNUAL REPORT 2023-24

> PB Fintech Limited Registered Office Plot 119, Sector 44, Gurugram-122001, Haryana, India



